Mounting Option
In-Line Card Guides

Contact Detail

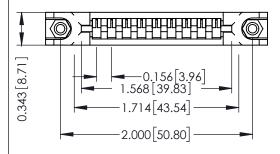
PC Tail .023x.013(0.58x0.33) - Tail LG=.213(5.41) .156 [3.96] Contact Spacing x .200 [5.08] Row Spacing THIS IS A C.A.D. GENERATED DRAWING DO NOT MAKE MANUAL REVISIONS TO MAS ER.

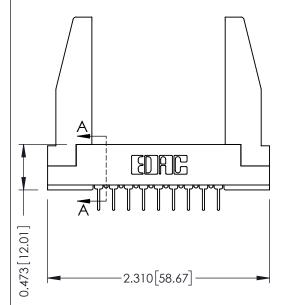
ISSUE NUMBER

ORIGINAL

307 ENG MASTER
DATE: AUG. 11/09

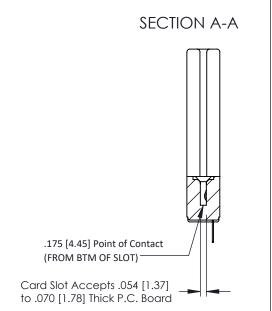
SHEET 1 OF 3





See Accompanying Pages for:

- Contact Bend Details
- Mounting Options



J.LEE

307 Assembly

NTS

| 307 / 357 Card Edge Connector Part Number: 357-009-531-178 | | | ACAD I |
|---|----------------------------|---|--------|
| | | | DRAWN |
| | | | CHECK |
| | EDAC INC | THESE DRAWINGS AND SPECIFICATIONS ARE THE PROPERTY OF EDAC INC.,AND - SHALL NOT BE REPRODUCED,OR COPIED OR USED AS THE BASIS FOR THE | SCALE: |
| | TORONTO, ONTARIO CANADA | | DRAWIN |
| YOUR CONNECTION TO | QUALITY & SERVICE | MANUFACTURE OR SALE OF APPARATUS WITHOUT WRITTEN PERMISSION. | |



