
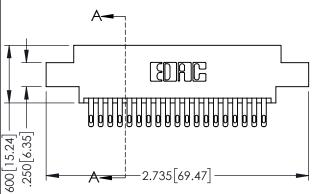
Contact Dimensions: 500-Wire Hole .050x.025(1.27x0.64) - Tail LG=.260(6.60) .100 (2.54) Contact Spacing x .200 (5.08) Row Spacing



.330[8.38] CARD SLOT 160[4.06] POINT OF CONTACT





345/395 SERIES CARD EDGE CONNECTOR PART NUMBER: 345-038-500-807

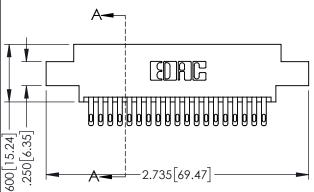
YOUR CONNECTION TO QUALITY & SERVICE

HESE DRAWINGS AND SPECIFICATIONS
RE THE PROPERTY OF EDAC INC.,AND
HALL NOT BE REPRODUCED,OR COPIED
R USED AS THE BASIS FOR THE
ANUFACTURE OR SALE OF APPARATUS
ITHOUT WRITTEN PERMISSION.

	DRAWN: R.STA.MONICA	DATE:MAY.16/2017	
	CHECKED:	DATE:	
IS ND PIED	SCALE: 1:1	SHEET 1	OF 2
	DRAWING NUMBER		ISSUE
US	345-ENG-MASTER		1

ACAD REFERENCE NO. 345-ENG-MASTER

SECTION A-A



INSULATOR MATERIAL: THERMOPLASTIC PBT BLACK, UL 94V-0 CONTACT MATERIAL; COPPER TIN ALLOY

CONTACT PLATING: GOLD ON THE MATING AREA, TIN PLATING ON THE CONTACT TAILS, NICKEL UNDERPLATE









Contact Code 558

Contact Code 559

Contact Code 560

INSULATOR MATERIAL: THERMOPLASTIC POLYESTER, UL 94V-0

DAP MATERIAL AVAILABLE UPON REQUEST

CONTACT MATERIAL; COPPER ALLOY CONTACT PLATING: GOLD ON THE MATING AREA, TIN PLATING ON THE CONTACT TAILS, NICKEL UNDERPLATE

345/395 SERIES CARD EDGE CONNECTOR CONTACT CODE 555,556,558,559,560 DIMENSIONS

YOUR CONNECTION TO QUALITY & SERVICE

ACAD REFERENCE NO. 345-ENG-MASTER DATE:MAY.16/2017 DRAWN: R.STA.MONICA 1:1 SHEET 2 OF 2

345-ENG-MASTER