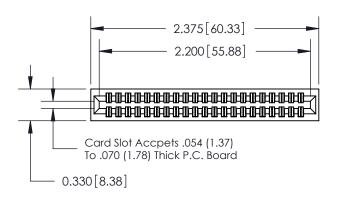
Mounting Option

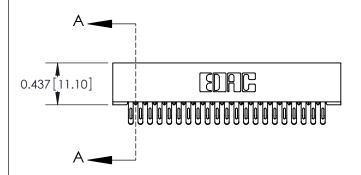
01-No Mounting Lugs

Contact Detail

555-Extender Board Bend (Code 500 Contacts)

.100 [2.54] Contact Spacing x .140 [3.56] Row Spacing



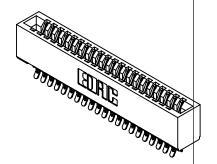


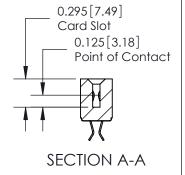
THIS IS A C.A.D. GENERATED DRAWING



ISSUE NUMBER

ORIGINAL





- See Accompanying Pages for:
 Contact Bend Details
- Mounting Options
- Features and Specifications

341/391 Series Card Edge Connector Part Number: 391-042-555-201



EDAC INC TORONTO, ONTARIO CANADA

CANADA OR USED AS THE BASIS FOR MANUFACTURE OF SALE OF MITHOUT WRITTEN PERMISSION OF CONNECTION TO QUALITY & SERVICE WITHOUT WRITTEN PERMISSION OF CONNECTION TO QUALITY & SERVICE WITHOUT WRITTEN PERMISSION OF CONNECTION OF CON

	ACAD REFERENCE NO	341 ENG MASTER			
	DRAWN: J.LEE	DATE: SEPT. 03/09			
	CHECKED:	DATE:			
	SCALE: NTS	SHEET 1 OF 3			
)	DRAWING NUMBER	ISSUE			

341 Assembly

DRIGINAL

1

Bend Detail







Mounting Options



341/391 Series Card Edge C	ACAD REFERENCE NO. 341 ENG MASTER				
Bend Detail and Mounting	DRAWN: J.LEE	DATE: SEPT. 03/09			
bend betail and Moorning Ophons		CHECKED:	DATE:		
EDAC INC	TORONTO, ONTARIO CANADA CANADA ARE THE PROPERTY OF EDAC INC.,AND SHALL NOT BE REPRODUCED,OR COPIED OR USED AS THE BASIS FOR THE MANUFACTURE OR SALE OF APPARATUS	SCALE: NTS	SHEET 2	2 OF 3	
		DRAWING NUMBER		ISSUE	
		341 Assembly		1	

ISSUE NUME

ORIGINA

Features

- UL Recognized
- .100 (2.54) Contact Spacing x .140 (3.56) Row Spacing
- Accepts .062 (1.57) Nominal Thickness P.C. Board
- Low Profile Insulator Body .437 (12.01)
- Contact Termination Options include P.C. Tail, Wire Hole, and Extender Board Bends
- Single or Dual Row Configurations
- Variety of Mounting Options
- Accepts Between Contact and In-Contact Polarizing Keys

Specifications

- Insulator Material: Thermoplastic Polyester, UL 94V-0
- Contact Material: Copper, Nickel, Tin Alloy CA-725
- Contact Plating: Gold on the Mating Area, Tin on the Contact Tails, Nickel Underplate
- Current Rating: 3 Amperes Continuous
- Contact Resistance: 10 Milliohms Maximum
- Dielectric Withstanding Voltage: 1200 V AC rms at Sea Level Between Adjacent Contacts
- Insulation Resistance: 5000 Megohms Minimum
- Operating Temperature: -65 to +105 Degrees C
- Insertion Force: 16 oz (4.45 N) Maximum per Contact Pair when Tested with a .070 (1.78) Thick Gauge
- Withdrawal Force: 1 oz (0.28 N) Minimum per Contact Pair when Tested with a .054 (1.37) Thick Gauge

341/391 Series Card Edae C	341/391 Series Card Edge Connector		ACAD REFERENCE NO. 341 ENG MASTER			
Features and Specifications		DRAWN:	J.LEE	DATE: SEF	PT. 03/09	
		CHECKED:		DATE:		
EDAC INC	THESE DRAWINGS AND SPECIFICATIONS	SCALE:	NTS	SHEET :	3 OF 3	
TORONTO, ONTARIO	ARE THE PROPERTY OF EDAC INC.,AND SHALL NOT BE REPRODUCED,OR COPIED OR USED AS THE BASIS FOR THE MANUFACTURE OR SALE OF APPARATUS WITHOUT WRITTEN PERMISSION.	DRAWING	NUMBER		ISSUE	
YOUR CONNECTION TO QUALITY & SERVICE		3	41 Assembly		1	