3VA5220-6ED36-1AA0

## **Data sheet**



circuit breaker 3VA5 UL frame 250 breaking capacity class H 65kA @ 480 V 3-pole, line protection TM210, FTFM, In=200A overload protection Ir=200A fixed short-circuit protection Ii=10 x In UL489 SB (naval), 50 deg. cel. cable connection on both sides

Model				
product brand name	SENTRON			
product designation	Molded-case circuit breaker			
product designation / according to UL file	HFAM			
Product version	System protection			
design of the load switch / according to UL 489 / Heating, Air Conditioning, and Refrigeration circuit breaker (HACR Type)	Yes			
design of the load switch / according to UL 489 / High- Intensity-Discharge circuit breaker (HID Type)	No			
design of the load switch / according to UL 489 / Switching Duty circuit breaker (SWD Type)	No			
design of the overcurrent release	TM210			
protection function of the overcurrent release	Ц			
number of poles	3			
General technical data				
operating voltage / at AC / rated value	690 V			
power loss [W] / maximum	43 W			
Active power loss / for rated value of the current / at AC / in hot operating state / per pole	14.17 W			
mechanical service life (switching cycles) / typical	20 000			
Electrical endurance (switching cycles) / at AC-1 / at 380/415 V 50/60 Hz	8 000			
Electrical endurance (switching cycles) / at AC-1 / at 690 V 50/60 Hz	4 000			
electrical endurance (switching cycles) / at 480 V	8 000			
electrical endurance (switching cycles) / at 600 V	4 000			
Neutral conductors / upgradeable/retrofittable	No			
ground-fault monitoring version	without			
product function				
<ul> <li>communication function</li> </ul>	No			
other measurement function	No			
Net Weight	2.2 kg			
Current				
marking / according to UL 489 / 100%-rated breaker	No			
operational current				
• at 40 °C	200 A			
● at 45 °C	194 A			
● at 50 °C	189 A			
● at 55 °C	183 A			
• at 60 °C	178 A			

● at 65 °C	172 A	<u> </u>				
• at 70 °C	167 A					
Switching capacity according to IEC 60947						
switching capacity class of the circuit breaker	Н					
design of short-circuit protection	For switching power values in DC networks, see the 3VA molded case circuit breaker device manual; link to be found under Service & Support in the last chapter					
Switching capacity according to UL 489						
breaking capacity current						
• at 240 V	100 kA					
● at 480 V	65 kA					
● at 600 V	25 kA					
Adjustable parameters						
Adjustable response value current / lg min.	200 A					
Adjustable response value current / lg min.	200 A					
Ground fault protection / tripping switchable / I2t=ON/OFF	No					
Mechanical Design						
height [in]	7.28 in					
Height	185 mm					
width [in]	4.13 in					
Width	105 mm					
depth [in]	3.27 in					
depth	83 mm					
Connections						
arrangement of electrical connectors / for main current circuit	Front connection					
type of electrical connection / for main current circuit	circular conductor terminal on both sides					
Type of connectable conductor cross-section, round conductor terminal, stranded	1 x (6 AWG - 350 kcmil)					
Auxiliary circuit						
product component						
<ul> <li>undervoltage release</li> </ul>	No					
<ul> <li>voltage trigger</li> </ul>	No					
trip indicator	No					
number of CO contacts / for auxiliary contacts	0					
Accessories	Accessories					
product extension / optional / motor drive	Yes					
Environmental conditions						
protection class IP / on the front	IP40					
ambient temperature						
<ul><li>during operation / minimum</li></ul>	-25 °C					
<ul><li>during operation / maximum</li></ul>	70 °C					
<ul> <li>during storage / minimum</li> </ul>	-40 °C					
during storage / maximum	80 °C					
Certificates						
certificate of suitability / as approval for NAVAL (no combat vessels) / supplement SB	Yes					
General Product Approval		EMC	Declaration of Conformity			



Confirmation









Marine / Shipping

other

## **Miscellaneous**



Information- and Downloadcenter (Catalogs, Brochures,...)

http://www.siemens.com/lowvoltage/catalogs

Industry Mall (Online ordering system)

https://mall.industry.siemens.com/mall/en/en/Catalog/product?mlfb=3VA5220-6ED36-1AA0

 $Service \& Support \ (Manuals, \ Certificates, \ Characteristics, \ FAQs, ...)$ 

https://support.industry.siemens.com/cs/ww/en/ps/3VA5220-6ED36-1AA0

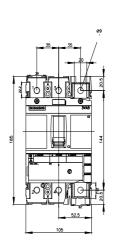
Image database (product images, 2D dimension drawings, 3D models, device circuit diagrams, ...) <a href="http://www.automation.siemens.com/bilddb/cax\_en.aspx?mlfb=3VA5220-6ED36-1AA0">http://www.automation.siemens.com/bilddb/cax\_en.aspx?mlfb=3VA5220-6ED36-1AA0</a>

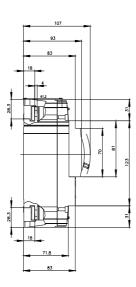
**CAx-Online-Generator** 

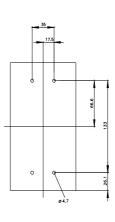
http://www.siemens.com/cax

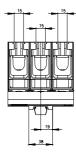
**Tender specifications** 

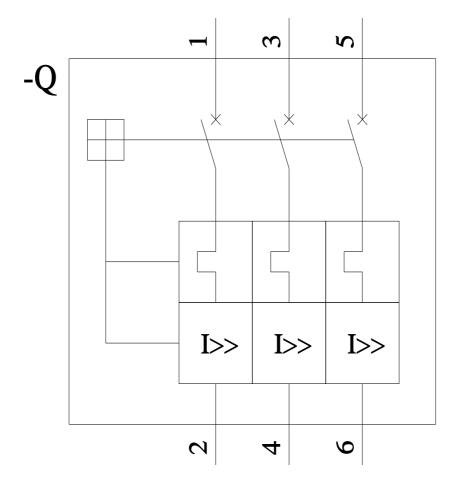
http://www.siemens.com/specifications

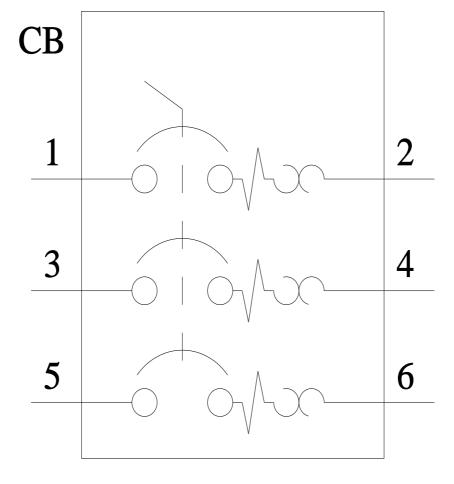












last modified: 7/15/2022 🖸