67.00 61.00 52.20 15.40 10.75

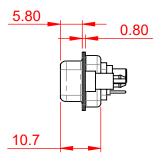
*10*°

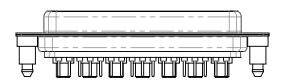
| TOLERANCE<br>UNLESS OTHERWISE<br>SPECIFIED |       |  |
|--|-------|--|
| .X   | ±0.25 |  |
| .XX  | ±0.13 |  |
| .XXX                                       | ±0.05 |  |

THIS IS A C.A.D. GENERATED DRAWING DO NOT MAKE MANUAL REVISIONS TO MASTER.



ISSUE NUMBER ORIGINAL





## **NOTES:**

MATERIAL:

HOUSING: THERMOPLASTIC POLYESTER, UL94V-0

SHELL: STEEL, Sn or Ni PLATED

CONTACT: COPPER ALLOY SEE ORDERING GUIDE FOR PLATING

OPERATING TEMPERATURE: -55°C ~ 125°C

SIGNAL CONTACT CURRENT RATING: 5A PER CONTACT

SIGNAL CONTACT RESISTANCE: 10mΩ MAX. INSULATOR RESISTANCE:  $5000M\Omega$  min.

**DIELECTRIC** 

WITHSTANDING VOLTAGE: 1000V AC rms

**COMBINATION D-SUB** 

## THIS SERIES FULLY CONFORMS TO THE EUROPEAN UNION DIRECTIVES 2011/65/EU FOR RoHS COMPLIANCY.



EDAC INC TORONTO, ONTARIO CANADA

THESE DRAWINGS AND SPECIFICATIONS ARE THE PROPERTY OF EDAC INC..AND SHALL NOT BE REPRODUCED, OR COPIED OR USED AS THE BASIS FOR THE MANUFACTURE OR SALE OF APPARATUS WITHOUT WRITTEN PERMISSION.

| SW REFERENCE NO.: 628 C  | OMBO ASSEMBLY      |
|--------------------------|--------------------|
| DRAWN: C.B               | DATE: JAN. 01/2019 |
| CHECKED:                 | DATE:              |
| SCALE: (IN C.A.D. 1:1)   | SHEET 1 OF 4       |
| DRAWING NUMBER: 628-24W7 | 7224-4TD ISSUE     |

628-24W7224-4TD

PART NUMBER:

TOLERANCE UNLESS OTHERWISE SPECIFIED

.X ±0.25 .XX ±0.13 .XXX ±0.05

THIS IS A C.A.D. GENERATED DRAWING DO NOT MAKE MANUAL REVISIONS TO MASTER.



ISSUE NUMBER (1) **ORIGINAL** 















3W3

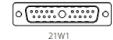
3WK3

000...0



9W4



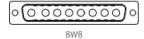


17W2






17W5



000000 5W5

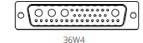





0000000


21W4











47W1

**COMBINATION D-SUB** 



EDAC INC TORONTO, ONTARIO CANADA

THESE DRAWINGS AND SPECIFICATIONS ARE THE PROPERTY OF EDAC INC..AND SHALL NOT BE REPRODUCED,OR COPIED OR USED AS THE BASIS FOR THE MANUFACTURE OR SALE OF APPARATUS WITHOUT WRITTEN PERMISSION.

|   | SW REFERENCE NO.:  | 628 C  | OMBO AS  | SSEMI | BLY   |      |    |
|---|--------------------|--------|----------|-------|-------|------|----|
|   | DRAWN: C.B         |        | DATE:    | JAN.  | 01/20 | 19   |    |
|   | CHECKED:           |        | DATE:    |       |       |      |    |
|   | SCALE: N.T.S       |        | SHEET    | 2     | OF    | 6    |    |
| ' | DRAWING NUMBER: 62 | 8-24W7 | 7224-4TI | )     |       | ISSU | ΙE |

628-24W7224-4TD

PART NUMBER:

COMPLIANT

TOLERANCE
UNLESS OTHERWISE
SPECIFIED

.X ±0.25
.XX ±0.13

.XXX ±0.05

THIS IS A C.A.D. GENERATED DRAWING DO NOT MAKE MANUAL REVISIONS TO MASTER.



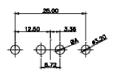
ISSUE NUMBER
ORIGINAL

2W2 / 2WK2

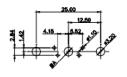
3W3 / 3WK3

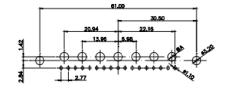
5W1 Male/Female

24W7 Male/Female







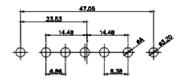


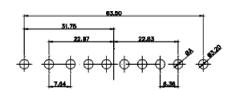
5W5 Male

8W8 Male

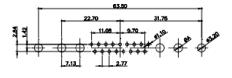
7W2 Male/Female

21W4 Male/Female







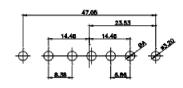


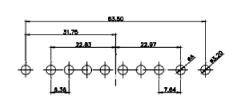
5W5 Female

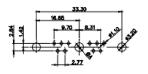
8W8 Female

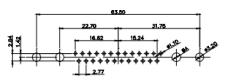
11W1 Male/Female

27W2 Male/Female









17W2 Male/Female

21W1 Male/Female



10A / 2.2

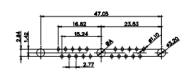
20A / 3.3

30A / 3.7

40A / 4.2



WITHOUT WRITTEN PERMISSION.



## **COMBINATION D-SUB**

EDAC INC
TORONTO, ONTARIO
CANADA
YOUR CONNECTION TO QUALITY & SERVICE

EDAC INC
TORONTO, ONTARIO
CANADA

THESE DRAWINGS AND SPECIFICATIONS
ARE THE PROPERTY OF EDAC INC.,AND
SHALL NOT BE REPRODUCED,OR COPIED
OR USED AS THE BASIS FOR THE
MANUFACTURE OR SALE OF APPARATUS

| SW REFERENCE NO.: 628 C         | OMBO ASSEMBLY      |
|---------------------------------|--------------------|
| DRAWN: C.B                      | DATE: JAN. 01/2019 |
| CHECKED:                        | DATE:              |
| SCALE: N.T.S                    | SHEET 3 OF 4       |
| DRAWING NUMBER: 628-24W7224-4TD |                    |

628-24W7224-4TD

PART NUMBER:

R#HS COMPLIANT

THIS SERIES FULLY CONFORMS TO THE EUROPEAN UNION DIRECTIVES 2011/65/EU FOR RoHS COMPLIANCY.



THIS IS A C.A.D. GENERATED DRAWING DO NOT MAKE MANUAL REVISIONS TO MASTER.



ISSUE NUMBER ORIGINAL

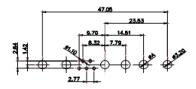
9W4 Male







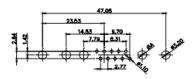
9W4 Female



25W3 Female



13W3 Male



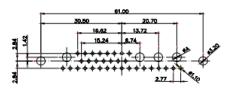
36W4 Male



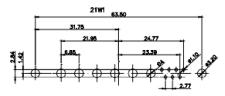
13W3 Female



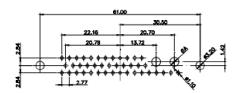
36W4 Female



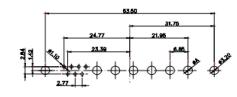
13W6 Male



43W2 Male



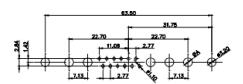
13W6 Female



43W2 Female



17W5 Male



47W1 Male



17W5 Female



47W1 Female



## **COMBINATION D-SUB**



EDAC INC TORONTO, ONTARIO CANADA

THESE DRAWINGS AND SPECIFICATIONS ARE THE PROPERTY OF EDAC INC.,AND SHALL NOT BE REPRODUCED,OR COPIED OR USED AS THE BASIS FOR THE MANUFACTURE OR SALE OF APPARATUS WITHOUT WRITTEN PERMISSION.

| SW REFERENCE NO.: | 628 COMBO ASSEMBLY |  |
|-------------------|--------------------|--|
| DRAWN: C.B        | DATE: JAN. 01/2019 |  |
| CHECKED:          | DATE:              |  |
| SCALE: N.T.S      | SHEET 4 OF 4       |  |
|                   |                    |  |

628-24W7224-4TD DRAWING NUMBER: ISSUE PART NUMBER: 628-24W7224-4TD

THIS SERIES FULLY CONFORMS TO THE EUROPEAN UNION DIRECTIVES 2011/65/EU FOR RoHS COMPLIANCY.