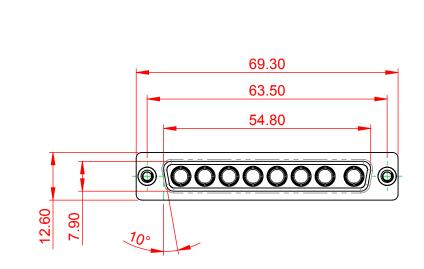
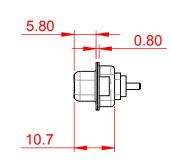
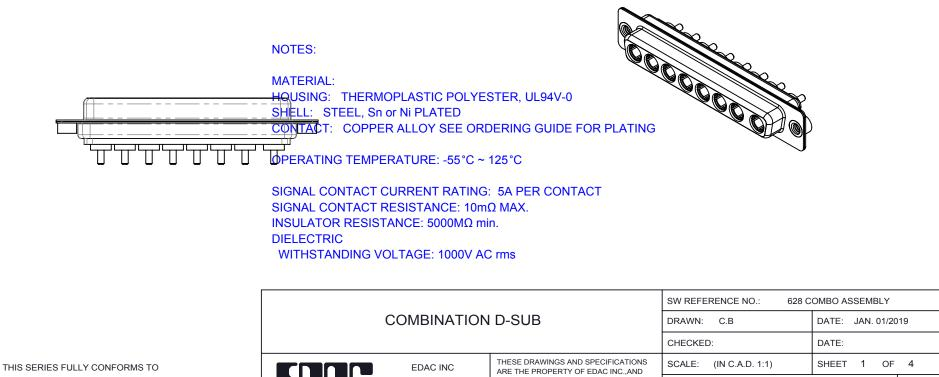


THIS IS A C.A.D. GENERATED DRAWING DO NOT MAKE MANUAL REVISIONS TO MASTER.









COMPLIANT THIS THE 2011/

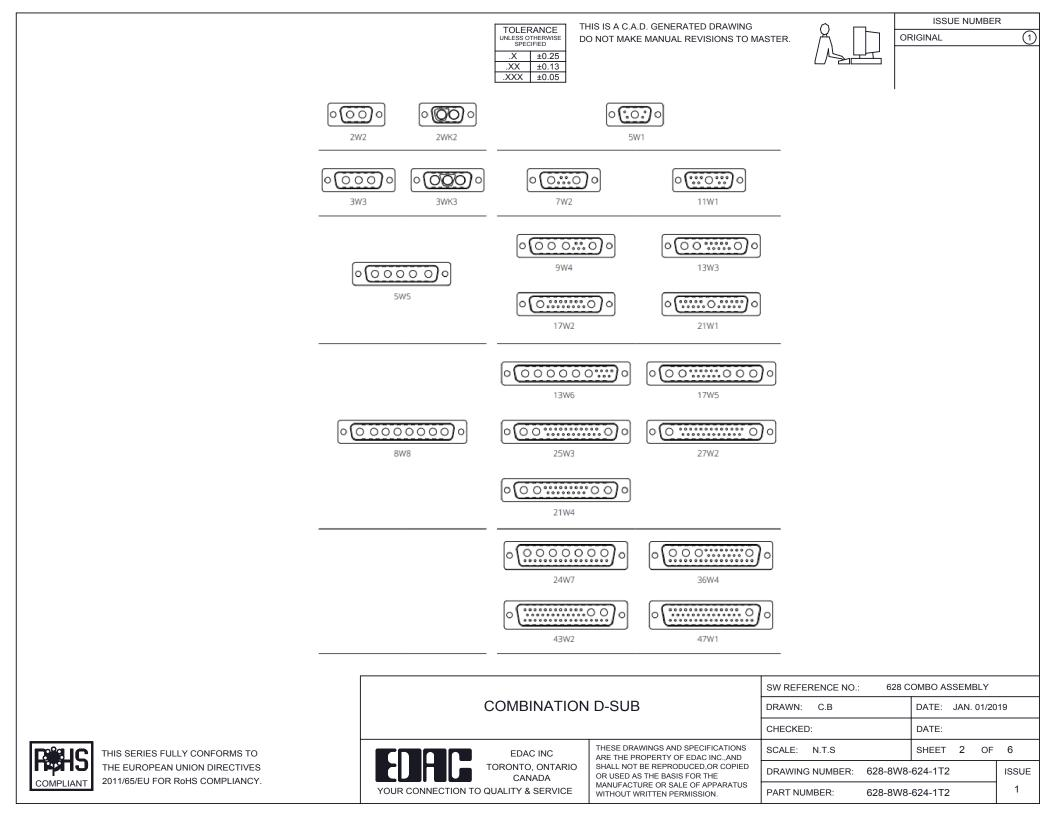
THIS SERIES FULLY CONFORMS TO THE EUROPEAN UNION DIRECTIVES 2011/65/EU FOR RoHS COMPLIANCY.

	EDAC INC	THESE I
	TORONTO, ONTARIO	SHALL N
	CANADA	OR USE
TION T	O QUALITY & SERVICE	MANUFA WITHOU

YOUR CONNEC

ESE DRAWINGS AND SPECIFICATIONS E THE PROPERTY OF EDAC INC., AND ALL NOT BE REPRODUCED, OR COPIED USED AS THE BASIS FOR THE NUFACTURE OR SALE OF APPARATUS THOUT WRITTEN PERMISSION.

CHECKED:		DATE:			
SCALE: (IN C.A.D. 1	:1)	SHEET	1	OF	4
DRAWING NUMBER:	628-8W8-	624-1T2			ISSUE
PART NUMBER:	628-8W8-	624-1T2			1



THIS IS A C.A.D. GENERATED DRAWING TOLERANCE UNLESS OTHERWISE SPECIFIED DO NOT MAKE MANUAL REVISIONS TO MASTER. .X ±0.25 .XX ±0.13 .XXX ±0.05





5W5 Male

5W5 Female

3W3 / 3WK3

8W8 Male

5W1 Male/Female

7W2 Male/Female





(1)

21W4 Male/Female



emale



emale

				HZ .	
		11W1	Male/Female	2	7W2 Male/Fer
	emale 53.50 72.03 72.			47 17	<u>+</u>
CURRENT RATING / ØA		17W2	2 Male/Female	2	1W1 Male/Fer
10A / 2.2 20A / 3.3 30A / 3.7 40A / 4.2		244	47.05 23.63 3.51 47.05 13.85 47.05 47.		
	COMBINA			SW REFERE	NCE NO.: 6
			D-00D	CHECKED:	<i></i>
ERIES FULLY CONFORMS TO	EDAC INC	;	THESE DRAWINGS AND SPECIFICATIONS	SCALE: N.	T.S



THIS SERIES FULLY CONFORMS TO THE EUROPEAN UNION DIRECTIVES 2011/65/EU FOR RoHS COMPLIANCY.

COMBINATION D-SUB		SW REFERENCE NO.: 628 COMBO ASSEMBLY				
		DRAWN: C.B	DATE: JAN. 01/2019			
		CHECKED:	DATE:			
	EDAC INC	THESE DRAWINGS AND SPECIFICATIONS ARE THE PROPERTY OF EDAC INC.,AND	SCALE: N.T.S	SHEET 3 OF	4	
	TORONTO, ONTARIO CANADA	SHALL NOT BE REPRODUCED, OR COPIED OR USED AS THE BASIS FOR THE	DRAWING NUMBER: 628-8W	8-624-1T2	ISSUE	
YOUR CONNECTION TO	QUALITY & SERVICE	MANUFACTURE OR SALE OF APPARATUS WITHOUT WRITTEN PERMISSION.	PART NUMBER: 628-8W	8-624-1T2] 1	



23.53

 TOLERANCE
 THIS IS A C.A.D. GENERATED DRAWING

 UNLESS OTHERWISE
 DO NOT MAKE MANUAL REVISIONS TO MASTER.

 .X
 ±0.25





9W4 Male



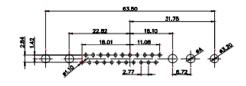
25W3 Male



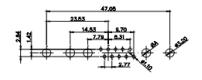
47.00 23.53 23.53 47.00 9.70 14.51 9.32 14.51 9.32 14.51 9.70 14.51 9.70 14.51 9.70 14.51 9.70 9.



36W4 Female



13W3 Male





51.00 20.70 13.72 16.62 15.74 15.24 15

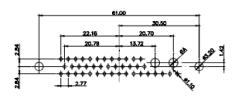


30.50 20.70 15.42 15.72 15.24 8.74 15.2

13W6 Male



43W2 Male

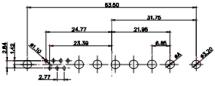




.XX ±0.13 .XXX ±0.05

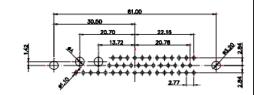
9W4 Female

13W3 Female



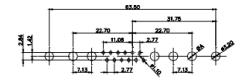


47W1 Female



17W5 Male

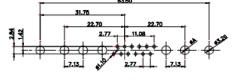
COMPLIANT

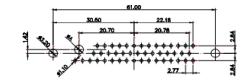




2.77







		SW REFERENCE NO.: 628 COMBO ASSEMBLY			
	COMBINATION	DRAWN: C.B	DATE: JAN. 01/20	19	
		CHECKED:	DATE:		
THIS SERIES FULLY CONFORMS TO THE EUROPEAN UNION DIRECTIVES 2011/65/EU FOR RoHS COMPLIANCY.	EDAC INC TORONTO, ONTARIO CANADA YOUR CONNECTION TO QUALITY & SERVICE	THESE DRAWINGS AND SPECIFICATIONS ARE THE PROPERTY OF EDAC INC., AND SHALL NOT BE REPRODUCED, OR COPIED OR USED AS THE BASIS FOR THE MANUFACTURE OR SALE OF APPARATUS WITHOUT WRITTEN PERMISSION.	SCALE: N.T.S	SHEET 4 OF	4
			DRAWING NUMBER: 628-8W8	-624-1T2	ISSUE
			PART NUMBER: 628-8W8	-624-1T2	1