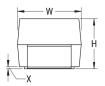


T494A105K020AH

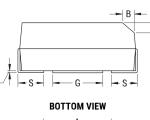
General Information

T494, Tantalum, MnO2 Tantalum, 1 uF, 10%, 20 VDC, SMD, MnO2, Molded, Low ESR, 5.5 Ohms, 3216, Height Max = 1.8mm

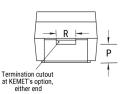
CATHODE (-) END VIEW

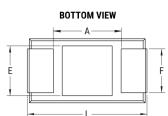


ANODE (+) END VIEW



SIDE VIEW





General Informatio	/11
Series	T494
Dielectric	MnO2 Tantalum
Style	SMD Chip
Description	SMD, MnO2, Molded, Low ESR
Features	Low ESR
RoHS	No
Prop 65	A WARNING: Cancer and reproductive harm - http://www.p65warnings.ca.gov.
SCIP Number	1dd2e1b8-26dd-4d52-927c-6f9d519011aa
Termination	Solder Coated
AEC-Q200	No
Component Weight	58.6 mg
Shelf Life	156 Weeks
MSL	1

Click here for the 3D model.

Dimensions		
Footprint	3216	
L	3.2mm +/-0.2mm	
W	1.6mm +/-0.2mm	
Н	1.6mm +/-0.2mm	
Т	0.13mm REF	
S	0.8mm +0.2/-0.3mm	
F	1.2mm +/-0.1mm	
А	1.2mm MIN	
В	0.4mm +/-0.15mm	
E	1.3mm REF	
G	1.1mm REF	
Р	0.4mm REF	
R	0.4mm REF	
Х	0.1mm +/-0.1mm	

Т

Specifications	
Capacitance	1uF
Capacitance Tolerance	10%
Voltage DC	20 VDC (85C), 13.4 VDC (125C)
Temperature Range	-55/+125°C
Rated Temperature	85°C
Dissipation Factor	4% 120Hz 25C
Failure Rate	N/A
Resistance	5.5 Ohms (100kHz 25C)
Ripple Current	117 mA (rms, 100kHz 25C), 105.3 mA (rms, 85C), 46.8 mA (rms, 125C)
Leakage Current	0.5 uA (5min 25°C)

Packaging Specifications		
Packaging	T&R, 178mm	
Packaging Quantity	2000	

Statements of suitability for certain applications are based on our knowledge of typical operating conditions for such applications, but are not intended to constitute - and we specifically disclaim - any warranty concerning suitability for a specific customer application or use. This Information is intended for use only by customers who have the requisite experience and capability to determine the correct products for their application. Any technical advice inferred from this Information or otherwise provided by us with reference to the use of our products is given gratis, and we assume no obligation or liability for the advice given or results obtained.