Mounting Option
#4-40 Unified Threaded Inserts

Contact Detail

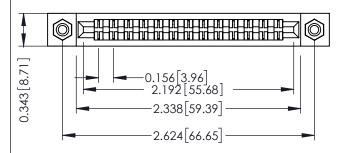
PC Tail .023x.013(0.58x0.33) - Tail LG=.213(5.41) .156 [3.96] Contact Spacing x .200 [5.08] Row Spacing

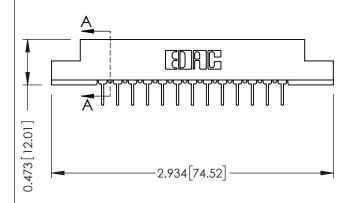
THIS IS A C.A.D. GENERATED DRAWING
DO NOT MAKE MANUAL REVISIONS TO MAS

ER.

1330E NUMBER

ORIGINAL





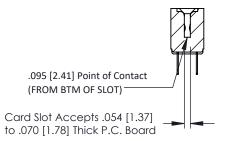
See Accompanying Pages for:

- Contact Bend Details
- Mounting Options



307 ENG MASTER
DATE: AUG. 11/09

SHEET 1 OF 3



J.LEE

307 Assembly

NTS

307 / 357 Card Edge Connector		C
Part Number: 357-026-524-208) F
FUIT NUTIDEL. 337-026-324-206		<u> </u>
EDAC INC	ABE THE BRODERTY OF FRACTING AND	C
TORONTO, ONT	ARIO SHALL NOT BE REPRODUCED, OR COPIED OR USED AS THE BASIS FOR THE) F
YOUR CONNECTION TO QUALITY & SEE	MANUFACTURE OR SALE OF APPARATUS	



