

Correction Reissue

OMRON

Product Discontinuation Notices

July 2, 2012

Servomotors / Servo Drivers

No. 2011098E(3)

Discontinuation Notice of SMARTSTEP A series

REQUEST

There was modification in portion of product discontinuation notices of Product News No.2011098E of March 2011 issue. What we have changed is [Combination Servo Driver and Servomotor] and [List of the discontinuation model].

Please abolish old edition, replace the latest No.2011098E(3).

Product Discontinuation

AC Servo Driver **R7D-AP[]**

AC Servomotor

R7M-A[]

Recommended Replacement

AC Servo Driver

R7D-BP[] R88D-GT[] AC Servomotor

R88M-G[]

Discontinuation date: The end of March, 2012

Note. Discontinuation date of cables: The end of March, 2019

Caution on recommended replacement

It must need to change from SMARTSTEP A series to SMARTSTEP 2 series or G series.

Difference from discontinued product

Model	Body Color	Dimen sions	Wire connection	Mounting Dimensions	Charact eristics	Operation ratings	Operation methods
R7D-BP[]							
R88D-GT[]	*				**		
R88M-G[]							

- ** : Fully compatible
- * : The change is a little/Almost compatible
- -- : Not compatible
- : No corresponding specification

Product Discontinuation and recommended replacement

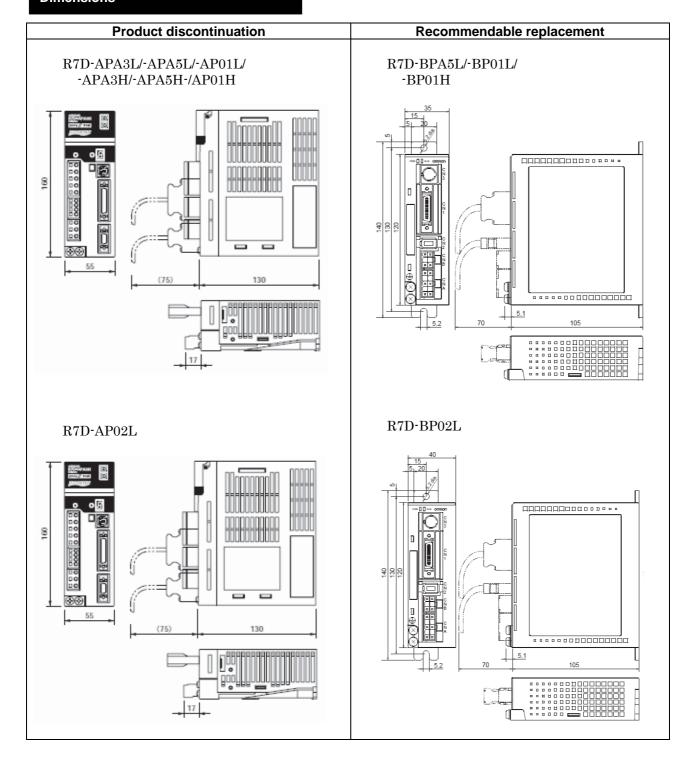
Product discontinuation	Recommended replacement
R7D-AP01H	R7D-BP01H
R7M-A10030	R88M-G10030H
R7M-AP10030	R88M-GP10030H
R7D-AP08H	R88D-GT08H
R7M-A75030	R88M-G75030H
R7M-AP75030	R88M-G75030H

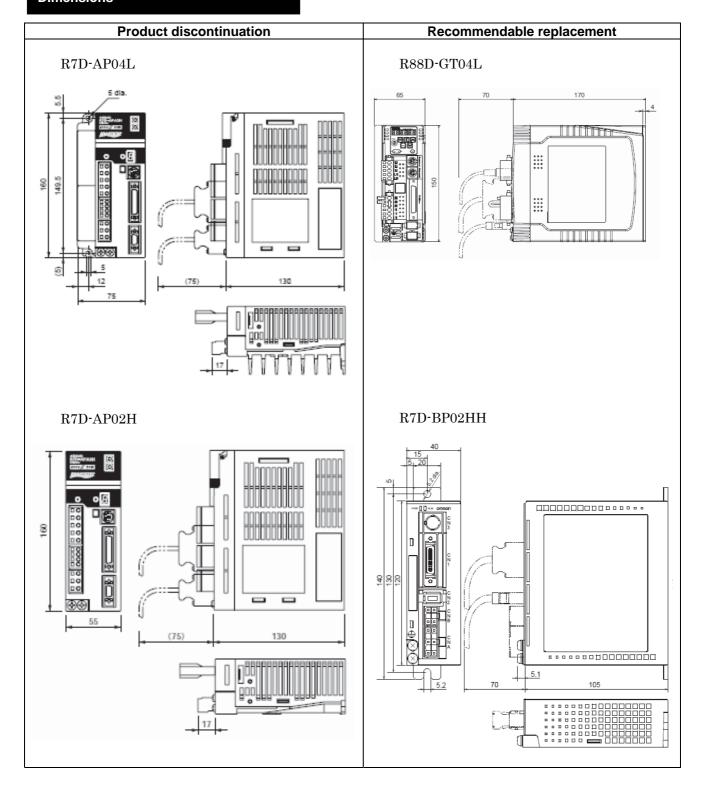
Please check 'List of the discontinuation model' and 'Combination Servo Driver and Servomotor' for each recommended replacement.

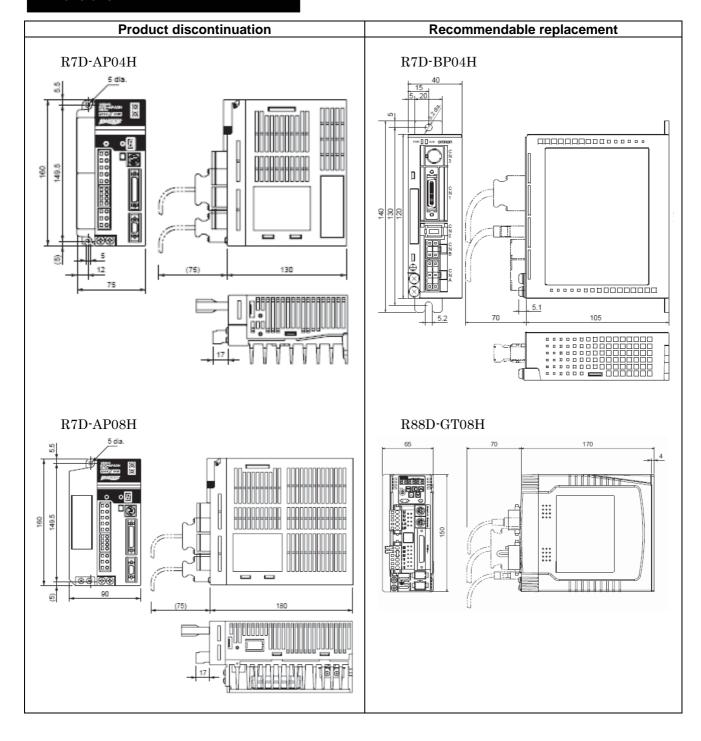
This information is described on end of this sheet.

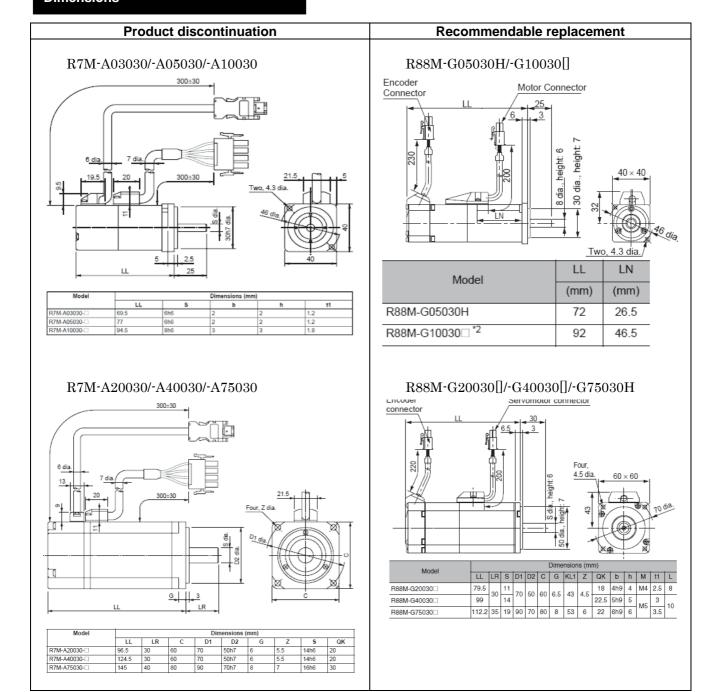
Body color

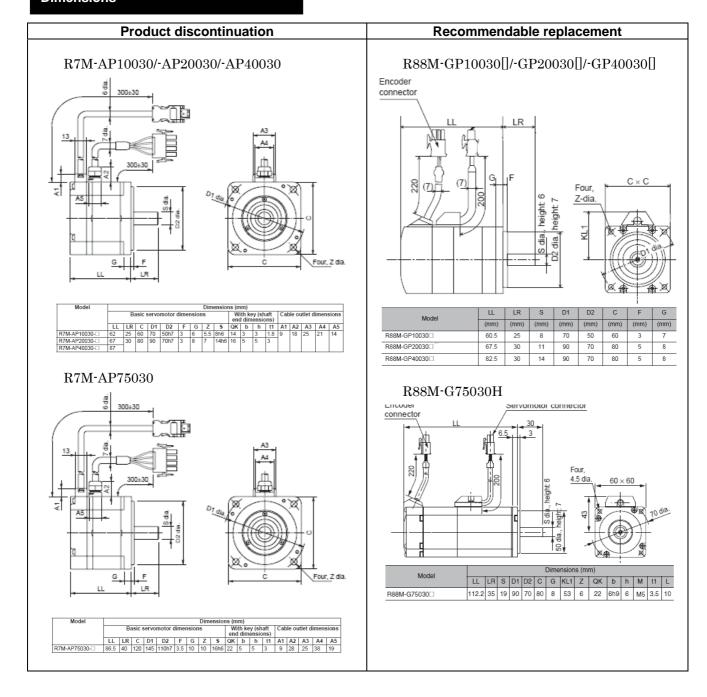
Product discontinuation	Recommendable replacement
R7D-AP[]: Ivory White R7M-A[]: Black	R7D-BP[]: Ivory White R88D-GT[]: Ivory White R88M-G[]: Metallic

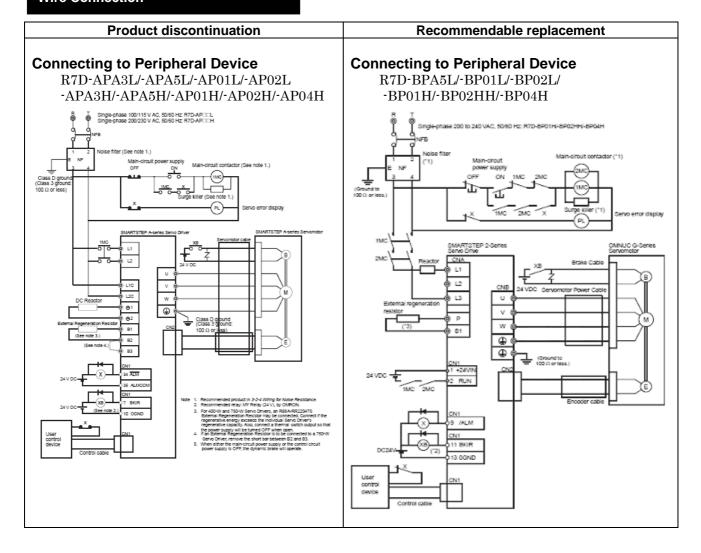


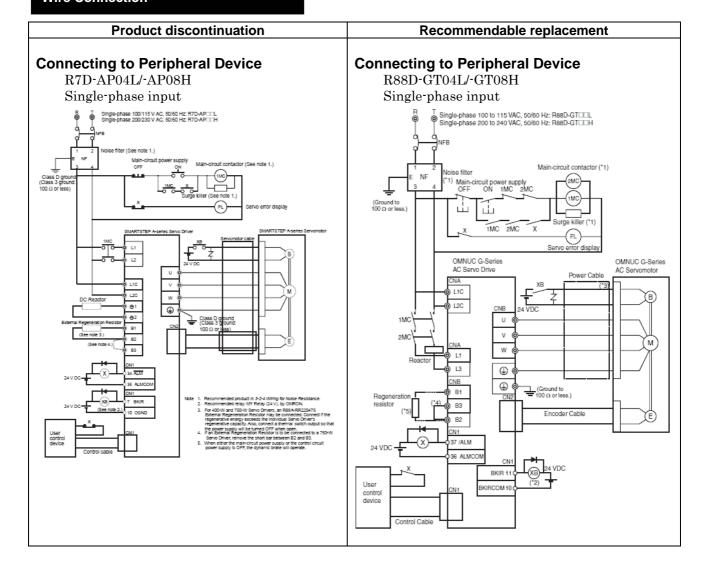


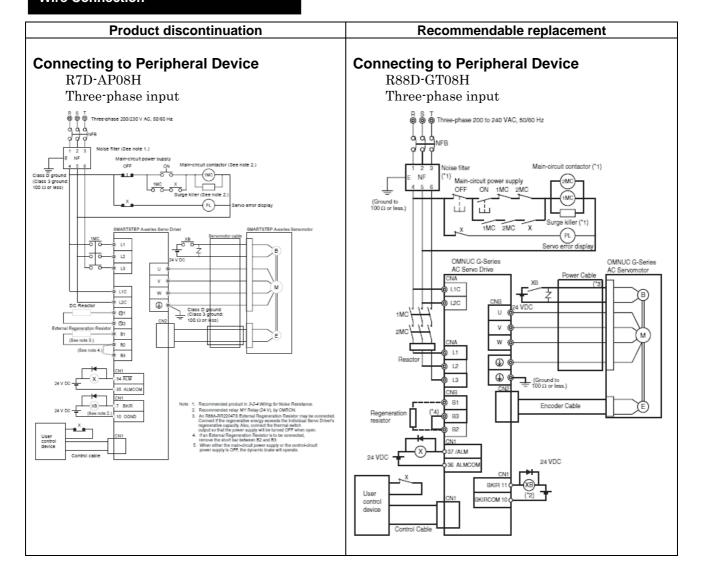













Product discontinuation Recommendable replacement Control I/O Signal Connections and **Control I/O Signal Connections and External External Signal Processing.** Signal Processing. R7D-APA3L/-APA5L/-AP01L/-AP02L R7D-BPA5L/-BP01L/-BP02L/ -APA3H/-APA5H/-AP01H/-AP02H/-AP04H -BP01H/-BP02HH/-BP04H *****\>]*< _CW 23 220 Ω Maximum operating voltage: 30 V DC Maximum Output Current: Phase Z: 20 mA DC Other than Phase Z: 50 mA DC +ccw 3 200 Ω _CCW 4 **▼**\constant <u></u>≢≷< _CCW 25 220 Ω +ECRST 5 200 Ω tes 2) 32 Z *****>< 12 to 24 VDC 24VIN ******* **]**:< 13 OGND Z Z-phase Output (open collector output) ***]***< ******** *** ** ₹**\< Line driver output Conforms to EIA RS-422A (Load resistance: 220 Ω min.) Electronic Gear Switch Input GES 軽< ******** Note 1, Interface for RS-422: Applicable line driver: T.I. SN75174, MC3487 or equivalent Applicable line receiver: T.I. SN75175, MC3486 or equivalent Note 2. Automatic-reset fuses are used for output protection. If overcurrent causes the fuse to oper-ate, current will not flow, and after a fixed period of time it will automatically reset.



Characteristics

Product discontinuation

Recommendable replacement

R7D-AP[]L

Input power supply voltage:
Main circuit power supply voltage:
Single-phase 100 to 115VAC, 50/60Hz
Control circuit power supply voltage:
Single-phase 100 to 115VAC, 50/60Hz

R7D-BPA5L/-BP01L/-BP02L

Input power supply voltage: Single-phase 100 to 115VAC, 50/60Hz

R88D-GT04L

Main circuit power supply voltage: Single-phase 100 to 115VAC, 50/60Hz Control circuit power supply voltage: Single-phase 100 to 115VAC, 50/60Hz

R7D-APA3H/-APA5H/ -AP01H/-AP02H/-AP04H

Input power supply voltage:
Main circuit power supply voltage:
Single-phase 200 to 230VAC, 50/60Hz
Control circuit power supply voltage:
Single-phase 200 to 230VAC, 50/60Hz

R7D-BP01H/-BP02H/-BP04H

Input power supply voltage: Single-phase 200 to 240VAC, 50/60Hz

R7D-AP08H

Input power supply voltage:
Main circuit power supply voltage:
Single-phase and three-phase 200 to
230VAC, 50/60Hz
Control circuit power supply voltage:
Single-phase 200 to 230VAC, 50/60Hz

R88D-GT08H

Main circuit power supply voltage:
Both single-phase and three-phase 200 to 240VAC, 50/60Hz
Control circuit power supply voltage:
Single-phase 200 to 240VAC, 50/60Hz

R7D-API1

Item	Specifications				
Ambient operating temperature	0 to 55°C				
Ambient operating humidity	90% max. (with no condensation)				
Ambient storage temperature	-20 to 85°C				
Ambient storage humidity	90% max. (with no condensation)				
Insulation resistance	Between power line terminals and case: 0.5 MΩ min. (at 500 V DC)				
Dielectric strength	Between power line terminals and case: 1,500 V AC for 1 min at 50/60 Hz				
	Between each control signal and case: 500 V AC for 1 min				

R7D-BP[]/ R88D-GT[]

Item	Specifications				
Ambient operating temperature Ambient operating humidity	0 to 55°C, 90% RH max. (with no condensation)				
Ambient storage temperature Ambient storage humidity	-20 to 65°C, 90% RH max. (with no condensation)				
Insulation resistance	Between power supply/power line terminals and frame ground: 0.5 M Ω . min. (at 500 VDC)				
Dielectric strength	Between power supply/power line terminals and frame ground: 1,500 VAC for 1 min at 50/60 Hz Between each control signal and frame ground: 500 VAC for 1 min				

Operation ratings

Product discontinuation	Recommendable replacement			
Maximum response frequency for command pulse R7D-AP[]: 250kpps	Maximum response frequency for command pulse R7D-BP[]: 500kpps			
	R88D-GT08H Line Driver input : 2Mpps Open-collector input : 500kpps			

Combination Servo Driver and Servomotor

Input	Pr	oduct discontinu	uation	Red	commended repla	acement
power	Wattage	Servo Driver	Servomotor	Wattage	Servo Driver	Servomotor
voltage		R7D	R7M			R88M
100 to	30W	-APA3L	-A03030*	50W	R7D-BPA5L	-G05030H*
115VAC	50W	-APA5L	-A05030*	50W	R7D-BPA5L	-G05030H*
	100W	-AP01L	-A10030*	100W	R7D-BP01L	-G10030L*
	200W	-AP02L	-A20030*	200W	R7D-BP02L	-G20030L*
	400W	-AP04L	-A40030*	400W	R88D-GT04L	-G40030L*
	100W	-AP01L	-AP10030*	100W	R7D-BP01L	-GP10030L*
	200W	-AP02L	-AP20030*	200W	R7D-BP02L	-GP20030L*
	400W	-AP04L	-AP40030*	400W	R88D-GT04L	-GP40030L*
200 to	30W	-APA3H	-A03030*	50W	R7D-BP01H	-G05030H*
230VAC	50W	-APA5H	-A05030*	50W	R7D-BP01H	-G05030H*
	100W	-AP01H	-A10030*	100W	R7D-BP01H	-G10030H*
	200W	-AP02H	-A20030*	200W	R7D-BP02HH	-G20030H*
	400W	-AP04H	-A40030*	400W	R7D-BP04H	-G40030H*
	750W	-AP08H	-A75030*	750W	R88D-GT08H	-G75030H*
	100W	-AP01H	-AP10030*	100W	R7D-BP01H	-GP10030H*
	200W	-AP02H	-AP20030*	200W	R7D-BP02HH	-GP20030H*
	400W	-AP04H	-AP40030*	400W	R7D-BP04H	-GP40030H*
	750W	-AP08H	-AP75030*	750W	R88D-GT08H	-G75030H*

^{&#}x27;*' mark added the servomotor model express shaft end specification and brake option. Detail information is described in the list of discontinuation model on end of this sheet.

Product discontinuation Servomotor	Recommended replacement Servomotor	Applicable load Inertia (kg- m²)		Rated torque (N- m)		Momentary maximum torque (N- m)	
		R7M-A	R7M-A R88M-G		R88M-G	R7M-À	R88M-G
R7M-A03030	R88M-G05030H	5.10 E-05	1.90 E-04	0.095	0.16	0.29	0.48
R7M-A05030	R88M-G05030H	6.60 E-05	1.90 E-04	0.159	0.16	0.48	0.48
R7M-A10030	R88M-G10030[]	1.08 E-04	1.53 E-04	0.318	0.32	0.96	0.95
R7M-A20030	R88M-G20030[]	3.57 E-04	4.20 E-04	0.637	0.64	1.91	1.78
R7M-A40030	R88M-G40030[]	5.61 E-04	7.80 E-04	1.27	1.3	3.82	3.60
R7M-A75030	R88M-G75030H	1.33 E-03	1.74 E-03	2.39	2.4	7.1	7.05
R7M-AP10030	R88M-GP10030L	1.63 E-04	1.80 E-04	0.318	0.32	0.96	0.85
R7M-AP20030	R88M-GP20030L	3.14 E-04	6.80 E-04	0.637	0.64	1.91	1.86
R7M-AP40030	R88M-GP40030[]	5.21 E-04	1.28 E-03	1.27	1.3	3.82	3.60
R7M-AP10030	R88M-GP10030H	1.63 E-04	1.80 E-04	0.318	0.32	0.96	0.90
R7M-AP20030	R88M-GP20030H	3.14 E-04	6.80 E-04	0.637	0.64	1.91	1.82
R7M-AP75030	R88M-G75030H	2.11 E-03	1.74 E-03	2.39	2.4	7.1	7.05

* List of the discontinuation model AC Servomotors / Drivers / Peripheral devices

Servo Drivers : Date of discontinuation March, 2012

Series	Speci	fication	Product Discontinuation		
		30W	R7D-APA3L		
		50W	R7D-APA5L		
	100VAC	100W	R7D-AP01L		
		200W	R7D-AP02L		
		400W	R7D-AP04L		
SMARTSTEP A series		30W	R7D-APA3H		
		50W	R7D-APA5H		
	200VAC	100W	R7D-AP01H		
	200 VAC	200W	R7D-AP02H		
		400W	R7D-AP04H		
		750W	R7D-AP08H		

Servomotors: Date of discontinuation March, 2012

L enters for 100V and H enters for 200V into '*' mark of the recommended replacement.

	s for 100V and H enters for 200V into 'A' mark of the recommended replacement. Product Recommended						
Series		Specif	ication		Discontinuation	replacement	
				30W	R7M-A03030	R88M-G05030H	
				50W	R7M-A05030	R88M-G05030H	
		Without Key	Without	100W	R7M-A10030	R88M-G10030*	
		Straight	Brake	200W	R7M-A20030	R88M-G20030*	
		shaft	Brake	400W	R7M-A40030	R88M-G40030*	
				750W	R7M-A75030	R88M-G75030H	
				30W	R7M-A03030-S1	R88M-G05030H-S2	
				50W	R7M-A05030-S1	R88M-G05030H-S2	
		With Key	Without	100W	R7M-A10030-S1	R88M-G10030*-S2	
		Straight	Brake	200W	R7M-A20030-S1	R88M-G20030*-S2	
		shaft	Brano	400W	R7M-A40030-S1	R88M-G40030*-S2	
	Cylinder			750W	R7M-A75030-S1	R88M-G75030H-S2	
	type			30W	R7M-A03030-B	R88M-G05030H-B	
	motors			50W	R7M-A05030-B	R88M-G05030H-B	
		Without Key Straight shaft	With Brake	100W	R7M-A10030-B	R88M-G10030*-B	
				200W	R7M-A20030-B	R88M-G20030*-B	
				400W	R7M-A40030-B	R88M-G40030*-B	
				750W	R7M-A75030-B	R88M-G75030H-B	
		With Key Straight shaft Without Key Straight shaft	With Brake	30W	R7M-A03030-BS1	R88M-G05030H-BS2	
SMART				50W	R7M-A05030-BS1	R88M-G05030H-BS2	
STEP				100W	R7M-A10030-BS1	R88M-G10030*-BS2	
A series				200W	R7M-A20030-BS1	R88M-G20030*-BS2	
				400W	R7M-A40030-BS1	R88M-G40030*-BS2	
				750W	R7M-A75030-BS1	R88M-G75030H-BS2	
				100W	R7M-AP10030	R88M-GP10030*	
			Without Brake	200W	R7M-AP20030	R88M-GP20030*	
				400W	R7M-AP40030	R88M-GP40030*	
				750W	R7M-AP75030	R88M-G75030H	
		Mith Kov		100W	R7M-AP10030-S1	R88M-GP10030*-S2	
		With Key	Without	200W	R7M-AP20030-S1	R88M-GP20030*-S2	
		Straight shaft	Brake	400W	R7M-AP40030-S1	R88M-GP40030*-S2	
	Flat type motors	Silait		750W	R7M-AP75030-S1	R88M-G75030H-S2	
		Mithaut Kay		100W	R7M-AP10030-B	R88M-GP10030*-B	
		Without Key	With Brake	200W	R7M-AP20030-B	R88M-GP20030*-B	
		Straight shaft	vviui biake	400W	R7M-AP40030-B	R88M-GP40030*-B	
		Jian		750W	R7M-AP75030-B	R88M-G75030H-B	
		With Key		100W	R7M-AP10030-BS1	R88M-GP10030*-BS2	
		Straight	With Brake	200W	R7M-AP20030-BS1	R88M-GP20030*-BS2	
		shaft	vviui biake	400W	R7M-AP40030-BS1	R88M-GP40030*-BS2	
		Stiait		750W	R7M-AP75030-BS1	R88M-G75030H-BS2	

Peripheral devices

Date of discontinuation March, 2012

Product Name	Product Discontinuation		
Parameter unit	R7A-PR02A		

Date of discontinuation March, 2019

Product Name	Specification		Product Discontinuation
			R7A-CRA003C
		5m	R7A-CRA005C
Encoder Cables	Separate Motor Cables	10m	R7A-CRA010C
		15m	R7A-CRA015C
		20m	R7A-CRA020C
		3m	R7A-CRA003CR
		5m	R7A-CRA005CR
Encoder Cables	Robot Cables	10m	R7A-CRA010CR
		15m	R7A-CRA015CR
		20m	R7A-CRA020CR
Computer Monitor Cable	For DOS/V		R7A-CCA002P2
Computer Monitor Cable	For PC-98		R7A-CCA002P3
		1m	R7A-CEA001S
		3m	R7A-CEA003S
	For Motors without Brakes	5m	R7A-CEA005S
	1 of Wolors Willout Brakes	10m	R7A-CEA010S
Motor Cables		15m	R7A-CEA015S
(Integrated Encoder and		20m	R7A-CEA020S
Power Cable)		1m	R7A-CEA001B
i ower Cable)		3m	R7A-CEA003B
	For Motors with Brakes	5m	R7A-CEA005B
	I of Motors with Brakes	10m	R7A-CEA010B
			R7A-CEA015B
		20m	R7A-CEA020B
Encoder connector (Motor side)			R7A-CNA02R

As of July 2012

In the interest of product improvement, specifications are subject to change without notice.