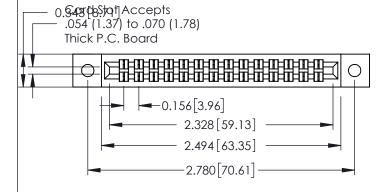
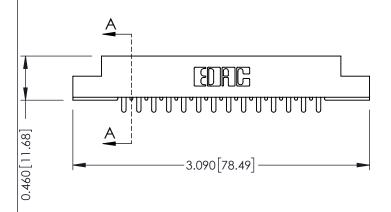
Mounting Option

Contact Detail

02-.128 (3.25) Dia. Mounting Holes

521-P.C. Tail .037x.013(0.94x0.33) - Tail LG.=.125(3.18) .156 [3.96] Contact Spacing x .140 [3.56] Row Spacing



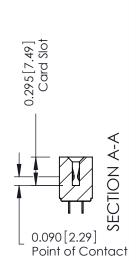


305 / 315 / 355 Card Edge Connector Part Number: 315-028-521-202

YOUR CONNECTION TO QUALITY & SERVICE

J.LEE DATE: SEPT. 21/09 NTS SHEET 1 OF 2 305 Assembly

See Accompanying Page for: Mounting Options



305 ENG MASTER

