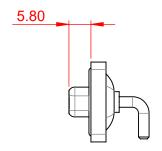


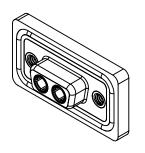
| UNLESS O | TOLERANCE<br>UNLESS OTHERWISE<br>SPECIFIED |  |
|----------|--|--|
| .X       | ±0.25                                      |  |
| .XX      | ±0.13                                      |  |
| .XXX     | ±0.05                                      |  |

THIS IS A C.A.D. GENERATED DRAWING DO NOT MAKE MANUAL REVISIONS TO MASTER.



ISSUE NUMBER ORIGINAL





PART NUMBER:





HOUSING: THERMOPLASTIC POLYESTER, UL94V-0

SHELL: STEEL, NICKEL PLATED

CONTACT: COPPER ALLOY, 5µ GOLD PLATING

OPERATING TEMPERATURE: -55°C ~ 125°C

SIGNAL CONTACT CURRENT RATING: 5A PER CONTACT

SIGNAL CONTACT RESISTANCE: 10mΩ MAX. INSULATOR RESISTANCE: 5000MΩ min.

DIELECTRIC

WITHSTANDING VOLTAGE: 1000V AC rms

**COMBINATION D-SUB** 

YOUR CONNECTION TO QUALITY & SERVICE

EDAC INC TORONTO, ONTARIO CANADA

THESE DRAWINGS AND SPECIFICATIONS ARE THE PROPERTY OF EDAC INC..AND SHALL NOT BE REPRODUCED,OR COPIED OR USED AS THE BASIS FOR THE MANUFACTURE OR SALE OF APPARATUS WITHOUT WRITTEN PERMISSION.

|   | SW REFERENCE NO.: 630 C         | OMBO ASSEMBLY      |
|---|---------------------------------|--------------------|
| Ì | DRAWN: C.B                      | DATE: JAN. 01/2019 |
|   | CHECKED:                        | DATE:              |
|   | SCALE: (IN C.A.D. 1:1)          | SHEET 1 OF 4       |
|   | DRAWING NUMBER: 630W2W2-240-2NA |                    |

630W2W2-240-2NA

THE EUROPEAN UNION DIRECTIVES 2011/65/EU FOR RoHS COMPLIANCY.

THIS SERIES FULLY CONFORMS TO

TOLERANCE UNLESS OTHERWISE SPECIFIED

.X ±0.25 .XX ±0.13 .XXX ±0.05

THIS IS A C.A.D. GENERATED DRAWING DO NOT MAKE MANUAL REVISIONS TO MASTER.



ISSUE NUMBER (1) **ORIGINAL** 

00 2W2





5W1

00000 3W3








11W1

000000 5W5

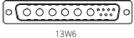




13W3

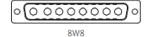









17W5










21W4











43W2

47W1

**COMBINATION D-SUB** 



EDAC INC TORONTO, ONTARIO CANADA

THESE DRAWINGS AND SPECIFICATIONS ARE THE PROPERTY OF EDAC INC..AND SHALL NOT BE REPRODUCED, OR COPIED OR USED AS THE BASIS FOR THE MANUFACTURE OR SALE OF APPARATUS WITHOUT WRITTEN PERMISSION.

|   | SW REFERENCE NO.: 630 C | OMBO ASSEMBLY      |
|---|-------------------------|--------------------|
|   | DRAWN: C.B              | DATE: JAN. 01/2019 |
|   | CHECKED:                | DATE:              |
| 3 | SCALE: N.T.S            | SHEET 2 OF 6       |
| D | DRAWING NUMBER: 630W2W  | 2-240-2NA ISSUE    |

630W2W2-240-2NA

PART NUMBER:

THIS SERIES FULLY CONFORMS TO THE EUROPEAN UNION DIRECTIVES 2011/65/EU FOR RoHS COMPLIANCY.

COMPLIANT

TOLERANCE UNLESS OTHERWISE SPECIFIED .X ±0.25 .XX ±0.13

.XXX ±0.05

THIS IS A C.A.D. GENERATED DRAWING DO NOT MAKE MANUAL REVISIONS TO MASTER.



ISSUE NUMBER ORIGINAL

2W2 / 2WK2

3W3 / 3WK3

5W1 Male/Female

24W7 Male/Female

21W4 Male/Female

27W2 Male/Female

21W1 Male/Female

PART NUMBER:







PCB EDGE

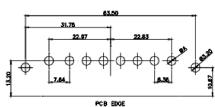
PCB EDGE

PCB EDGE



5W5 Male

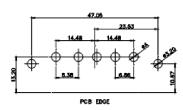
8W8 Male



7W2 Male/Female

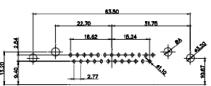


5W5 Female

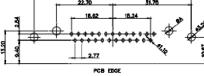


8W8 Female

11W1 Male/Female



PCB EDGE



10A / 2.2

17W2 Male/Female



## CURRENT RATING / ØA



**COMBINATION D-SUB** 



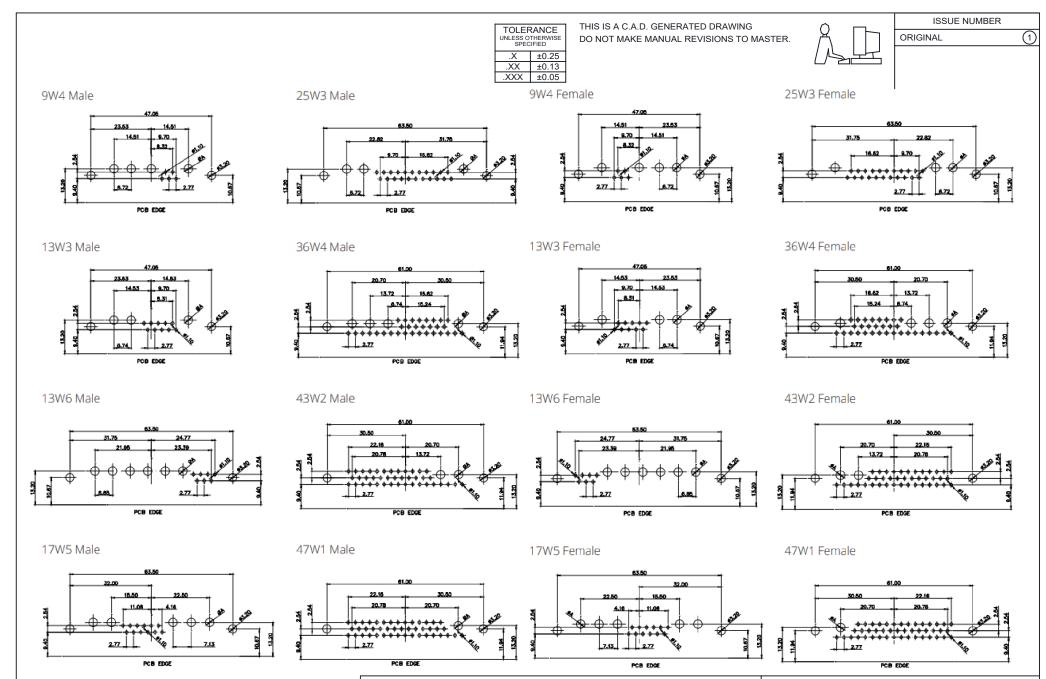
EDAC INC TORONTO, ONTARIO CANADA

THESE DRAWINGS AND SPECIFICATIONS ARE THE PROPERTY OF EDAC INC..AND SHALL NOT BE REPRODUCED,OR COPIED OR USED AS THE BASIS FOR THE MANUFACTURE OR SALE OF APPARATUS WITHOUT WRITTEN PERMISSION.

|  | SW REFERENCE NO.: 630 COMBO ASSEMBLY |                    |  |
|--|--------------------------------------|--------------------|--|
|  | DRAWN: C.B                           | DATE: JAN. 01/2019 |  |
|  | CHECKED:                             | DATE:              |  |
|  | SCALE: N.T.S                         | SHEET 3 OF 4       |  |
|  | DRAWING NUMBER: 630W2W2-240-2NA      |                    |  |

630W2W2-240-2NA

THIS SERIES FULLY CONFORMS TO THE EUROPEAN UNION DIRECTIVES 2011/65/EU FOR RoHS COMPLIANCY.





THIS SERIES FULLY CONFORMS TO THE EUROPEAN UNION DIRECTIVES 2011/65/EU FOR RoHS COMPLIANCY.

## **COMBINATION D-SUB**



EDAC INC TORONTO, ONTARIO CANADA

THESE DRAWINGS AND SPECIFICATIONS ARE THE PROPERTY OF EDAC INC.,AND SHALL NOT BE REPRODUCED,OR COPIED OR USED AS THE BASIS FOR THE MANUFACTURE OR SALE OF APPARATUS WITHOUT WRITTEN PERMISSION.

| SCALE: N.T.S          | SHEET 4 OF 4       |
|-----------------------|--------------------|
| CHECKED:              | DATE:              |
| DRAWN: C.B            | DATE: JAN. 01/2019 |
| SW REFERENCE NO.: 630 | COMBO ASSEMBLY     |

DRAWING NUMBER: 630W2W2-240-2NA **ISSUE** 630W2W2-240-2NA PART NUMBER: