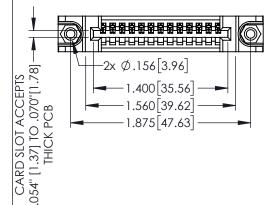
<u>Contact Dimensions:</u>
525-P.C. Tail .018 Sq.(0.46 Sq.) - Tail LG=.150(3.81)
.100 (2.54) Contact Spacing x .200 (5.08) Row Spacing

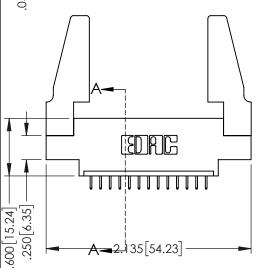


.160[4.06] POINT OF CONTACT CARD SLOT

330 [8.38]

SECTION A-A





345/395 SERIES CARD EDGE CONNECTOR PART NUMBER: 395-013-525-688

YOUR CONNECTION TO QUALITY & SERVICE

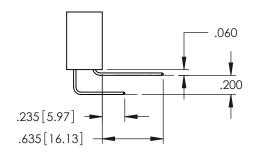
| ACAD REFERENCE NO. 345-ENG-MASTER | | |
|-----------------------------------|------------------|--|
| DRAWN: R.STA.MONICA | DATE:MAY.16/2017 | |
| CHECKED: | DATE: | |
| SCALE: 1:1 | SHEET 1 OF 2 | |
| DRAWING NUMBER | ISSUE | |
| 345-ENG-MASTER | 1 | |

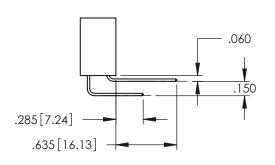
INSULATOR MATERIAL: THERMOPLASTIC PBT BLACK, UL 94V-0

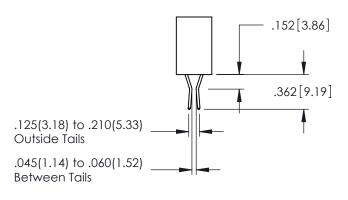
CONTACT MATERIAL; COPPER TIN ALLOY CONTACT PLATING: GOLD ON THE MATING AREA, TIN PLATING ON THE CONTACT TAILS, NICKEL UNDERPLATE



.107 [2.72] .082 [2.08] .157 [4] .232 [5.89] .125(3.18) to .210(5.33) .125(3.18) to .210(5.33) Outside Tails Outside Tails .045(1.14) to .060(1.52) .045(1.14) to .060(1.52) Between Tails Between Tails **Contact Code 555 Contact Code 556**







Contact Code 558

Contact Code 559

Contact Code 560

INSULATOR MATERIAL: THERMOPLASTIC POLYESTER, UL 94V-0 DAP MATERIAL AVAILABLE UPON REQUEST

CONTACT MATERIAL; COPPER ALLOY CONTACT PLATING: GOLD ON THE MATING AREA, TIN PLATING ON THE CONTACT TAILS, NICKEL UNDERPLATE

345/395 SERIES CARD EDGE CONNECTOR CONTACT CODE 555,556,558,559,560 DIMENSIONS

YOUR CONNECTION TO QUALITY & SERVICE

| | ACAD REFERENCE NO | . 345-ENG-MASTER |
|---|---------------------|--------------------------|
| | DRAWN: R.STA.MONICA | DATE: MAY.16/2017 |
| | CHECKED: | DATE: |
| | SCALE: 1:1 | SHEET 2 OF 2 |
| D | DRAWING NUMBER | ISSUE |

345-ENG-MASTER