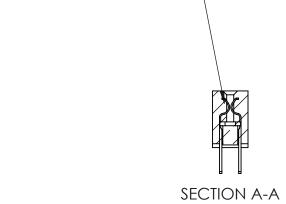




.240 [6.10] Point of Contact-



See Accompanying Pages for:

- **Contact Bend Details**
- **Mounting Options**

842/892 Series High Temp Card Edge Connector Part Number: 892-054-500-208



| ACAD REFERENCE NO. 842 ENG MASTER | | |
|-----------------------------------|------------------|--|
| DRAWN: J.LEE | DATE: OCT. 06/09 | |
| CHECKED: | DATE: | |
| SCALE: NTS | SHEET 1 OF 3 | |
| DRAWING NUMBER | ISSUE | |

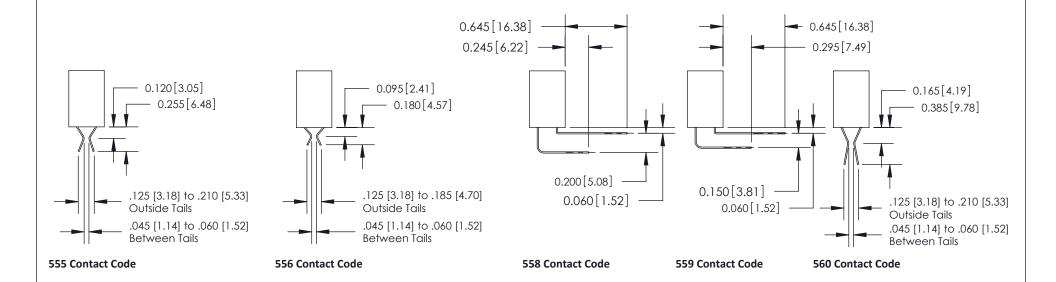
842 Assembly

THIS IS A C.A.D. GENERATED DRAWING DO NOT MAKE MANUAL REVISIONS TO MASTER

ISSUE NUMBE

ORIGINAL

1



| 842/892 Series High Temp Card Edge Connector Contact Bend Detail | | ACAD REFERENCE NO. 842 ENG MASTER | | |
|---|--|-----------------------------------|----------|----------|
| | | DRAWN: J.LEE | DATE: OC | T. 06/09 |
| | | CHECKED: | DATE: | DATE: |
| EDAC INC | THESE DRAWINGS AND SPECIFICATIONS ARE THE PROPERTY OF EDAC INC.,AND SHALL NOT BE REPRODUCED,OR COPIED OR USED AS THE BASIS FOR THE | SCALE: NTS | SHEET : | 2 OF 3 |
| TORONTO, ONTARIO | | DRAWING NUMBER | • | ISSUE |
| YOUR CONNECTION TO QUALITY & SERVICE | MANUFACTURE OR SALE OF APPARATUS WITHOUT WRITTEN PERMISSION. | 842 Assemb | ly | 1 |

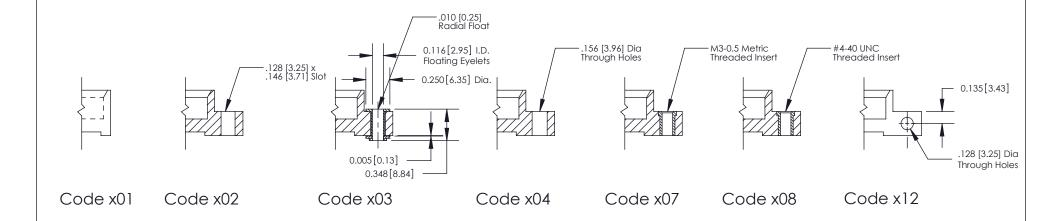
THIS IS A C.A.D. GENERATED DRAWING DO NOT MAKE MANUAL REVISIONS TO MASTER



ISSUE NUMBER

ORIGINAL

1



| 842/892 Series High Temp Card Edge Con Mounting Options | DRAWN: J.LEE | | | |
|---|------------------------------|---------|--------|--|
| EDAC INC THESE DRAWINGS AND SPECIFICATIONS ARE THE PROPERTY OF EDAC INC., AND | | SHEET 3 | 3 OF 3 | |
| | ED, OR COPIED DRAWING NUMBER | | ISSUE | |
| UR CONNECTION TO QUALITY & SERVICE WITHOUT WRITTEN PERMISS | | | 1 | |