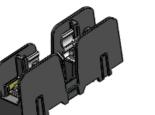
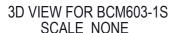


3D VIEW FOR BCM603-1C

WITH COVER CVRI-CCM

SCALE NONE







3D VIEW FOR BCM603-1P SCALE NONE



- 1) VOLTAGE RATING: 600V
- 2) AMPERAGE: 30A (20A QUICK CONNECT)
- 3) WITHSTAND RATING: 200kA
- 4) -C: WIRE RANGE:
- - 2-3 AWG = 50 LB-IN (5.6NM) 4-6 AWG = 45 LB-IN (5.1NM) 8-14 AWG = 35 LB-IN (4.0 NM)
  - (1) AL 75/90C
  - 2-6 AWG = 50 LB-IN (5.6NM)
- 8 AWG = 40 LB-IN (4.5NM)
- 5) -S/P/SQ/PQ WIRE RANGE: (1) CU 75/90C 10-18 AWG = 20 LB-IN (2.3NM)
- 6) USE 4MM DIA. CABLE LOCK
- 7) CVR-CCM-QC AND CVRI-CC-QC
  - 10AWG MAX WIRE + QUICK CONNECT OPENINGS AT ENDS AND TOP
- 8) CVR-CCM AND CVRI-CCM
  - 4AWG MAX WIRE + QUICK CONNECT OPENINGS AT TOP ONLY
- FITS WITH MOST RING AND FORK CONNECTORS
- 9) ALL COVERS FIT ON ALL BASES
- 10) RECOMMEND USING DIN-RAIL END STOPS FOR DIN RAIL MOUNTED APPLICATIONS BUSSMANN PART NUMBERS BRKT-ND OR BRKT-NDSCREW2
- 11) USE BUSSMANN MARKER LABEL TM26CB
- 12) ALL DIMENSIONS ARE TYPICAL UNLESS OTHERWISE INDICATED

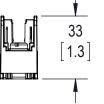












#10-32 SCREW BY

AVM

BU-SB14TBD

BCM603-1C WITH COVER

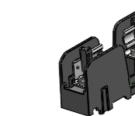
BCM603-1C

BCM603-1S BCM603-1P

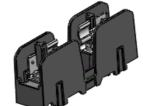
BCM603-1PQ

BCM603-1SQ

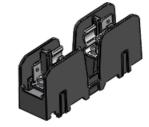
5/8/14



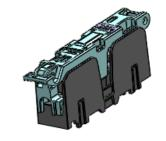
3D VIEW FOR BCM603-1C SCALE NONE



3D VIEW FOR BCM603-1SQ SCALE NONE



3D VIEW FOR BCM603-1PQ SCALE NONE



3D VIEW FOR BCM603-1xQ WITH COVER CVRI-CCM-QC SCALE NONE

CUSTOMER PRINT

1:2

SHEET 1 OF 3

IM603-XPΩ		GENERAL DRAWING PRACTICES IN ACCORDANCE WITH ASME - Y14.100-2004 DIMENSIONS AND TOLERANCES IN		APPROVALS	DATE	Bussmann	
				D. McDowell	5/08/2014		
					3/00/2014		
				A.VZM	5/08/2014	by FATON	
ON CORPORATION - CONFIDENTIAL AND PROPRIETARY EXECUTION OF THE PROPRIETARY OF THE PROPRI		UNLESS OTHERWISE SPECIFIED DIMENSIONS ARE IN MILLIMETERS TOLERANCES TO BE			0/00/2011		
					//		
RODUCED WITHOUT THE PRIOR WRITTEN CONSENT OF EATON. IN THE CASE OF		ONE PLACE X.X = ±0.3 mm TWO PLACE X.X X = ±0.13 mm ALL ANGLES X.X = ± 1°		MATERIAL		TITLE ANNUAL ANNO ON FLIGHT BLOOK	
				N/A		600V / 30A 10X38 CC FUSE BLOCK	
		SPECIAL CHARACTERISTIC $\diamondsuit$ (0)		FINISH N/A		SIZE DWG NO.	
		SIGNIFICANT CHARACTERISTIC / ( )				A3 BCM603-SERIES-CP	

THIRD ANGLE PROJECTION

