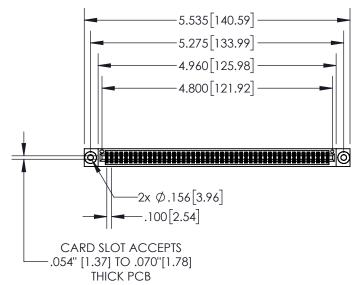
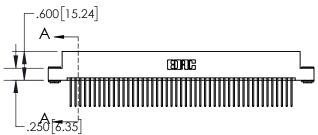
**Contact Dimensions:** 

540-Wire Wrap .025 Sq.(0.64 Sq.) - Tail LG=.560(14.22) .100 (2.54) Contact Spacing x .200 (5.08) Row Spacing



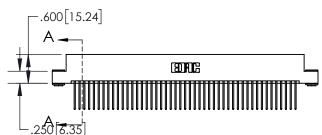


- 845/895 SERIES HIGH TEMP CARD EDGE CONNECTOR PART NUMBER: 895-094-540-203
- CANADA YOUR CONNECTION TO QUALITY & SERVICE

DRAWN: R.STA.MONICA DATE:MAY.16/2017 1:2 SHEET 1 OF 2 845-ENG-MASTER

845-ENG-MASTER

5.535[140.59]  5.275[133.99]  4.960[125.98]  4.800[121.92]  2x Ø.156[3.96]  .100[2.54]
2x Ø.156[3.96] 
CARD SLOT ACCEPTS054" [1.37] TO .070"[1.78] THICK PCB



INSULATOR MATERIAL: THERMOPLASTIC, UL 94V-0

CONTACT MATERIAL; COPPER TIN ALLOY
CONTACT PLATING: GOLD ON THE MATING AREA, TIN PLATING
ON THE CONTACT TAILS, NICKEL UNDERPLATE

.330[8.38] **CARD SLOT** 

.150 [3.8]

.370 [9.40] **SECTION A-A** 

.160 4.06 POINT OF 1

CONTACT

**--**.200 [5.08]







- INSULATOR MATERIAL: THERMOPLASTIC POLYESTER, UL 94V-0 DAP MATERIAL AVAILABLE UPON REQUEST
- CONTACT MATERIAL; COPPER ALLOY

CONTACT PLATING: GOLD ON THE MATING AREA, TIN PLATING ON THE CONTACT TAILS, NICKEL UNDERPLATE

## 845/895 SERIES HIGH TEMP CARD EDGE CONNECTOR CONTACT CODE 555,556,558,559,560 DIMENSIONS

YOUR CONNECTION TO QUALITY & SERVICE

	ACAD REFERENCE NO	. 845-ENG-MASTER
	DRAWN: R.STA.MONICA	DATE:MAY.16/2017
	CHECKED:	DATE:
	SCALE: 1:1	SHEET 2 OF 2
D	DRAWING NUMBER	ISSUE

845-ENG-MASTER