RF Transformer

200 to 1400 MHz

Maximum Ratings

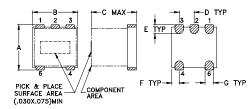
 50Ω

Operating Temperature	-20°C to 85°C			
Storage Temperature	-55°C to 100°C			
RF Power	0.25W			
DC Current	30mA			
Permanent damage may occur if any of these limits are exceeded.				

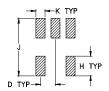
Pin Connections

PRIMARY DOT	6
PRIMARY	4
SECONDARY DOT	3
SECONDARY	1
SECONDARY CT	2

Outline Drawing AT224-3



PCB Land Pattern

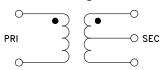


Suggested Layout, Tolerance to be within ±002

Outline Dimensions (inch)

F	Е	D	С	В	Α
.025	.030	.050	.150	.150	.150
0.64	0.76	1.27	3.81	3.81	3.81
wt		K	J	Н	G
grams		.030	.190	.065	.028
0.10		0.76	4.83	1.65	0.71

Config. A



Features

- suitable for tin/lead and RoHs solder systems
- good return loss
- wideband, 200 to 1400 MHz
- aqueous washable

Applications

- push-pull amplifiers
- impedance matching

TC4-14G2+



Generic photo used for illustration purposes only

CASE STYLE: AT224-3

+RoHS Compliant

The +Suffix identifies RoHS Compliance. See our web site for RoHS Compliance methodologies and qualifications



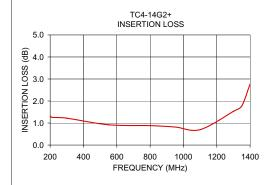
Transformer Electrical Specifications

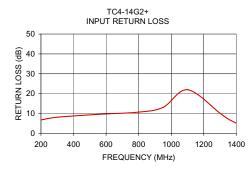
Ω RATIO (Secondary/Primary)	FREQUENCY (MHz)	INSERTION LOSS*		
		MHz	MHz	MHz
4	200-1400	200-1400	300-1300	800-1100

^{*} Insertion Loss is referenced to mid-band loss, 0.7 dB typ.

Typical Performance Data

FREQUENCY (MHz)	INSERTION LOSS (dB)	INPUT R. LOSS (dB)	
200.00	1.33	6.74	
210.00	1.26	6.88	
300.00	1.22	8.07	
550.00	0.92	9.54	
800.00	0.88	10.68	
950.00	0.82	13.05	
1100.00	0.70	21.93	
1300.00	1.53	10.04	
1350.00	1.77	7.15	
1400.00	2.77	5.05	





- A. Performance and quality attributes and conditions not expressly stated in this specification document are intended to be excluded and do not form a part of this specification document.

 B. Electrical specifications and performance data contained in this specification document are based on Mini-Circuit's applicable established test performance criteria and measurement instructions.

 C. The parts covered by this specification document are subject to Mini-Circuits standard limited warranty and terms and conditions (collectively, "Standard Terms"); Purchasers of this part are entitled to the rights and benefits contained therein. For a full statement of the Standard Terms and the exclusive rights and remedies thereunder, please visit Mini-Circuits' website at www.minicircuits.com/MCLStore/terms.jsp