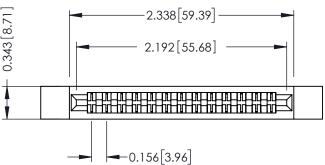
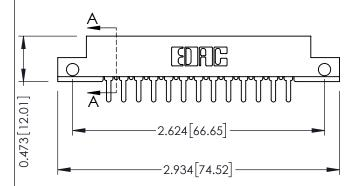
Mounting Option Contact Detail

.128 (3.25) Dia. Side Mounting Holes PC Tail .046x.013(1.17x0.33) - Tail LG=.213(5.41)

.156 [3.96] Contact Spacing x .200 [5.08] Row Spacing





See Accompanying Pages for:

- Contact Bend Details
- Mounting Options

THIS IS A C.A.D. GENERATED DRAWING



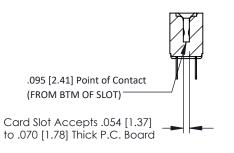
ISSUE NUMBER

ORIGINAL

SECTION A-A

307 ENG MASTER
DATE: AUG. 11/09

SHEET 1 OF 3



J.LEE

307 Assembly

NTS

307 / 357 Card Edge Connector Part Number: 307-026-520-212) <i>F</i>
		2
EDAC INC	THESE DRAWINGS AND SPECIFICATIONS S	
TORONTO, ONTAF	SHALL NOT BE REPRODUCED,OR COPIED OR USED AS THE BASIS FOR THE) [
YOUR CONNECTION TO QUALITY & SERV	MANUFACTURE OR SALE OF APPARATUS	
TOUR CONNECTION TO QUALITY & SERV	TCE WITHOUT WRITTEN PERMISSION.	



