Mounting Option .156 (3.96) Dia. Mounting Holes **Contact Detail**

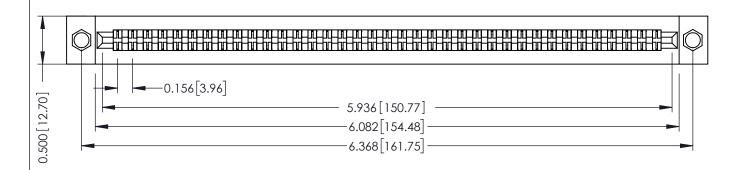
Extender Board Bend (Code 422 Contacts) .156 [3.96] Contact Spacing x .200 [5.08] Row Spacing

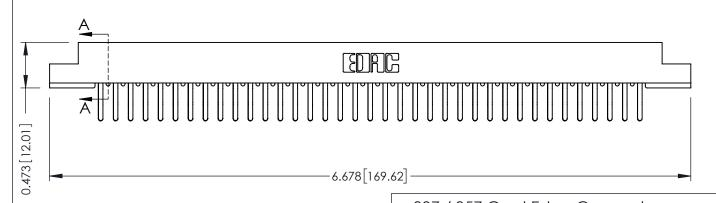
THIS IS A C.A.D. GENERATED DRAWING DO NOT MAKE MANUAL REVISIONS TO MASTER.



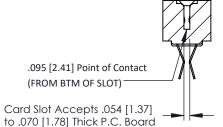
ISSUE NUMBER

ORIGINAL





SECTION A-A



ACAD REFERENCE NO.

307 / 357 Card Edge Connector Part Number: 357-074-460-204

YOUR CONNECTION TO QUALITY & SERVICE

EDAC INC TORONTO, ONTARIO CANADA

THESE DRAWINGS AND SPECIFICATIONS ARE THE PROPERTY OF EDAC INC.,AND SHALL NOT BE REPRODUCED, OR COPIED OR USED AS THE BASIS FOR THE MANUFACTURE OR SALE OF APPARATUS WITHOUT WRITTEN PERMISSION.

DRAWN: DATE: AUG. 11/09 J.LEE CHECKED: DATE: SCALE: SHEET 1 OF 3 DRAWING NUMBER **ISSUE**

307 Assembly

307 ENG MASTER

See Accompanying Pages for:

- **Contact Bend Details**
- **Mounting Options**



