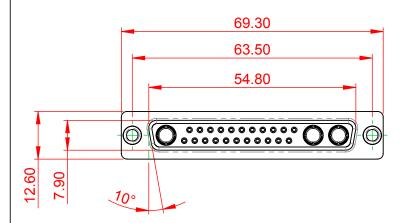
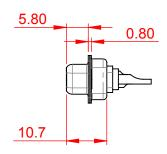
TOLERANCE UNLESS OTHERWISE SPECIFIED .X ±0.25 .XX ±0.13 .XXX ±0.05

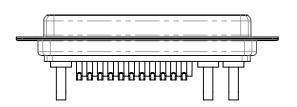
THIS IS A C.A.D. GENERATED DRAWING DO NOT MAKE MANUAL REVISIONS TO MASTER.



ISSUE NUMBER **ORIGINAL**







NOTES:

MATERIAL:

HOUSING: THERMOPLASTIC POLYESTER, UL94V-0

SHELL: STEEL, Sn or Ni PLATED

CONTACT: COPPER ALLOY SEE ORDERING GUIDE FOR PLATING

OPERATING TEMPERATURE: -55°C ~ 125°C

SIGNAL CONTACT CURRENT RATING: 5A PER CONTACT

SIGNAL CONTACT RESISTANCE: 10mΩ MAX. INSULATOR RESISTANCE: $5000M\Omega$ min.

DIELECTRIC

WITHSTANDING VOLTAGE: 1000V AC rms

COMBINATION D-SUB



EDAC INC TORONTO, ONTARIO CANADA

THESE DRAWINGS AND SPECIFICATIONS ARE THE PROPERTY OF EDAC INC..AND SHALL NOT BE REPRODUCED,OR COPIED OR USED AS THE BASIS FOR THE MANUFACTURE OR SALE OF APPARATUS WITHOUT WRITTEN PERMISSION.

| | SW REFERENCE NO.: 628 C | COMBO ASSEMBLY | | | | |
|--|--------------------------------|--------------------|--|--|--|--|
| | DRAWN: C.B | DATE: JAN. 01/2019 | | | | |
| | CHECKED: | DATE: | | | | |
| | SCALE: (IN C.A.D. 1:1) | SHEET 1 OF 4 | | | | |
| | DDAMINO NUMBER COO OF WOOD 4T4 | | | | | |

DRAWING NUMBER: 628-25W3622-1T1 ISSUE PART NUMBER: 628-25W3622-1T1



TOLERANCE UNLESS OTHERWISE SPECIFIED

.X ±0.25 .XX ±0.13 .XXX ±0.05

THIS IS A C.A.D. GENERATED DRAWING DO NOT MAKE MANUAL REVISIONS TO MASTER.



ISSUE NUMBER (1) **ORIGINAL**

00 2W2

(COO) o 2WK2

0.00

5W1

000)0 3W3

0000) 0 lοſ 3WK3

0...0 7W2

(...0...)

11W1

000000 5W5

0000 9W4

000::::0

13W3

0......0 17W2

o(::::::0:::::: 21W1

000000:::

000:::::000

17W5

00000000 8W8

00********* 25W3

13W6

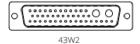
O :::::::::::: O 27W2

0000000

21W4

00000000 24W7







47W1

COMBINATION D-SUB

YOUR CONNECTION TO QUALITY & SERVICE

EDAC INC TORONTO, ONTARIO CANADA

THESE DRAWINGS AND SPECIFICATIONS ARE THE PROPERTY OF EDAC INC..AND SHALL NOT BE REPRODUCED,OR COPIED OR USED AS THE BASIS FOR THE MANUFACTURE OR SALE OF APPARATUS WITHOUT WRITTEN PERMISSION.

| SW REFERENCE NO.: 628 COMBO ASSEMBLY | | | | | |
|--------------------------------------|----------|---------|------|-------|-------|
| DRAWN: C.B | | DATE: | JAN. | 01/20 | 19 |
| CHECKED: | | DATE: | | | |
| SCALE: N.T.S | | SHEET | 2 | OF | 6 |
| DRAWING NUMBER: | 628-25W3 | 3622-1T | 1 | | ISSUE |

628-25W3622-1T1

COO COMPO ACCEMBLY

OW BEFEBENOE NO

PART NUMBER:

COMPLIANT

TOLERANCE UNLESS OTHERWISE SPECIFIED .X ±0.25 .XX ±0.13

.XXX ±0.05

THIS IS A C.A.D. GENERATED DRAWING DO NOT MAKE MANUAL REVISIONS TO MASTER.



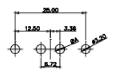
ISSUE NUMBER ORIGINAL

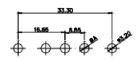
2W2 / 2WK2

3W3 / 3WK3

5W1 Male/Female

24W7 Male/Female

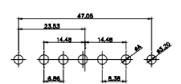








5W5 Male



8W8 Male



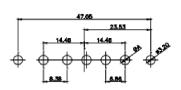
7W2 Male/Female



21W4 Male/Female



5W5 Female

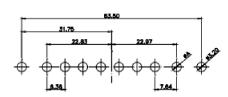


THIS SERIES FULLY CONFORMS TO

THE EUROPEAN UNION DIRECTIVES

2011/65/EU FOR RoHS COMPLIANCY.

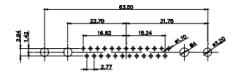
8W8 Female



11W1 Male/Female

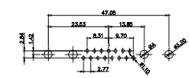


27W2 Male/Female

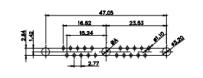


17W2 Male/Female





21W1 Male/Female



COMBINATION D-SUB



EDAC INC CANADA

THESE DRAWINGS AND SPECIFICATIONS ARE THE PROPERTY OF EDAC INC.,AND OR USED AS THE BASIS FOR THE MANUFACTURE OR SALE OF APPARATUS

| SW REFERENCE NO.: | 628 C | 28 COMBO ASSEMBLY | | | | |
|-------------------|----------|-------------------|------|-------|------|---|
| DRAWN: C.B | | DATE: | JAN. | 01/20 | 19 | |
| CHECKED: | | DATE: | | | | |
| SCALE: N.T.S | | SHEET | 3 | OF | 4 | |
| DRAWING NUMBER: | 628-25W3 | 3622-1T | 1 | | ISSU | E |

TORONTO, ONTARIO SHALL NOT BE REPRODUCED,OR COPIED YOUR CONNECTION TO QUALITY & SERVICE PART NUMBER: 628-25W3622-1T1 WITHOUT WRITTEN PERMISSION.



THIS IS A C.A.D. GENERATED DRAWING DO NOT MAKE MANUAL REVISIONS TO MASTER.

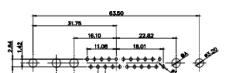


ISSUE NUMBER
ORIGINAL (

9W4 Male







9W4 Female



25W3 Female



13W3 Male



36W4 Male



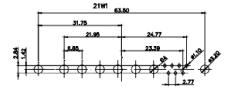
13W3 Female



36W4 Female



13W6 Male



43W2 Male



13W6 Female



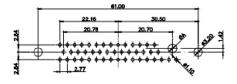
43W2 Female



17W5 Male



47W1 Male



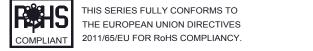
17W5 Female



47W1 Female



COMBINATION D-SUB



EDAC INC
TORONTO, ONTARIO
CANADA
YOUR CONNECTION TO QUALITY & SERVICE

EDAC INC
TORONTO, ONTARIO
CANADA
CANADA
CHALLY & SERVICE

THESE DRAWING
ARE THE PROPE
SHALL NOT BE R
OR USED AS THE
MANUFACTURE

THESE DRAWINGS AND SPECIFICATIONS ARE THE PROPERTY OF EDAC INC.,AND SHALL NOT BE REPRODUCED,OR COPIED OR USED AS THE BASIS FOR THE MANUFACTURE OR SALE OF APPARATUS WITHOUT WRITTEN PERMISSION.

| SW REFERENCE NO.: | 628 C | 628 COMBO ASSEMBLY | | | |
|-------------------|--------------------|--------------------|------|-------|--------|
| DRAWN: C.B | | DATE: | JAN. | 01/20 | 19 |
| CHECKED: | | DATE: | | | |
| SCALE: N.T.S | | SHEET | 4 | OF | 4 |
| DDAWING NI IMBED: | 2· 628-25W3622-1T1 | | | | ISSLIE |

 DRAWING NUMBER:
 628-25W3622-1T1
 ISSUE

 PART NUMBER:
 628-25W3622-1T1
 1