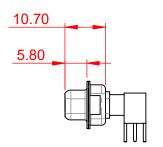


| TOLERANCE<br>UNLESS OTHERWISE<br>SPECIFIED |       |  |  |
|--|-------|--|--|
| .X   | ±0.25 |  |  |
| .XX  | ±0.13 |  |  |
| .XXX                                       | ±0.05 |  |  |

THIS IS A C.A.D. GENERATED DRAWING DO NOT MAKE MANUAL REVISIONS TO MASTER.



ISSUE NUMBER ORIGINAL



NOTES:

MATERIAL:

**HOUSING:** THERMOPLASTIC POLYESTER, UL94V-0

SHELL: STEEL, NICKEL PLATED

CONTACT: COPPER ALLOY, 30µ GOLD PLATED

**OPERATING TEMPERATURE:** -55°C ~ 125°C

POWER/CO-AX CONTACT RATING: 75Ω (IMPEDANCE)

(IF PRESENT)

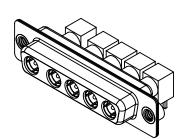
SIGNAL CONTACT CURRENT RATING: 5A PER CONTACT

SIGNAL CONTACT RESISTANCE:  $10m\Omega$  MAX.

**INSULATOR RESISTANCE:** 5000MΩ min.

**DIELECTRIC** 

WITHSTANDING VOLTAGE: 1000V AC rms







EDAC INC TORONTO, ONTARIO CANADA

THESE DRAWINGS AND SPECIFICATIONS ARE THE PROPERTY OF EDAC INC..AND SHALL NOT BE REPRODUCED, OR COPIED OR USED AS THE BASIS FOR THE MANUFACTURE OR SALE OF APPARATUS WITHOUT WRITTEN PERMISSION.

| SW REFERENCE NO.: 630 COMBO ASSEMBLY |                  |       |  |  |  |
|--------------------------------------|------------------|-------|--|--|--|
| DRAWN: C.B                           | DATE: JAN. 01/20 | 19    |  |  |  |
| CHECKED:                             | DATE:            |       |  |  |  |
| SCALE: (IN C.A.D. 1:1)               | SHEET 1 OF       | 2     |  |  |  |
| DRAWING NUMBER: 630-5W5-             | 640-7NA          | ISSUE |  |  |  |

630-5W5-640-7NA

PART NUMBER:



94

THIS SERIES FULLY CONFORMS TO THE EUROPEAN UNION DIRECTIVES 2011/65/EU FOR RoHS COMPLIANCY.

TOLERANCE UNLESS OTHERWISE SPECIFIED

.X ±0.25 .XX ±0.13 .XXX ±0.05

THIS IS A C.A.D. GENERATED DRAWING DO NOT MAKE MANUAL REVISIONS TO MASTER.



ISSUE NUMBER (1) **ORIGINAL** 

00 2W2

2WK2

o€:

5W1

00000 3W3







00000 5W5

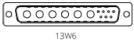




13W3









17W5










21W4









43W2

47W1

## **COMBINATION D-SUB**



EDAC INC TORONTO, ONTARIO CANADA

THESE DRAWINGS AND SPECIFICATIONS ARE THE PROPERTY OF EDAC INC..AND SHALL NOT BE REPRODUCED,OR COPIED OR USED AS THE BASIS FOR THE MANUFACTURE OR SALE OF APPARATUS WITHOUT WRITTEN PERMISSION.

|   | SW REFERENCE NO.: 630 COMBO ASSEMBLY |  |       |      |       |    |  |
|---|--------------------------------------|--|-------|------|-------|----|--|
|   | DRAWN: C.B                           |  | DATE: | JAN. | 01/20 | 19 |  |
|   | CHECKED:                             |  | DATE: |      |       |    |  |
|   | SCALE: N.T.S                         |  | SHEET | 2    | OF    | 2  |  |
| ) | DRAWING NUMBER: 630-5W5-640-7NA      |  | ISSUE | =    |       |    |  |

630-5W5-640-7NA

PART NUMBER: