

ABRACON Engineering/Process Change Notice

ECN/PCN No.: 3522

For Manufacturer								
Product Description: Thru-Hole	Abracon Part Number / Part Series: AFC10.7M							
Affected Revision: 06/25/2018	New Revision: EOL	Application:	☐ Safety ☑ Non-Safety					
Prior to Change:			<u> </u>					
https://abracon.com/Filters/AFC107M.pdf								
After Change:								
EOL								
Cause/Reason for Change:								
Production will be discontinued								
Change Plan								
Effective Date: Immediate	Additional Remarks:							
Change Declaration:								
Issued Date: 4/22/20								
For Abracon EOL only								
Last Time Buy (if applicable): 9/15/2020		mber / Part Series: None						
Additional Approval:	Additional Approval:	Additional Approval:						
	Customer Approval (If Applicable	2)						
Qualification Status:	□ Approved □ Not accepted		io voloppod					
Note: It is considered approved if ther Customer Part Number:	Customer Project		is released.					
customer Part Number.	Customer Projec	ι.						
Company Name:	Company Representative:	Representative Sig	nature:					
Customer Remarks:		1						

Form #7020 Rev. D Effective: 02/11/2020 Page 1 of 1

10.7MHz CERAMIC FILTER

AFC10.7M

Pb in ceramic (exempt per RoHS 2002/95/EC Annex (7)). | Compliant

RoHS



FEATURES:

- Small size, Light weight
- Low loss/High attenuation option available
- Low cost thru hole pacakge

APPLICATIONS:

- FM receivers
- Digital transmission systems
- Communications applications

STANDARD SPECIFICATIONS:

MAXIMUM RATINGS

Item	Requirement		
Withstanding Voltage(V)	50(DC, 1min)		
Insulation Resistance Ri (MΩ) min.	100(10V, 1min)		
Operating temperature	-40°C ~ +85°C		
Storage temperature	-40°C ~ +85°C		

ELECTRICAL CHARACTERISTICS

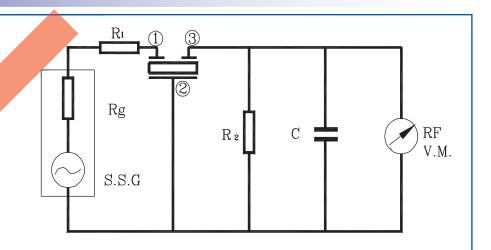
Part Number	3dB Bandwidth (kHz)	20 dB Bandwidth (kHz) max.	Insertion Loss (dB)max	Spurious Attenuation 9-12MHz dB min	Input/Output Impedance (Ω)	Special design
AFC10.7MC35	180 ± 40	470	3.5±2.0	35	330	Low-Loss
AFC10.7MJ45	150 ± 40	360	5.5±2.0	35	330	Wide/ Narrow
AFC10.7MW110	110 ± 30	350	10.0	30	330	Bandwidth

TEST CIRCUIT

Test conditions:

Parts shall be tested under the condition (Temp.: 20± 15°C, Humidity: 65±20% R.H.) unless the standard condition (Temp.: 25±2°C, Humidity: 65±5% R.H.) is regulated to measure

Rg+R1=R2= Input/Output Impedance (Ω) C=10pF (Including stray capacitance and capacitance of RF voltagemeter)





5101 Hidden Creek Lane Spicewood TX 78669

www.abracon.com

ABRACON IS ISO9001-2015 **CERTIFIED**

REVISED: 06.25.2018

Phone: 512-371-6159 | Fax: 512-351-8858 For terms and conditions of sale please visit:

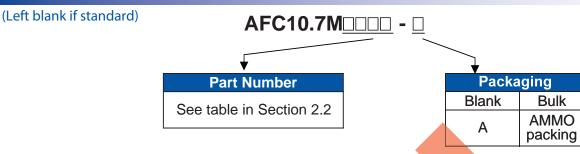
10.7MHz CERAMIC FILTER

AFC10.7M

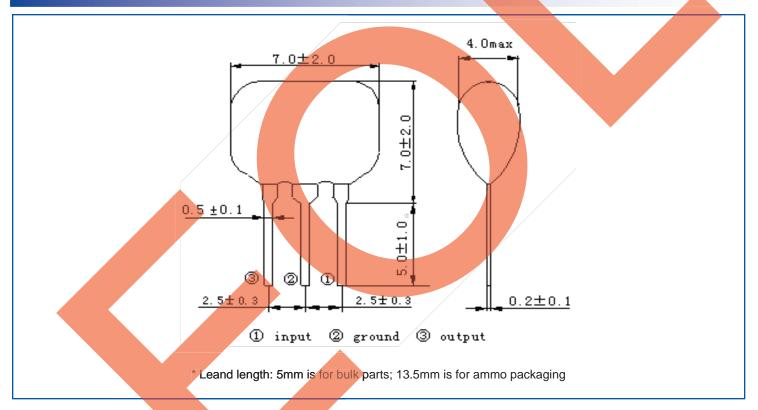
Pb in ceramic (exempt per RoHS 2002/95/EC Annex (7)).



OPTIONS AND PART IDENTIFICATION



OUTLINE DIMENTSIONS:





REVISED: 06.25.2018