Mounting Option
.128 (3.25) Dia. Mounting Holes

Contact Detail

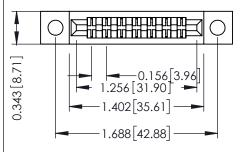
Extender Board Bend (Code 420 Contacts)
.156 [3.96] Contact Spacing x .200 [5.08] Row Spacing

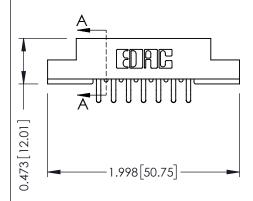
THIS IS A C.A.D. GENERATED DRAWING DO NOT MAKE MANUAL REVISIONS TO MAS

ER.

ISSUE NUMBER

ORIGINAL





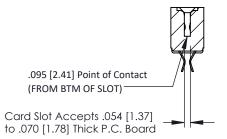
See Accompanying Pages for:

- Contact Bend Details
- Mounting Options

SECTION A-A

307 ENG MASTER
DATE: AUG. 11/09

SHEET 1 OF 3



J.LEE

307 Assembly

NTS

307 / 357 Card Edge Connector			ACAD R
•			DRAWN:
Part Number: 307-014-456-202			CHECKE
	EDAC INC	THESE DRAWINGS AND SPECIFICATIONS ARE THE PROPERTY OF EDAC INC.,AND SHALL NOT BE REPRODUCED,OR COPIED OR USED AS THE BASIS FOR THE MANUFACTURE OR SALE OF APPARATUS	SCALE:
	TORONTO, ONTARIO CANADA		DRAWING
COLIR CONNECTION TO	CHALLLY & SERVICE	WITHOUT WRITTEN DERMISSION	1



