Mounting Option
M3-0.5 Metric Threaded Inserts

**Contact Detail** 

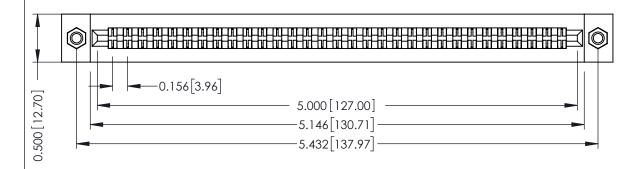
Extender Board Bend (Code 520 Contacts)

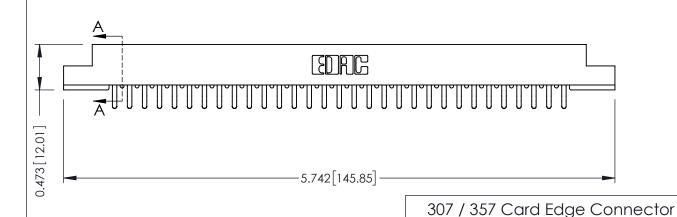
.156 [3.96] Contact Spacing x .200 [5.08] Row Spacing

THIS IS A C.A.D. GENERATED DRAWING

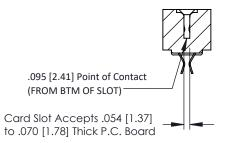
\_\_\_\_

ORIGINAL





## **SECTION A-A**



Part Number: 357-062-556-207

EDAC INC

TORONTO, ONTARIO SHALL NOT BE SHALL NOT SHALL NOT WITHOUT WRITTED WITHOUT WRITTED SHALL NOT SHALL

THESE DRAWINGS AND SPECIFICATIONS ARE THE PROPERTY OF EDAG INC.AND SHALL NOT BE REPRODUCED, OR COPIE OR USED AS THE BASIS FOR THE MANUFACTURE OR SALE OF APPARATUS WITHOUT WRITTEN PERMISSION.

DRAWN: J.LEE DATE: AUG. 11/09
CHECKED: DATE:
SCALE: NTS SHEET 1 OF 3
DRAWING NUMBER ISSUE

AWING NUMBER ISSUE 307 Assembly 1

307 ENG MASTER

## **See Accompanying Pages for:**

- Contact Bend Details
- Mounting Options



