3VA5215-0BB32-0AA0

Data sheet



molded case switch 3VA5 UL frame 250 max. sh-circ breaking capacity 65kA @ 480 V 3-pole, line protection MCS110, ln=150A without overload protection self-protection li=16 x ln nut keeper kit on both sides

Model				
product brand name	SENTRON			
product designation	Molded-case circuit breaker			
product designation / according to UL file	HFAS			
Product version	Molded case switch			
design of the load switch / according to UL 489 / Heating, Air Conditioning, and Refrigeration circuit breaker (HACR Type)	Yes			
design of the load switch / according to UL 489 / High- Intensity-Discharge circuit breaker (HID Type)	No			
design of the load switch / according to UL 489 / Switching Duty circuit breaker (SWD Type)	No			
design of the overcurrent release	MCS110			
protection function of the overcurrent release				
number of poles	3			
General technical data				
rated insulation voltage Ui	800 V			
Max. rated operational voltage Ue with DC	750 V			
operating voltage / at AC / rated value	690 V			
power loss [W] / maximum	19.6 W			
Active power loss / for rated value of the current / at AC / in hot operating state / per pole	6.53 W			
mechanical service life (switching cycles) / typical	20 000			
Electrical endurance (switching cycles) / at AC-1 / at 380/415 V 50/60 Hz	8 000			
Electrical endurance (switching cycles) / at AC-1 / at 690 V 50/60 Hz	4 000			
electrical endurance (switching cycles) / at 480 V	8 000			
electrical endurance (switching cycles) / at 600 V	4 000			
Neutral conductors / upgradeable/retrofittable	No			
ground-fault monitoring version	without			
product function				
 communication function 	No			
other measurement function	No			
Net Weight	2.2 kg			
Current				
marking / according to UL 489 / 100%-rated breaker	No			
operational current				
● at 40 °C	150 A			
● at 45 °C	150 A			
● at 50 °C	150 A			

-4.55.90	450 4		
• at 55 °C	150 A		
• at 60 °C	150 A		
at 65 °C at 70 °C	150 A 150 A		
Switching capacity according to IEC 60947	150 A		
design of short-circuit protection	For switching power values	in DC networks, see the	2 3 V A molded case
design of short-circuit protection	circuit breaker device manua in the last chapter		
Adjustable parameters			
Ground fault protection / tripping switchable / I2t=ON/OFF	No		
Mechanical Design			
height [in]	7.28 in		
Height	185 mm		
width [in]	4.13 in		
Width	105 mm		
depth [in]	3.27 in		
depth	83 mm		
Connections			
arrangement of electrical connectors / for main current circuit	Front connection		
type of electrical connection / for main current circuit	nut keeper kit on both ends		
Type of connectable conductor cross-section, connection screw, width x thickness , min.	13 x 1 mm		
Type of connectable conductor cross-section, connection screw, width x thickness , max.	25 x 8 mm		
design of the surface / of the connections / on the bottom of the switch (N, 2, 4, 6)	silver		
Auxiliary circuit			
product component			
 undervoltage release 	No		
voltage trigger	No		
trip indicator	No		
number of CO contacts / for auxiliary contacts	0		
Accessories			
product extension / optional / motor drive	Yes		
Environmental conditions			
protection class IP / on the front	IP40		
ambient temperature			
during operation / minimum	-25 °C		
during operation / maximum	70 °C		
 during storage / minimum 	-40 °C		
 during storage / maximum 	80 °C		
Certificates			
reference code / according to IEC 81346-2	Q		
certificate of suitability / as approval for NAVAL (no combat vessels) / supplement SB	Yes		
General Product Approval		EMC	Declaration of Conformity



Confirmation









Declaration	of
Conformity	

Marine / Shipping

other





Information- and Downloadcenter (Catalogs, Brochures,...)

http://www.siemens.com/lowvoltage/catalogs

Industry Mall (Online ordering system)

https://mall.industry.siemens.com/mall/en/en/Catalog/product?mlfb=3VA5215-0BB32-0AA0

 $Service \& Support \ (Manuals, \ Certificates, \ Characteristics, \ FAQs, ...)$

https://support.industry.siemens.com/cs/ww/en/ps/3VA5215-0BB32-0AA0

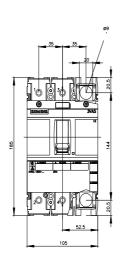
Image database (product images, 2D dimension drawings, 3D models, device circuit diagrams, ...) http://www.automation.siemens.com/bilddb/cax_en.aspx?mlfb=3VA5215-0BB32-0AA0

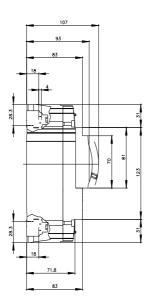
CAx-Online-Generator

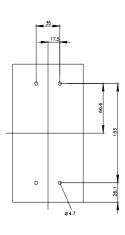
http://www.siemens.com/cax

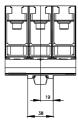
Tender specifications

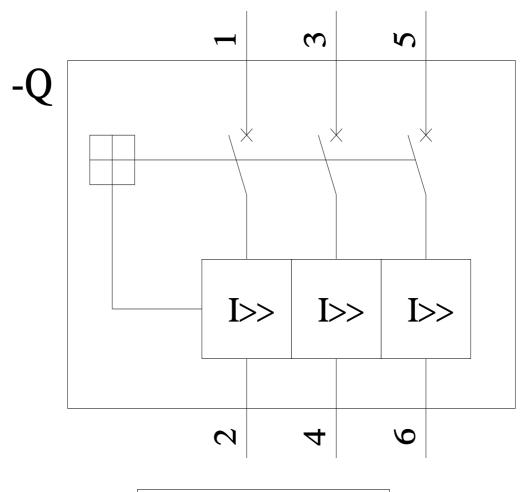
http://www.siemens.com/specifications

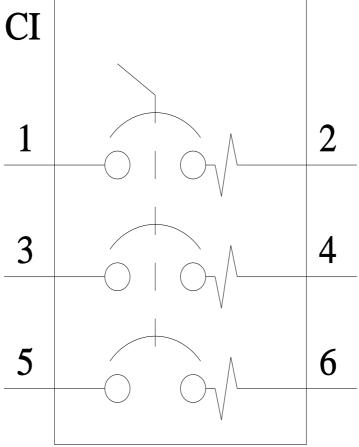












last modified: 7/15/2022 🖸