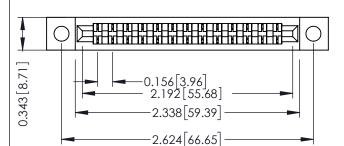
Mounting Option
.128 (3.25) Dia. Mounting Holes

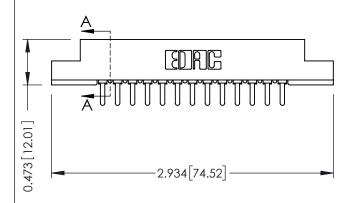
**Contact Detail** 

PC Tail .046x.014(1.17x0.36) - Tail LG=.213(5.41) .156 [3.96] Contact Spacing x .200 [5.08] Row Spacing THIS IS A C.A.D. GENERATED DRAWING DO NOT MAKE MANUAL REVISIONS TO MASTER.



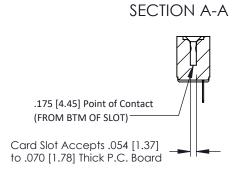
ISSUE NUMBER
ORIGINAL





## **See Accompanying Pages for:**

- Contact Bend Details
- Mounting Options



ACAD REFERENCE NO.

J.LEE

DRAWN:

Part Number: 357-013-421-102

EDAC INC
TORONTO, ONTARIO
OR
OR

YOUR CONNECTION TO QUALITY & SERVICE

307 / 357 Card Edge Connector

THESE DRAWINGS AND SPECIFICATIONS
ARE THE PROPERTY OF EDAC INC., AND
SHALL NOT BE REPRODUCED, OR COPIED
OR USED AS THE BASIS FOR THE
MANUFACTURE OR SALE OF APPARATUS
WITHOUT WRITTEN PERMISSION.

	CHECKED:	DATE:	
	SCALE: NTS	SHEET	1 <b>OF</b> 3
	DRAWING NUMBER		ISSUE
	307 Assembly		1
_			

307 ENG MASTER

DATE: AUG. 11/09



