

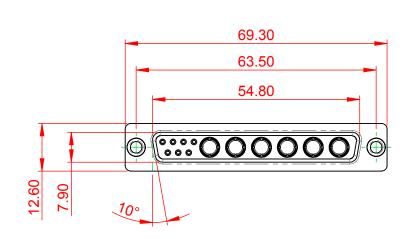
THIS IS A C.A.D. GENERATED DRAWING DO NOT MAKE MANUAL REVISIONS TO MASTER.

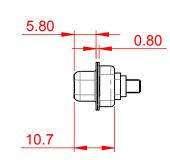
| \square |
|-----------|
| |

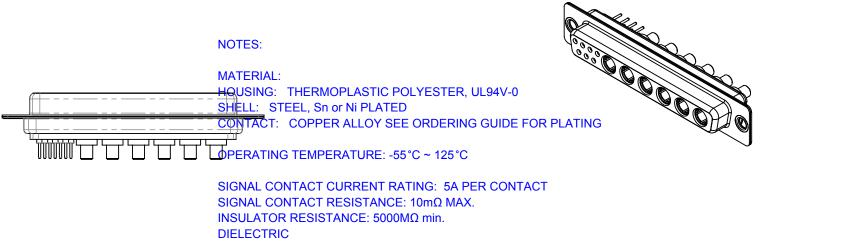
ISSUE NUMBER

ORIGINAL

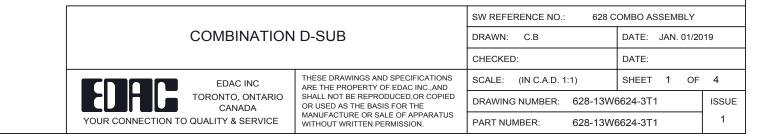
(1)





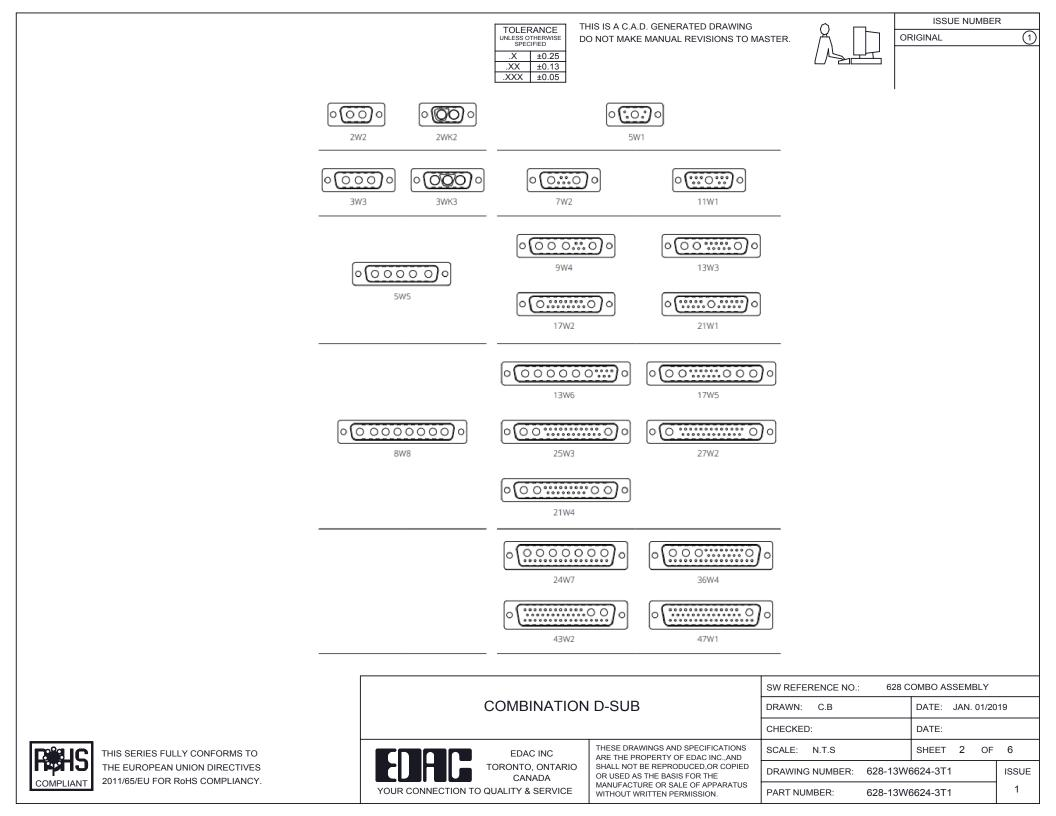


WITHSTANDING VOLTAGE: 1000V AC rms





THIS SERIES FULLY CONFORMS TO THE EUROPEAN UNION DIRECTIVES 2011/65/EU FOR RoHS COMPLIANCY.



THIS IS A C.A.D. GENERATED DRAWING TOLERANCE UNLESS OTHERWISE SPECIFIED DO NOT MAKE MANUAL REVISIONS TO MASTER. .X ±0.25 .XX ±0.13 .XXX ±0.05



(1)



5W5 Male

5W5 Female

23.53

3W3 / 3WK3

8W8 Male

63.50

5W1 Male/Female

7W2 Male/Female





21W4 Male/Female



ale/Female

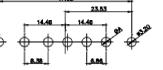


lale/Female

16.6

| | | | × 2 + 1.30 + 1. | | H 27 |
|---|---|--------|--|---------|--------------|
| | | 11W1 N | /ale/Female | | 27W2 Mal |
| 47.05 - 23.53 - 14.49 - 14.49 - 90 - 97 - | 8W8 Female 31.75 22.83 22.97 4 4 4 4 4 4 4 4 4 4 | | 33.30 18.65 9.70 8.31 9.70 8.31 9.70 8.31 9.70 | | ## # # |
| 1 | termet termet | 17W2 N | /lale/Female | | 21W1 Mal |
| CURRENT RATINO 10A / 2.2 20A / 3.3 30A / 3.7 40A / 4.2 | G / ØA | ¥7 | 47.05 23.63 | | 784 140 |
| | | | | SW REFE | RENCE NO.: |
| | COMBINATION D-SUB | | DRAWN: | C.B | |
| | | | | CHECKED | D: |
| ERIES FULLY CONFORMS TO | EDAC | | THESE DRAWINGS AND SPECIFICATIONS | SCALE: | N.T.S |

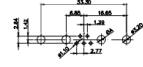






THIS SERIES FULLY CONFORMS TO THE EUROPEAN UNION DIRECTIVES 2011/65/EU FOR RoHS COMPLIANCY.

| COMBINATION D-SUB | | SW REFERENCE NO.: 628 COMBO ASSEMBLY | | | |
|--------------------------------------|--|--------------------------------------|--------------------|-------|--|
| | | DRAWN: C.B | DATE: JAN. 01/2019 | | |
| | | CHECKED: | DATE: | | |
| EDAC INC | THESE DRAWINGS AND SPECIFICATIONS ARE THE PROPERTY OF EDAC INC.,AND | SCALE: N.T.S | SHEET 3 OF | 4 | |
| TORONTO, ONTARIO CANADA | SHALL NOT BE REPRODUCED, OR COPIED OR USED AS THE BASIS FOR THE | DRAWING NUMBER: 628-13W | /6624-3T1 | ISSUE | |
| YOUR CONNECTION TO QUALITY & SERVICE | MANUFACTURE OR SALE OF APPARATUS WITHOUT WRITTEN PERMISSION. | PART NUMBER: 628-13W | /6624-3T1 | 1 | |



 TOLERANCE
 THIS IS A C.A.D. GENERATED DRAWING

 UNLESS OTHERWISE
 DO NOT MAKE MANUAL REVISIONS TO MASTER.

 .X
 ±0.25





9W4 Male



25W3 Male



47.00 23.53 23.53 47.00 9.70 14.51 9.32 14.51 9.32 14.51 9.70 14.51 9.70 14.51 9.70 14.51 9.70 9.



36W4 Female



13W3 Male





51.00 30.50 13.72 16.62 5.74 15.24 1





13W6 Male



43W2 Male



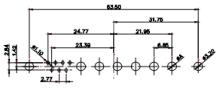


17W5 Female

.XX ±0.13 .XXX ±0.05

9W4 Female

13W3 Female



43W2 Female

47W1 Female

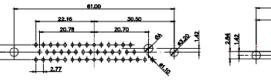


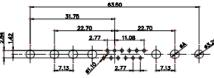
17W5 Male

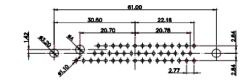
COMPLIANT











| | | | SW REFERENCE NO.: 628 COMBO ASSEMBLY | | |
|---|--|--|--------------------------------------|------------|-------|
| | COMBINATION | DRAWN: C.B | DATE: JAN. 01/20 |)19 | |
| | | | CHECKED: | DATE: | |
| THIS SERIES FULLY CONFORMS TO THE EUROPEAN UNION DIRECTIVES 2011/65/EU FOR RoHS COMPLIANCY. | EDAC INC TORONTO, ONTARIO CANADA YOUR CONNECTION TO QUALITY & SERVICE | THESE DRAWINGS AND SPECIFICATIONS ARE THE PROPERTY OF EDAC INC.,AND SHALL NOT BE REPRODUCED,OR COPIED OR USED AS THE BASIS FOR THE MANUFACTURE OR SALE OF APPARATUS WITHOUT WRITTEN PERMISSION. | SCALE: N.T.S | SHEET 4 OF | 4 |
| | | | DRAWING NUMBER: 628-13W | 6624-3T1 | ISSUE |
| | | | PART NUMBER: 628-13W | 6624-3T1 | 1 |