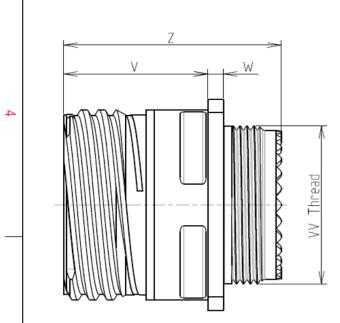
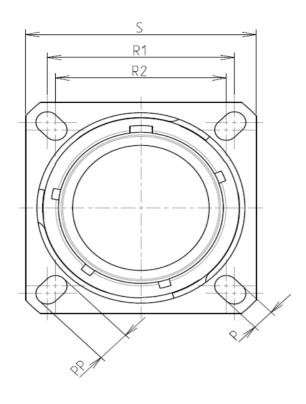
T	۵	нт – – – – – – – – – – – – – – – – – – –	m	0







LAYOUT SHOWN AS

Keying Shown as example

CHARACTERISTIC	5
----------------	---

BASIC SERIES:

SHELL SIZE : 17

PLATING : S = Nickel

Н

SHELL TYPE : Square Flange Receptacle

CONTACT TYPE : Standard Crimp Contact

ယ

 \sim

-Standard : Based on MIL-DTL-38999 Series III

-Shell Material : Stainless Steel -Shell Plating : Nickel -Insulator : Thermoplastic -Contacts : Copper Alloy : Silicon Elastomer -Seals & Grommet -Contact Plating : Gold over copper Alloy 0.8µm minimum -Durability : 500 Mating cycles -Delivered with Souriau contacts and Accessories -Temperature Range : -65°C to +200°C -Salt Spray : 500 hours -Mass : 71.89 g ± 10%

8D 0

G

17

S

08

S

F

D

Connector dimension			
Dim	Nominal		
Р	3.25±0.2		
PP	4.93±0.2		
R1	26.97		
R2	24.61		
S	33.3±0.3		
V	20.83+0/-1.25		
W	2.1/2.5		
Z	31.5 Max		
VV THREAD	M25x1-6g		

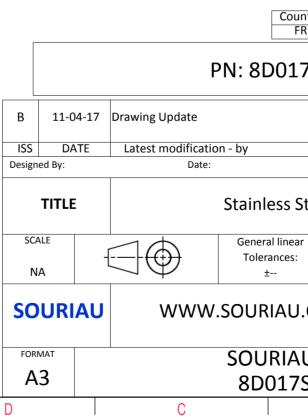
ORIENTATION : D

CONTACT LAYOUT : 17-08

CONTACT TYPE : SOCKET(500 Matings)

Е

SOURIAU shall not be liable for due to a use of the Products the Specifications issued by either (professional recommend



	Φ		А		
					4
AS EXA	AMPLE				3
s which er of t indation untry FR	non-conformit ch does not co he Parties or t on, technical n Jurisc	mply with by a third part			2
	1			MOD N°	
Stee	CUSTOMER DRAWING teel Receptacle 8D series NPRDS / PROJECT				
		8	59		1
	.COM This document is the property of SOURIAU it must not be reproduced or communicated without permission				
	DRG N°			SHEET	
50	8SD-C	1		1/2	J
	В		А		

		G	нт —	m		O	
		Contact Layout					Panel Cutor
4	-x ($ \begin{array}{c} \bullet^{+Y} \\ \oplus^{A} \\ \oplus^{B} \\ \oplus^{\oplus} \\ \oplus^{\oplus} \\ \oplus^{\oplus} \\ \oplus^{\oplus} \\ \oplus^{\oplus} \\ \oplus^{\oplus} \\ \oplus^{O} \\ \oplus^{O}$			λ Σ	SQUARE FLANGE RECEPTACLE (TYPE REAR MOUNTING	0)
	Conta position A B C C	(mm) (mm) +.000 (0.00) +.236 (5.99) +.128 (3.25) +.086 (2.18) +.230 (5.84)078 (1.98) +.094 (2.39)216 (5.49)			4	Max. thickness panel for receptad	ØT ðA cle: Type 0: front mo
ယ	size no. co	230 (5.84)078 (1.98) 128 (3.25) +.086 (2.18)					Dim ØA ØAA R1 ØT
	_					SOURIAU shall not due to a use of t the Specifications issu (professiona	he Products w
2							Count FR : 8D017
					B 11-04-1 ISS DATE Designed By:	7 Drawing Update Latest modification - Date:	by
_					SCALE NA		General linear Tolerances: ±
					FORMAT A3	S	OURIAU
	Н	G	F	E	D	С	8D017S

