

# 10A, 45V Schottky Barrier Surface Mount Rectifier

#### **FEATURES**

- AEC-Q101 qualified
- Low power loss, high efficiency
- Ideal for automated placement
- High surge current capability
- Moisture sensitivity level: level 1, per J-STD-020
- RoHS Compliant
- Halogen-free

#### **APPLICATIONS**


- Low voltage, high frequency, inverter
- DC/DC converter
- Freewheeling diodes
- · Reverse battery protection
- Car lighting

### **MECHANICAL DATA**

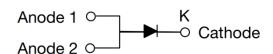
- Case: ThinDPAK
- Molding compound meets UL 94V-0 flammability rating
- Terminal: Matte tin plated leads, solderable per J-STD-002
- Meet JESD 201 class 2 whisker test
- Polarity: Indicated by cathode band
- Weight: 0.195g (approximately)

KEY PARAMETERS			
PARAMETER	VALUE	UNIT	
lF	10	Α	
$V_{RRM}$	45	V	
I <sub>FSM</sub>	200	Α	
T <sub>J MAX</sub>	150	°C	
Package	ThinDPAK		
Configuration	Single die		





**ThinDPAK** 



PARAMETER		SYMBOL	MBRAD1045H	UNIT
Marking code on the device			1045	
Repetitive peak reverse voltage		V <sub>RRM</sub>	45	V
Reverse voltage, total rms value		V <sub>R</sub> (RMS)	31	V
Forward current		lf	10	А
Surge peak forward current single half sine-wave superimposed on rated load	t = 8.3ms		200	А
	t = 1.0ms	IFSM	480	А
Junction temperature	•	TJ	-55 to +150	°C
Storage temperature		T <sub>STG</sub>	-55 to +150	°C



## Taiwan Semiconductor

THERMAL PERFORMANCE			
PARAMETER	SYMBOL	TYP	UNIT
Junction-to-lead thermal resistance <sup>(1)</sup>	R <sub>OJL</sub>	2.5	°C/W
Junction-to-ambient thermal resistance <sup>(2)</sup>	Reja	13	°C/W
Junction-to-case thermal resistance <sup>(2)</sup>	Rejc	2.9	°C/W

### Notes:

- 1. With ideal heat sink
- 2. Units mounted on 2" x 3" x 0.25" Al-plate

ELECTRICAL SPECIFICATIONS (T <sub>A</sub> = 25°C unless otherwise noted)					
PARAMETER	CONDITIONS	SYMBOL	TYP	MAX	UNIT
Forward voltage <sup>(1)</sup>	I <sub>F</sub> = 5A, T <sub>J</sub> = 25°C	VF	0.53	-	V
	$I_F = 10A, T_J = 25^{\circ}C$		0.60	0.75	V
	I <sub>F</sub> = 5A, T <sub>J</sub> = 125°C		0.43	-	V
	I <sub>F</sub> = 10A, T <sub>J</sub> = 125°C		0.53	0.66	V
Reverse current @ rated V <sub>R</sub> <sup>(2)</sup>	T <sub>J</sub> = 25°C	I <sub>R</sub>	-	100	μA
	T <sub>J</sub> = 125°C		-	20	mA
Junction capacitance	1MHz, V <sub>R</sub> = 4.0V	Сл	490	-	pF

### Notes:

- 1. Pulse test with PW = 0.3ms
- 2. Pulse test with PW = 30ms

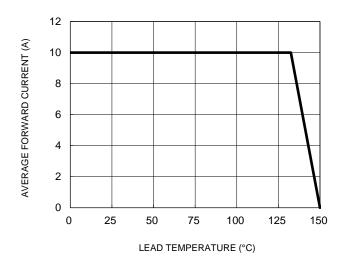
ORDERING INFORMATION			
ORDERING CODE	PACKAGE	PACKING	
MBRAD1045H	ThinDPAK	4,500 / Tape & Reel	



### **CHARACTERISTICS CURVES**

(T<sub>A</sub> = 25°C unless otherwise noted)

Fig.1 Forward Current Derating Curve



**Fig.2 Typical Junction Capacitance** 

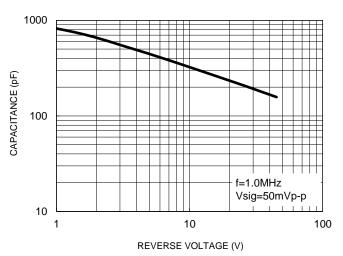
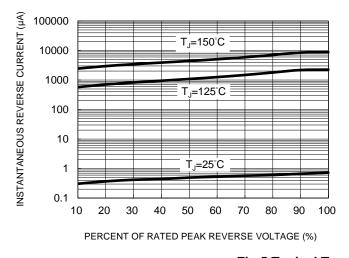


Fig.3 Typical Reverse Characteristics

Fig.4 Typical Forward Characteristics



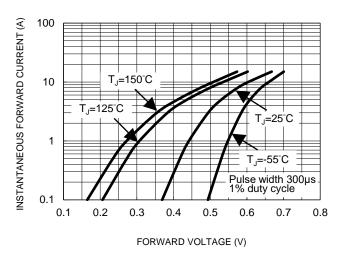
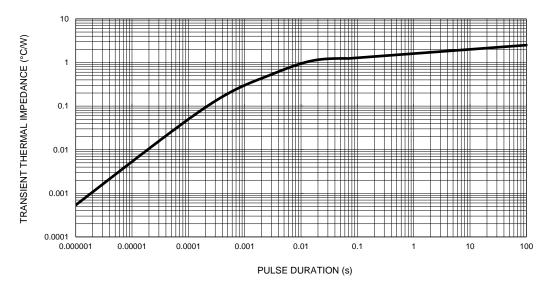


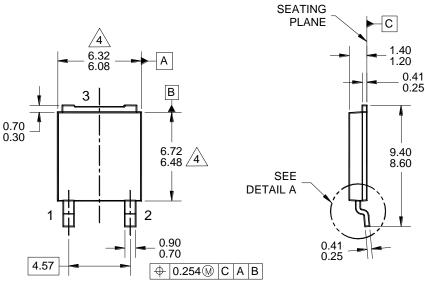
Fig.5 Typical Transient Thermal Impedance

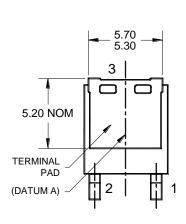


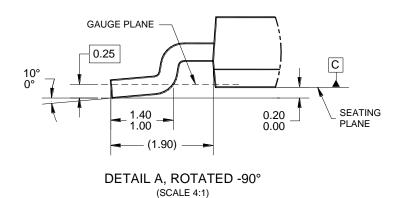


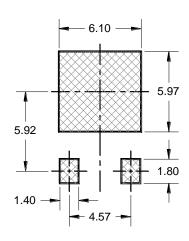
### **PACKAGE OUTLINE DIMENSIONS**

## ThinDPAK

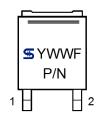








SUGGESTED PAD LAYOUT



### MARKING DIAGRAM

YWW = DATE CODE F = FACTORY CODE

P/N = MARKING CODE

#### NOTES: UNLESS OTHERWISE SPECIFIED

- 1. ALL DIMENSIONS ARE IN MILLIMETERS.
- 2. DIMENSIONING AND TOLERANCING PER ASME Y14.5M-1994.
- 3. PACKAGE OUTLINE REFERENCE: JEDEC TO-252, VARIATION AE, ISSUE F.
- MOLDED PLASTIC BODY DIMENSIONS DO NOT INCLUDE MOLD FLASH, PROTRUSION, OR GATE BURRS.
  - 5. DWG NO. REF: HQ2SD07-TDPAK-065 REV A.



Taiwan Semiconductor

## **Notice**

Specifications of the products displayed herein are subject to change without notice. TSC or anyone on its behalf assumes no responsibility or liability for any errors or inaccuracies.

Purchasers are solely responsible for the choice, selection, and use of TSC products and TSC assumes no liability for application assistance or the design of Purchasers' products.

Information contained herein is intended to provide a product description only. No license, express or implied, to any intellectual property rights is granted by this document. Except as provided in TSC's terms and conditions of sale for such products, TSC assumes no liability whatsoever, and disclaims any express or implied warranty, relating to sale and/or use of TSC products including liability or warranties relating to fitness for a particular purpose, merchantability, or infringement of any patent, copyright, or other intellectual property right.

The products shown herein are not designed for use in medical, life-saving, or life-sustaining applications. Customers using or selling these products for use in such applications do so at their own risk and agree to fully indemnify TSC for any damages resulting from such improper use or sale.