

**ENGINEERINGUPDATE** 



NO: REL - 191 PRODUCT: G5PA-2 – PCB Power Relays

DATE: March 2017 TYPE: DISCONTINUATION – Diminishing Global Demand

# G5PA-2 PCB Power Relays – DISCONTINUATION Due to Diminishing Global Demand

Due to a diminishing global demand, Omron will discontinue the G5PA-2 PCB Power Relay series in February 2018. Although there is no direct replacement for this series, Omron recommends consideration of the G2R-2A, G2RL-2A or G2RG-2A4 PCB Power Relays for new designs. Please carefully read through this notification and note the differences; the models to be affected include, but are not limited to the models listed below; should you have any additional questions, however, please communicate with the Relay Product Specialist.

## **LAST Order date (Last Time Buy Date)**

February 28, 2018

## All orders entered by the LTB date will be shipped by the factory by the end of:

June, 2018

#### **Product Discontinuation**

**PCB** Power Relay

Suggested Replacement

 $\langle \mathbf{X} \rangle$  :

**Model G5PA-2** 

**Model G5PA-28-MC** 

Model G5PA-28-MC DC9

Model G5PA-28-X-MC



PCB Power Relay

Model G2R-2A Model G2RL-2A

Model G2R-2A DC9

**Model G2RG-2A4** 

#### **Differences from discontinued product:**

Suggested replacement Model	Body Color	Dimen -sions	Wire connection	Mounting Dimensions	Charact -eristics	Operation ratings	Operation methods
G2R-2A			*		*	*	**
G2RL-2A	**		*		*	*	**
G2RG-2A4	**		*		*	*	**

\*\*: Compatible

\* : The change is a little/Almost compatible

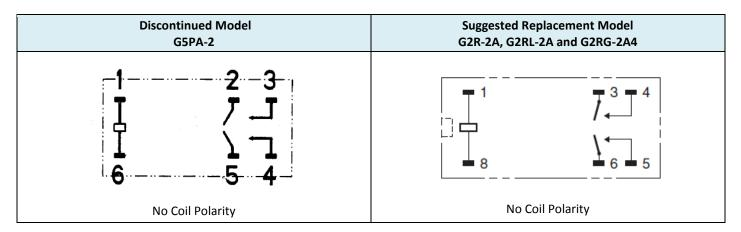
-- : Not compatible

- : No corresponding specification

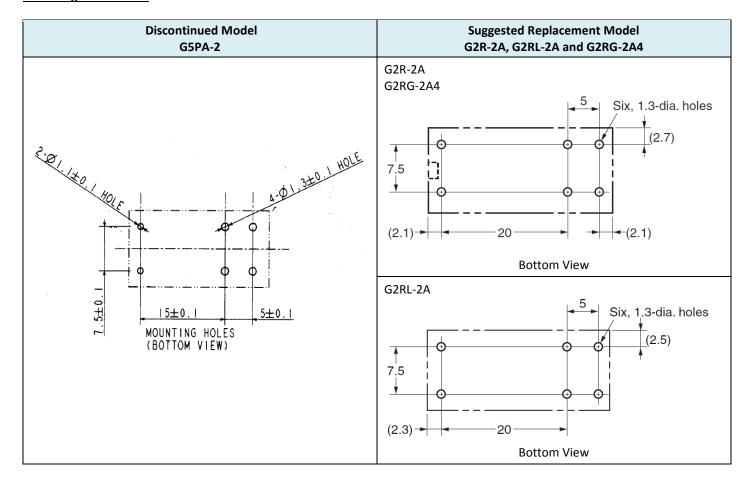
# **Body Color:**

Discontinued Model G5PA-2	Suggested Replacement Model G2R-2A, G2RL-2A and G2RG-2A4
Black  MADE IN INDONESIA	G2R-2A Transparent
OFRON  GSPA-2  GSPA-2  COIL: 12 V D C  COIL: 12 V D C  CONTACT:  SA 250VAC  SA 24V0C  SA 24V0C	G2RL-2A Black
	G2RG-2A4 Black  Omron G2RG-2A4  SOUTH MALAYSIA 12VDC TH  1

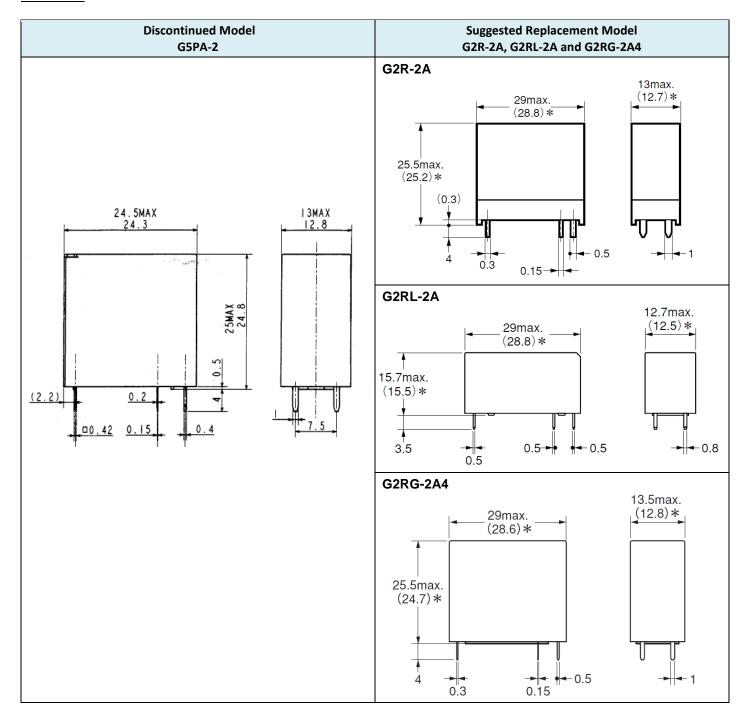
## **Wire Connections:**



### **Mounting Dimensions:**



#### **Dimension:**



# Operating Ratings – Coil:

	Rated Voltage (VDC)	Rated Current (mA)	Coil Resistance (Ω)	Must operate voltage (%)	Must release voltage (%)	Max. voltage (%)	Power consumption (mW)
	5	106	47	70% max.	10% min.	110%	Approx.530
	6	88.2	68				
Discontinued Model G5PA-2	9	58.9	152.8				
G51 A-2	12	44.2	272				
	24	22.1	1087				
Suggested Replacement Model G2R-2A	5	106	47	70% max.	15% min	170% (at23ºC)	Approx.530
	6	88.2	68				
	9	58.9	152.8				
	12	43.6	275				
	24	21.8	1110				
	5	80	62.5	70% max.	10% min	130% (at85 ºC)	Approx.400
Suggested Replacement	9	44.4	202.5				
Model G2RL-2A	12	33.3	360				
	24	16.7	1440				
Suggested Replacement Model G2RG-2A4	12	66.6	180	80% max.	10% min	140% (at23 ºC)	Approx.800
	24	33.3	720				

# **Operating Ratings – Contacts:**

	Discontinu	ed Model	Suggested Replacement Model			
Item	G5PA-2	G5PA-28(-X)-MC	G2R-2A	G2RL-2A	G2RG-2A4	
Contact Type	Single	Single Crossbar	Single	Single	Single	
Contact material	Ag-alloy (Cd free)	Base material Ag Face material AuAg	Ag-alloy (Cd free)	Ag-alloy (Cd free)	Ag-alloy (Cd free)	
Rated load (resistive)	120 VAC 5 A 30 VDC 5 A	50VAC 5A 24VDC 3A	AC 250V 5 A DC 30V 5 A	8 A at 250 VAC 8 A at 30 VDC	AC 250V 8 A	
Rated carry current	5A	5 A	5 A	8 A (70°C) / 5 A (85°C)	8A	

### **<u>Differences from discontinued product:</u>**

ltem		Discontinue	ed Model	Suggested Replacement Model			
		G5PA-2	G5PA-28(-X)-MC	G2R-2A	G2RL-2A	G2RG-2A4	
Contact resistance*1		100mΩ max.	50mΩ max.	50mΩ max.	100mΩ max.	100mΩ max.	
Operate tim	e	15ms r	nax.	10ms max.	15ms max.	15ms max.	
Release time	9	5ms n	nin.	5ms min.	5ms min.	5ms min.	
Insulation resistance*2		1,000 Ms	Ω min.	1,000 MΩ min.	1,000 MΩ min.	1,000 MΩ min.	
	Between coil and contacts	AC 4,0	00V	AC 5,000V	AC 5,000V	AC 4,000V	
Dielectric strength	Between contacts of different polarity	AC 2,000V		AC 3,000V	AC 2,500V	AC 3,000V	
	Between contacts of the same polarity	AC 1,0	00V	AC 1,000V			
Vibration resistance Destruction Malfunction		10 to 55 to 10Hz 0.75mm single amplitude (1.5mm double amplitude)					
		10 to 55 to 10Hz 0.75mm single amplitude (1.5mm double amplitude)					
Shock Destruction							
resistance	Malfunction	100m/s²	100m/s²	200m/s <sup>2</sup>	100m/s²	200m/s <sup>2</sup>	
	Mechanical (18,000 operations per hour)	5,000,000 operations	1,000,000 operations	20,000,000 operations	20,000,000 operations	1,000,000 operations	
Durability	Electrical	100,000 operations: 5 A at 120 VAC 3A at 30VDC (operation: ON for 1 sec, OFF for 1 sec)	50,000 operations: 5 A at 50 VAC 3A at 24VDC (operation: ON for 1 sec, OFF for 1 sec)	100,000 operations: 5 A at 250 VAC 5A at 30VDC (operation: ON for 1 sec, OFF for 1 sec)	30,000 operations: 8 A at 250 VAC 8A at 30VDC (operation: ON for 1 sec, OFF for 1 sec)	10,000 operations: 8 A at 250 VAC (operation: ON for 1 sec, OFF for 1 sec)	
Ambient ope temperature (with no icin condensatio	g or	-25 °C to 70 °C	-25 °C to 70 °C	-40 °C to 70 °C	-40 °C to 85 °C	-40 °C to 70 °C	

Note. The data shown above are initial values.

<sup>\*1</sup> The contact resistance is possible with 1 A applied at 5 VDC using a fall-of-potential method.

<sup>\*2.</sup> Testing conditions: The insulation resistance was measured with a 500 VDC meg ohmmeter at the same locations as the dielectric strength was measured.

#### **Operation Methods:**

Discontinued Model	Suggested Replacement Model		
G5PA-2	G2R-2A, G2RL-2A and G2RG-2A4		
No change of Op	peration Methods		

#### **Details of Applicable Models:**

**NOTE:** Nomenclature may or may not include "BY OMZ (PF)" or "BY OMZ (PF)/C" or "BY OMZ (PF)(Z)" or "BY OMZ/C (PF)" or "BY OMZ/C (PF)" or "BY OMZ/C (PF)" or "BY OMZ/C (PF)" or "BY OMB" at the end of the part numbers, within the Omron computer system. This is a factory designation and has no bearing on the specifications.

Discontinued Model G5PA-2	Suggested Replacement Model G2R-2A, G2RL-2A and G2RG-2A4			
G5PA-2 DC12 BY OMZ (PF)	G2R-2A DC12 BY OMI			
G5PA-2 DC12 BY OMZ (PF)/C	G2R-2A DC12 BY OMI			
G5PA-2 DC24 BY OMZ (PF)	G2R-2A DC24 BY OMI			
G5PA-2 DC24 BY OMZ (PF)/C	G2R-2A DC24 BY OMI			
G5PA-2 DC5 BY OMZ (PF)	G2R-2A DC5 BY OMI			
G5PA-2 DC6 BY OMZ (PF)	G2R-2A DC6 BY OMI			
G5PA-2 DC9 BY OMZ (PF)	G2R-2A DC9 BY OMI			
G5PA-2 DC9 BY OMZ (PF)/C	G2R-2A DC9 BY OMI			
G5PA-28-MC DC12 BY OMZ (PF)	G2RL-2A DC12 BY OMB			
G5PA-28-MC DC12 BY OMZ(PF)(Z)	G2RL-2A DC12 BY OMB			
G5PA-28-MC DC12 BY OMZ/C (PF)	G2RL-2A DC12 BY OMB			
G5PA-28-MC DC24 BY OMZ (PF)	G2RL-2A DC24 BY OMB			
G5PA-28-MC DC24 BY OMZ (PF)(Z)	G2RL-2A DC24 BY OMB			
G5PA-28-MC DC24 BY OMZ/C (PF)	G2RL-2A DC24 BY OMB			
G5PA-28-MC DC24 BY OMZ/C(PF)(Z)	G2RL-2A DC24 BY OMB			
G5PA-28-MC DC5 BY OMZ (PF)	G2RL-2A DC5 BY OMB			
G5PA-28-MC DC5 BY OMZ/C (PF)	G2RL-2A DC5 BY OMB			
G5PA-28-MC DC9 BY OMZ (PF)	G2R-2A DC9 BY OMI			
G5PA-28-X-MC DC12 BY OMZ (PF)	G2RG-2A4 DC12 BY OMI			
G5PA-28-X-MC DC12 BY OMZ/C (PF)	G2RG-2A4 DC12 BY OMI			
G5PA-28-X-MC DC24 BY OMZ (PF)	G2RG-2A4 DC24 BY OMI			
G5PA-28-X-MC DC24 BY OMZ/C (PF)	G2RG-2A4 DC24 BY OMI			

<sup>\*</sup> Sales teams should communicate this discontinuation with their OEM's and CEM's. For further technical support and any questions, please communicate with Product Marketing.

Specifications in this product news are as of the issue date and are subject to change without notice.

Only main changes in specifications are described in this document. Please be sure to read the relevant catalogs, datasheets, product specifications, instructions, and manuals for precautions and necessary information when using products.

Last time buy dates are subject to change based on availability