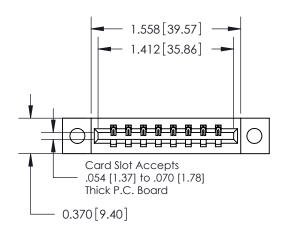
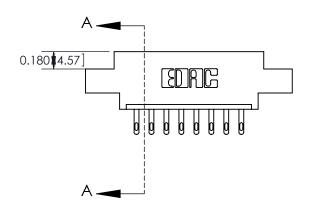
### **Mounting Option**

03-.116 (2.95) I.D. Floating Eyelets

#### **Contact Detail**

500-Wire Hole .050x.025(1.27x0.64) - Tail LG=.260(6.60) .156 [3.96] Contact Spacing x .200 [5.08] Row Spacing

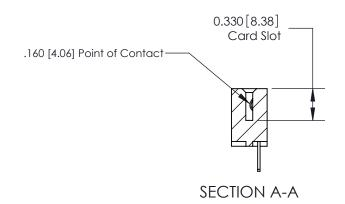




# **See Accompanying Pages for:**

- **Contact Bend Details**
- **Mounting Options**
- **Features and Specifications**





| 837 | Series High Temp Card Edge Connector |  |
|-----|--------------------------------------|--|
| Par | t Number: 887-008-500-603            |  |



| DRAWN: J.LEE   | DATE: <b>OCT. 06/09</b> |
|----------------|-------------------------|
| CHECKED:       | DATE:                   |
| SCALE: NTS     | SHEET 1 OF 4            |
| DRAWING NUMBER | ISSUE                   |

ACAD REFERENCE NO. 837 ENG MASTER

837 Assembly

THIS IS A C.A.D. GENERATED DRAWING DO NOT MAKE MANUAL REVISIONS TO MASTER

ISSUE NUMBE

ORIGINAL

1



| 837 Series High Temp Card I          | ACAD REFERENCE NO. 837 ENG MASTER  |                  |         |        |
|--------------------------------------|--|------------------|---------|--------|
| Contact Bend Detail                  | DRAWN: J.LEE   | DATE: OCT. 06/09 |         |        |
| Confact Bend Defail                  | CHECKED:   | DATE:            |         |        |
| EDAC INC                             | THESE DRAWINGS AND SPECIFICATIONS  | SCALE: NTS       | SHEET : | 2 OF 4 |
| TORONTO, ONTARIO                     | ARE THE PROPERTY OF EDAC INC.,AND<br>SHALL NOT BE REPRODUCED,OR COPIED<br>OR USED AS THE BASIS FOR THE | DRAWING NUMBER   | •       | ISSUE  |
| YOUR CONNECTION TO QUALITY & SERVICE | MANUFACTURE OR SALE OF APPARATUS   | 837 Assembly     |         | 1      |





## **Features**

- CSA Approved and UL Recognized
- .156 (3.96) Contact Spacing x .200 (5.08) Row Spacing
- Accepts .062 (1.57) Nominal Thickness P.C. Board
- High Profile Insulator Body .600 (15.24)
- Contact Termination Options include P.C. Tail, Wire Hole, Wire Wrap, 90 Degree & Extender Board Bends
- Single or Dual Row Configurations
- Large Variety of Mounting Options, Flush or Offset Lugs
- Pre-assembled Card Guides Available
- Accepts Between Contact and In-Contact Polarizing Keys

## **Specifications**

- Insulator Material: DAP
- Contact Material: Copper, Nickel, Tin Alloy CA-725
- Contact Plating: Gold on the Mating Area, Tin on the Contact Tails, Nickel Underplate
- Current Rating: 3 Amperes Continuous
- Contact Resistance: 10 Milliohms Maximum
- Dielectric Withstanding Voltage: 1800 V AC rms at Sea Level Between Adjacent Contacts
- Insulation Resistance: 5000 Megohms Minimum
- Operating Temperature: -65 to +165 Degrees C
- Insertion Force: 16 oz (4.45 N) Maximum per Contact Pair when Tested with a .070 (1.78) Thick Gauge
- Withdrawal Force: 1 oz (0.28 N) Minimum per Contact Pair when Tested with a .054 (1.37) Thick Gauge

|                             | 837 Series High Temp Card Edge Connector |  |         | ACAD REFERENCE NO. 837 ENG MASTER |          |           |  |
|-----------------------------|--|--|---------|-----------------------------------|----------|-----------|--|
| Features and Specifications |  |  | DRAWN:  | J.LEE                             | DATE: OC | CT. 06/09 |  |
|                             | redictes and specifications              |  | CHECKED | ):                                | DATE:    |           |  |
|                             | COOO EDAC INC                            | THESE DRAWINGS AND SPECIFICATIONS  | SCALE:  | NTS                               | SHEET .  | 4 OF 4    |  |
|                             | TORONTO, ONTARIO                         | ARE THE PROPERTY OF EDAC INC.,AND<br>SHALL NOT BE REPRODUCED,OR COPIED<br>OR USED AS THE BASIS FOR THE | DRAWING | NUMBER                            |          | ISSUE     |  |
|                             | YOUR CONNECTION TO QUALITY & SERVICE     | MANUFACTURE OR SALE OF APPARATUS   | 8       | 37 Assembly                       |          | 1         |  |