

SURFACE MOUNT MICROPROCESSOR CRYSTAL

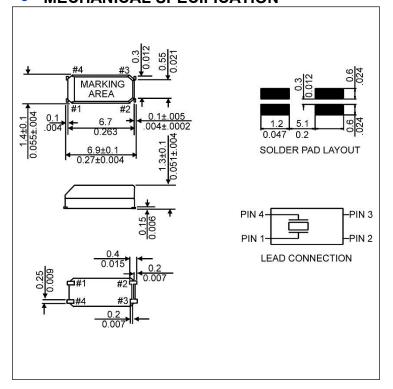
Page 1 of 3

RSE-32.768-7-H14-TR Rev C

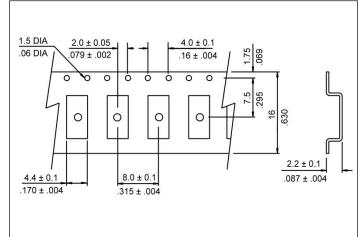
SPECIFICATIONS

PARAMETER	VALUE		
NOMINAL FREQUENCY	32.768 kHz		
FREQUENCY TOLERANCE AT 25°C	±20 ppm max		
TEMPERATURE COEFFICIENT	-0.035 ± 0.01 ppm/°C ²		
TURNOVER TEMPERATURE	25°C ± 5°C		
OPERATING TEMPERATURE RANGE	-40°C to +85°C		
STORAGE TEMPERATURE RANGE	-55°C to +125°C		
AGING	±3 ppm per year max		
LOAD CAPACITANCE	7 pF		
EQUIVALENT SERIES RESISTANCE	65 kΩ max		
SHUNT CAPACITANCE	1.5 pF max		
DRIVE LEVEL	1 μW max		

MECHANICAL SPECIFICATION



CARRIER TAPE DIMENSIONS



NOTE: REFER TO EIA-481 FOR DIMENSIONS

PACKAGING

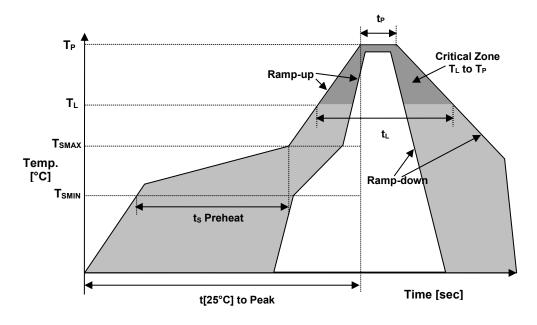
330 mm REEL DIAMETER 16 mm TAPE WIDTH, 8 mm PITCH QUANTITY: 3000 PIECES PER REEL

IN ACCORDANCE WITH EIA-481



REFLOW PROFILE

RSE-32.768-7-H14-TR Rev C



Reflow profile			
Temperature Min Preheat	T _{SMIN}	125°C	
Temperature Max Preheat	T _{SMAX}	150°C	
Time (T _{SMIN} to T _{SMAX})	ts	60-180 sec.	
Temperature	T∟	217°C	
Peak Temperature	T _P	260°C	
Ramp-up rate	R _{UP}	3°C/sec max.	
Ramp-down rate	R _{DOWN}	6°C/sec max.	
Time within 5°C of Peak Temperature	t _P	10 sec.	
Time t[25°C] to Peak Temperature	t[25°C] to Peak	480 sec.	
Time	t∟	60-150 sec.	

ENVIRONMENTAL

PARAMETER	VALUE
MOISTURE SENSITIVITY LEVEL	1
RoHS	Exemption 7A
REACH SVHC	Compliant
HALOGEN-FREE	Compliant
ESD CLASSIFICATION LEVEL	N/A
TERMINATION FINISH	Sn





SURFACE MOUNT MICROPROCESSOR CRYSTAL

Page 3 of 3

RSE-32.768-7-H14-TR Rev C

MARKING

x37myR

x – Internal Production ID code

y – Year code

w - Week code

YEAR CODE		
Year	Code	
2015	5	
2016	6	
2017	7	
2018	8	
2019	9	
2020	0	
2021	1	
2022	2	
2023	3	
2024	4	
2025	5	

ALPHA WEEK CODE TABLE					
Week	Code	Week	Code	Week	Code
1	a	19	s	37	K
2	b	20	t	38	L
3	С	21	u	39	M
4	d	22	v	40	N
5	e	23	w	41	О
6	f	24	X	42	P
7	g	25	у	43	Q
8	h	26	z	44	R
9	i	27	A	45	S
10	j	28	В	46	T
11	k	29	C	47	U
12	1	30	D	48	V
13	m	31	E	49	W
14	n	32	F	50	X
15	О	33	G	51	Y
16	р	34	Н	52	Z
17	q	35	I		
18	r	36	J		

APPROVAL

DRAWN BY	KJackson, June 19, 2014
APPROVED BY	KJackson, June 19, 2014
REVISION	A, Initial Release
	B, Updated to current spec levels KJ 11/14/16
	C, Updated shunt capacitance to current spec levels XL, November 29, 2018
	levels AL, Novellibel 29, 2010

Raltron Electronics / RAMI Technology USA, LLC, including its affiliates, employees, agents and other persons acting on its behalf (collectively Raltron/RAMI Tech), disclaim any and all liability for any errors or inaccuracies contained in this data sheet. While Raltron/RAMI Tech has made every reasonable effort ensure the accuracy of all product information, specifications and data contained herein, Raltron/RAMI Tech does not guarantee that the information is provided only for reference purposes only and is subject to one revision, at any time without notice. Raltron/RAMI Tech does not assume any liability arising out of an application or use of any product described herein and disclaims any warranties expressed or implied. The user of products in such applications shall assume all risks of such use and will agree to hold Raltron/RAMI Tech, harmless against all damages.

Copyright © 2016, Raltron Electronics / RAMI Technology USA, LLC. All rights reserved. No part of this document may be reproduced in any form without the prior written permission of Raltron Electronics / RAMI Technology USA, LLC.