Mounting Option
#4-40 Unified Threaded Inserts

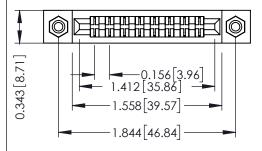
Contact Detail

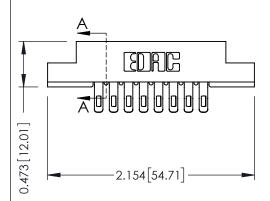
Extender Board Bend (Code 500 Contacts)
.156 [3.96] Contact Spacing x .200 [5.08] Row Spacing

THIS IS A C.A.D. GENERATED DRAWING DO NOT MAKE MANUAL REVISIONS TO MAS

ISSUE NUMBER

ORIGINAL





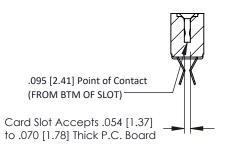
See Accompanying Pages for:

- Contact Bend Details
- Mounting Options

SECTION A-A

307 ENG MASTER
DATE: AUG. 11/09

SHEET 1 OF 3



J.LEE

307 Assembly

NTS

307 / 357 Card Edge Connector		١C
Part Number: 357-016-555-208)F
FUIT NUTIDEL. 337-016-333-206)
EDAC IN	ARE THE REORERTY OF FRACTING AND	30
TORONTO, ON CANADA	TARIO SHALL NOT BE REPRODUCED,OR COPIED D) F
YOUR CONNECTION TO QUALITY & SE	MANUFACTURE OR SALE OF APPARATUS	



