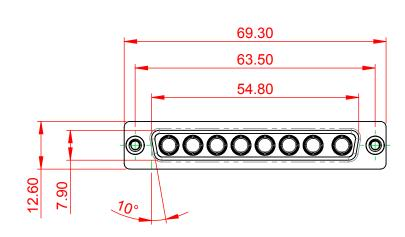


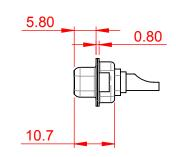
THIS IS A C.A.D. GENERATED DRAWING DO NOT MAKE MANUAL REVISIONS TO MASTER.



(1)

ORIGINAL



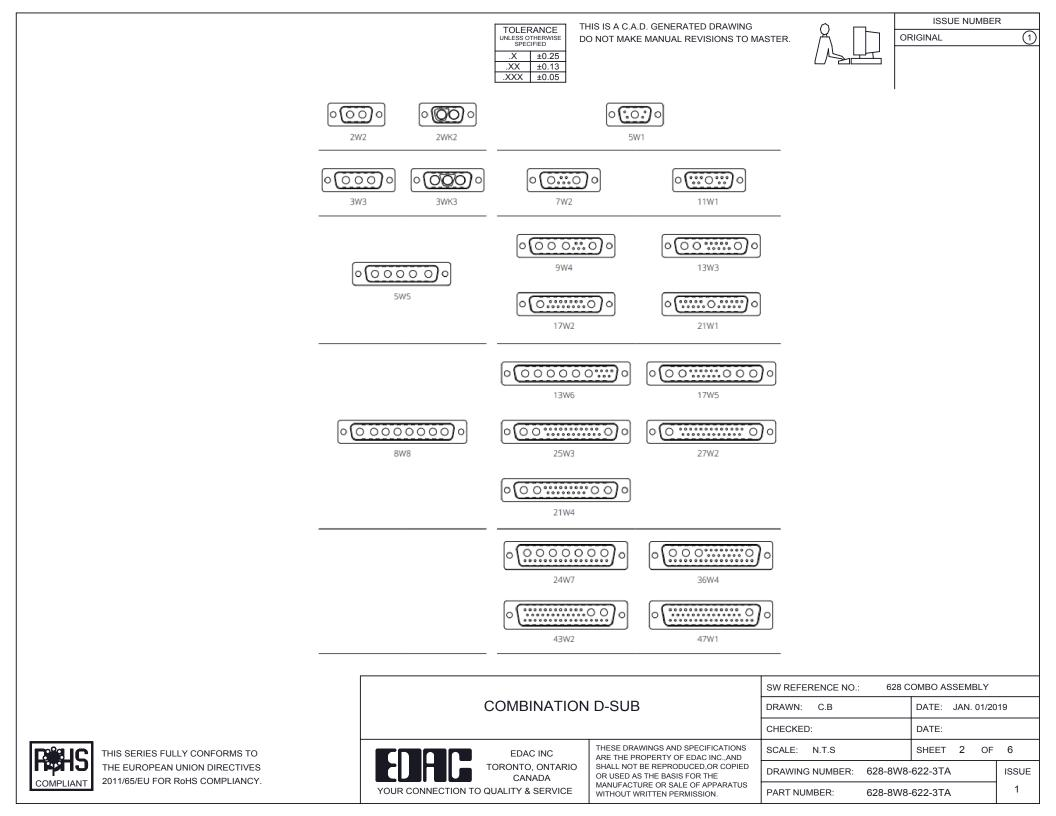




		SW REFERENCE NO.: 628 COMBO ASSEMBLY			
COMBINATION	DRAWN: C.B	DATE: JAN. 01/20	19		
		CHECKED:	DATE:		
EDAC INC	THESE DRAWINGS AND SPECIFICATIONS ARE THE PROPERTY OF EDAC INC.,AND	SCALE: (IN C.A.D. 1:1)	SHEET 1 OF	4	
TORONTO, ONTARIO CANADA	SHALL NOT BE REPRODUCED, OR COPIED OR USED AS THE BASIS FOR THE MANUFACTURE OR SALE OF APPARATUS WITHOUT WRITTEN PERMISSION.	DRAWING NUMBER: 628-8W8-622-3TA		ISSUE	
YOUR CONNECTION TO QUALITY & SERVICE		PART NUMBER: 628-8W8	-622-3TA	1	



THIS SERIES FULLY CONFORMS TO THE EUROPEAN UNION DIRECTIVES 2011/65/EU FOR RoHS COMPLIANCY.



THIS IS A C.A.D. GENERATED DRAWING TOLERANCE UNLESS OTHERWISE SPECIFIED DO NOT MAKE MANUAL REVISIONS TO MASTER. .X ±0.25 .XX ±0.13 .XXX ±0.05





3W3 / 3WK3

5W1 Male/Female

7W2 Male/Female





(1)

1

21W4 Male/Female

5W5 Male	8W8 Male	/ WZ Male/r emale	2100-100007 01101		
		33.30 33.30 43		53.50 31.75 00 9.70 00 000 00 00000000000000000000000000	
		11W1 Male/Female	27W2 Male/Female	e	
5W5 Female	8W8 Female 31.75 22.83 22.97 31.75 31.75 22.97 31.75 31.75 22.97 31.75 31.75 22.97 31.75	33.30 33.30 9.70		83.50 31.75 15.24 + + + + + + + + + + + + + + + + + + +	a series
		17W2 Male/Female	21W1 Male/Femal	e	
CURRENT RATIN 10A / 2.2 20A / 3.3 30A / 3.7 40A / 4.2	G/ØA			47.05 27	528
				OMBO ASSEMBLY	
	COMBIN	COMBINATION D-SUB		DATE: JAN. 01/2	019
			CHECKED:	DATE:	
THIS SERIES FULLY CONFORMS TO	EDAC I	ARE THE FROFERTT OF EDAG INC., AND	SCALE: N.T.S	SHEET 3 OF	4
			DRAWING NUMBER: 628-8W8-	-622-3TA	ISSUE

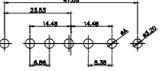
YOUR CONNECTION TO QUALITY & SERVICE

WITHOUT WRITTEN PERMISSION.

MANUFACTURE OR SALE OF APPARATUS

PART NUMBER:

628-8W8-622-3TA



THE EUROPEAN UNION DIRECTIVES 2011/65/EU FOR RoHS COMPLIANCY. COMPLIANT

THIS IS A C.A.D. GENERATED DRAWING TOLERANCE UNLESS OTHERWISE SPECIFIED DO NOT MAKE MANUAL REVISIONS TO MASTER. .X ±0.25





9W4 Male



25W3 Male



47.02 23.53 14,51 9.70 7.79 김 영



36W4 Female



13W3 Male



36W4 Male







13W6 Male



43W2 Male





17W5 Female

.XX ±0.13 .XXX ±0.05

9W4 Female

13W3 Female



43W2 Female

47W1 Female

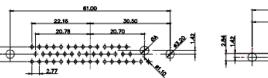



17W5 Male

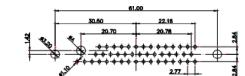
COMPLIANT











			SW REFERENCE NO.: 628 COMBO ASSEMBLY		
	COMBINATION	DRAWN: C.B	DATE: JAN. 01/20	19	
		CHECKED:	DATE:		
THIS SERIES FULLY CONFORMS TO	EDAC INC	THESE DRAWINGS AND SPECIFICATIONS ARE THE PROPERTY OF EDAC INC.,AND SHALL NOT BE REPRODUCED,OR COPIED OR USED AS THE BASIS FOR THE MANUFACTURE OR SALE OF APPARATUS WITHOUT WRITTEN PERMISSION.	SCALE: N.T.S	SHEET 4 OF	4
THE EUROPEAN UNION DIRECTIVES 2011/65/EU FOR RoHS COMPLIANCY.	TORONTO, ONTARIO CANADA		DRAWING NUMBER: 628-8W8-622-3TA		ISSUE
2011/03/E01 OK KONS COMILEMICT.	YOUR CONNECTION TO QUALITY & SERVICE		PART NUMBER: 628-8W8	-622-3TA	1