

Please be informed that the data shown in this PDF Document is generated from our Online Catalog. Please find the complete data in the user's documentation. Our General Terms of Use for Downloads are valid (http://phoenixcontact.com/download)

Connector, Universal, 4-position, shielded, Plug angled M12, A-coded, Push-in connection, knurl material: Zinc die-cast, nickel-plated, external cable diameter 4 mm ... 8 mm



Your advantages

- ☑ Easy and tool-free connection by means of Push-in Technology
- Conveniently connect stranded conductors, thanks to lever
- Reliable and quick connection of electric cables
- Flexible signal and data cabling
- Flexible cable outlets with angled connectors
- ☑ Easy and tool-free connection by means of Push-in Technology
- Quick and easy installation, thanks to Push-in connection technology

RoHS

Key Commercial Data

Packing unit	1 pc
GTIN	4 055626 375946
GTIN	4055626375946

Technical data

Dimensions

Diameter housing	19 mm
Length	50 mm
External cable diameter	4 mm 8 mm
Stripping length of the sheath	31 mm
Stripping length of the individual wire	7 mm

Ambient conditions

Ambient temperature (operation)	-40 °C 85 °C (Plug / socket)	
Degree of protection	IP65/IP67	

General



Technical data

General

Note	NOTE: Observe the permissible bending radii when laying conductors, since the degree of protection may be put in jeopardy if the bending forces are too high. Alleviate mechanical loads upstream of the connector, e.g. by using cable ties.
Rated current at 40°C	4 A (2 A when using 0.14 mm ² conductors)
Rated voltage	48 V AC
	60 V DC
Number of positions	4
Insulation resistance	≥ 100 MΩ
Coding	A - standard
Standards/regulations	M12 connector IEC 61076-2-101
	Shock, vibration EN 50155:2001
Signal type/category	Universal
Status display	No
Overvoltage category	
Degree of pollution	3
Connection method	Push-in connection
Conductor cross section	0.14 mm ² 0.75 mm ² (without ferrule)
	0.08 mm ² 0.5 mm ² (with ferrule)
	0.14 mm ² 0.75 mm ² (solid)
Conductor cross section AWG	26 18 (without ferrule)
	28 20 (with ferrule)
Insertion/withdrawal cycles	≥ 100 (Quantity: 500 with Phoenix Contact mating connector)
Torque	0.4 Nm (M12 knurl)
	0.8 Nm (Connector with coupling sleeve)
	3 Nm (Pressure nut with coupling sleeve)
Assembly instructions	The connector pin assignment can be rotated 45° to the cable outlet
	The wires can be connected both with ferrules and without ferrules

Material

Flammability rating according to UL 94	V0	
Contact material	CuSn	
Contact surface material	Ni/Au	
Contact carrier material	PA 6.6	
Material of grip body	Zinc die-cast, nickel-plated	
Material, knurls	Zinc die-cast, nickel-plated	
Sealing material	NBR	
Additional material specifications	TPE-U (Clamping cage, weight: 1.1 g)	
	PA 6 (Actuation lever)	
Standards/regulations PA 6.6: Fire protection in rail vehicles - requirement sets R22 R25, and R26 acc. to DIN EN 45545-2 (Risk level HL1 - HL3		
	PA 6: Fire protection in rail vehicles - requirement sets R22, R23, and R24 acc. to DIN EN 45545-2 (Risk level HL1 - HL3)	

09/18/2019 Page 2 / 7



Technical data

Standards and Regulations

Standard designation	M12 connector	
Standards/regulations	IEC 61076-2-101	
Standard designation	Shock, vibration	
Standards/regulations	EN 50155:2001	
Flammability rating according to UL 94	V0	

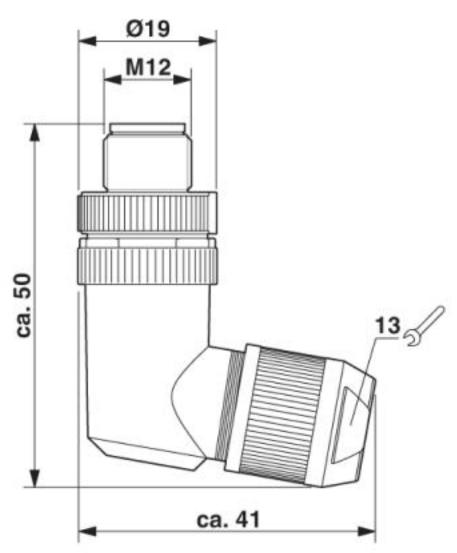
Environmental Product Compliance

China RoHS	Environmentally friendly use period: unlimited = EFUP-e	
	No hazardous substances above threshold values	

Drawings



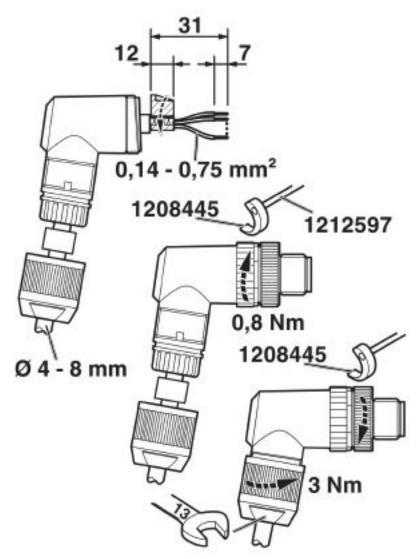
Dimensional drawing



Plug M12 SPEEDCON, angled, shielded

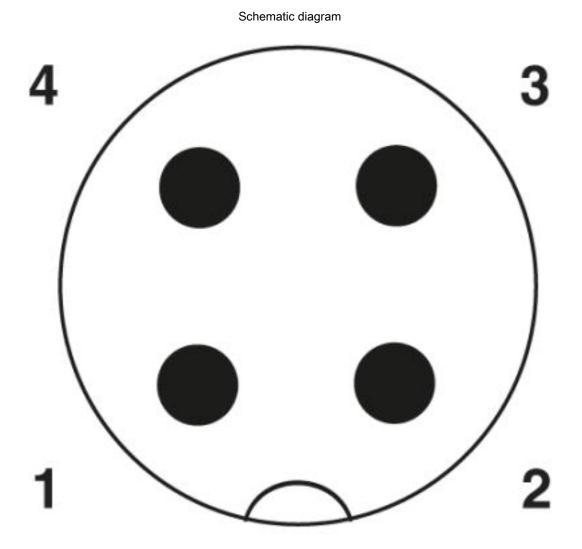


Functional drawing



Slide the pressure nut and sleeve housing along the cable, strip the cable, shorten the shield, strip the single wires, connect the wires, in the case of a straight sleeve housing gently twist the wires together, stick the shielding foil around the shortened shield, in the case of a cable outside diameter < 6 mm stick an additional shielding foil around the wire pack, screw the sleeve housing to the plug insert, screw the pressure nut tight.





Pin assignment M12 plug, 4-pos., A-coded, view plug side

Approvals

Approvals

Approvals

EAC / UL Listed / cUL Listed / cULus Listed

Ex Approvals

Approval details



Approvals

EAC	ERC		RU C- DE.AI30.B.01102
UL Listed	LISTED	http://database.ul.com/cgi-bin/XYV/template/LISEXT/1FRAME/index.htm	E221474
Neminal valtage LIN		60 V	
Nominal voltage UN Nominal current IN		4 A	
mm²/AWG/kcmil		26-18	
cUL Listed		http://database.ul.com/cgi-bin/XYV/template/LISEXT/1FRAME/index.htm	E221474
Nominal voltage UN		60 V	
Nominal current IN		4 A	
mm²/AWG/kcmil		26-18	
		· · · · · · · · · · · · · · · · · · ·	
cULus Listed	CUL US		

Phoenix Contact 2019 © - all rights reserved http://www.phoenixcontact.com

PHOENIX CONTACT GmbH & Co. KG Flachsmarktstr. 8 32825 Blomberg Germany Tel. +49 5235 300 Fax +49 5235 3 41200 http://www.phoenixcontact.com