Contact Detail: 540-Wire Wrap .050x.024(1.27x0.61) - Tail LG.=.600(15.24)

Features

- UL Recognized
- .150 (3.81) Contact Spacing x .130 (3.30) or .150 (3.81) Row Spacing with Staggered Grid
- Plug and Receptacle in 14 or 36 Contact Sizes
- Edacon Hermaphroditic Contact Mating Design
- Contact Termination Options Include: Crimp, P.C. Tail, Wire Hole and Wire Wrap
- Mating and Unmating Simplified with use of Actuating Screws
- Optional Covers with Side or Top Entry Cable Clamp in Plastic or Metal Material Available for All Connector Sizes
- Versatile Metal Cover Design Permits Assembly and Disassembly after Cabling is Complete plus Cable Entry Style Flexibility
- Actuating Screws, Locknuts, Polarizing Hardware, Covers and Contacts Suitable for either Plug or Receptacle
- Polarizing Hardware Adjustable for 288 Mating Combinations
- Tools Available for Contact Installation, Removal and Crimping and Polarizing
 Changes

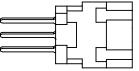
See Accompanying Pages for:

- PC Tail Layout
- Cutout Panel Details
- Cover Details

THIS IS A C.A.D. GENERATED DRAWING ON NOT MAKE MANUAL REVISIONS TO MASTER.



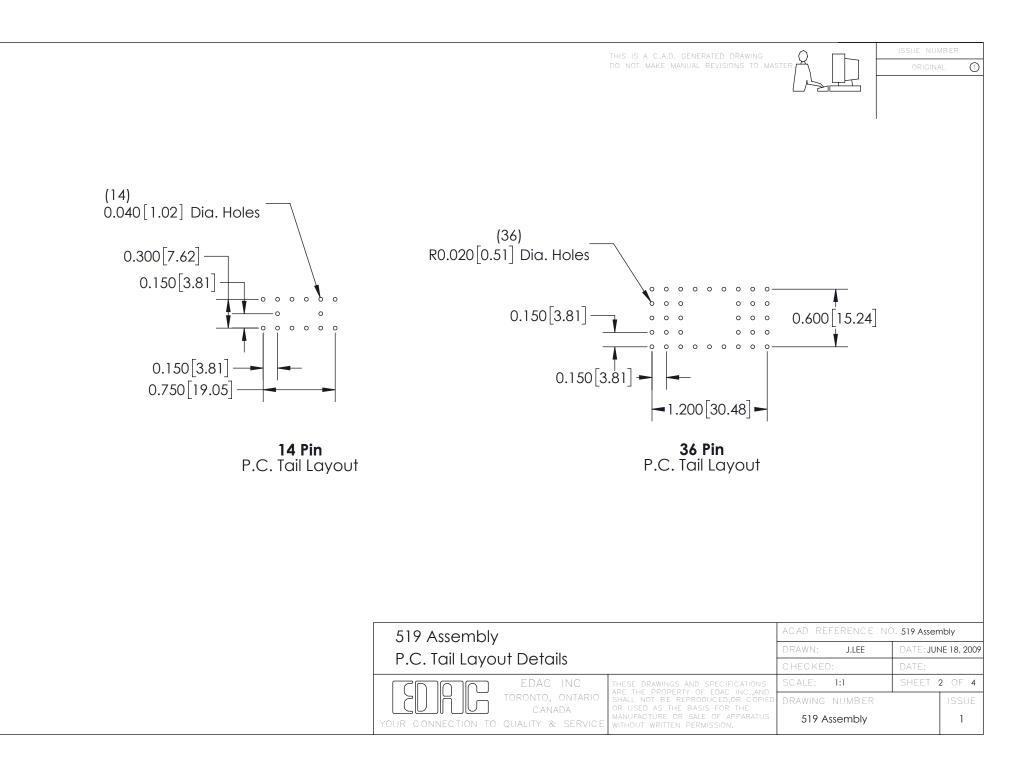
 \bigcirc

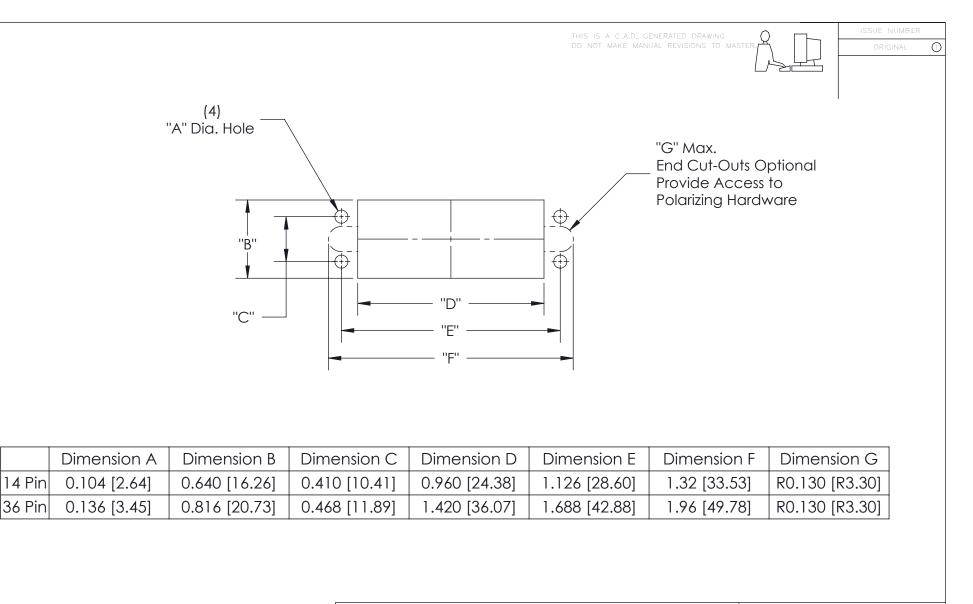


Specifications

- Insulator Material:Polycarbonate, Colour: Grey
- Contact Material: Phosphor Bronze Alloy CA-510
- Contact Plating: Gold over Nickel for Entire Contact
- Cover Material: Polycarbonate, Colour: Green, or Die-Cast Zinc, Finished with Grey Enamel Paint
- Current Rating: 8.5 Amperes
- Contact Resistance: 10 Milliohms Maximum
- Dielectric Withstanding Voltage: 2000 V AC rms at Sea Level
- Insulation Resistance: 5000 Megohms Minimum
- Operating Temperature: -65 to +125 Degrees C
- Insertion and Withdrawal Force: 2 to 16 oz (0.56 to 4.45 N) per Contact Position

| 519 Assembly | 519 Assembly | | | ACAD REFERENCE NO. 519 Assembly | | | |
|--|--|--------------|--------|---------------------------------|--|--|--|
| | Part Number: 519-014-540-306 | | E DATE | E: JUNE 18, 2009 | | | |
| Part Number: 519-014-540-50 | | | DATE | | | | |
| | | SCALE: 1:1 | SHE | ET 1 OF 4 | | | |
| I I ZI I II I | ARE THE PROPERTY OF EDAC INC.,AND SHALL NOT BE REPRODUCED,OR COPIED OR USED AS THE BASIS FOR THE | DRAWING NUMB | ER | ISSUE | | | |
| | MANUFACTURE OR SALE OF APPARATUS | 519 Assemb | ly | 1 | | | |





| 519 Assembly | ACAD REFERENCE NO. 519 Assembly | | | |
|--------------------------------------|--|----------------|-----------|-------------|
| Cut-Out Panel Detail | | DRAWN: J.LEE | DATE: JUN | VE 18, 2009 |
| | | CHECKED: | DATE: | |
| | THESE DRAWINGS AND SPECIFICATIONS | SCALE: | SHEET : | 3 OF 4 |
| I CIII IN INTERIO | ARE THE PROPERTY OF EDAC INC.,AND SHALL NOT BE REPRODUCED,OR COPIED OR USED AS THE BASIS FOR THE | DRAWING NUMBER | | ISSUE |
| YOUR CONNECTION TO QUALITY & SERVICE | MANUFACTURE OR SALE OF APPARATUS | 519 Assembly | | 1 |

| Top | 9" | "C" | Side E | ntry | | F" | STER CLARGE CLA | ORIGINAL | |
|--------------------------------------|---------------|---------------|---------------|----------------------|---------------|---------------|--------------------------------|-----------------|------|
| Cover for Cover Connector Materia | Clamp Size | "A" | "В" | "C" | "D" | "E" | "F" | "G" | |
| 14 Pin Plastic | Standard | 1.605 (40.77) | 1.325 (33.66) | 0.906 (23.01) | 1.190 (30.23) | 0.715 (18.16) | 0.450 (11.43) | 0.450 (11 | .43) |
| 14 Pin Metal | Standard | 1.539 (39.09) | 1.325 (33.66) | 0.906 (23.01) | 1.120 (28.45) | 0.686 (17.42) | 0.446 (11.33) | 0.490 (12 | |
| 36 Pin Plastic | Standard | 2.460 (62.48) | 2.010 (51.05) | 1.530 (38.86) | 1.985 (50.42) | 0.910 (23.11) | 0.650 (16.51) | 0.500 (12 | .70) |
| 36 Pin Plastic | Large | 2.460 (62.48) | 2.010 (51.05) | 1.530 (38.86) | 1.985 (50.42) | 1.110 (28.19) | 0.650 (16.51) | 0.608 (15 | .44) |
| 36 Pin Metal | Standard | 2.206 (56.03) | 2.006 (50.95) | 1.566 (39.78) | 1.766 (44.86) | 0.875 (22.23) | 0.720 (18.29) | 0.575 (14 | .61) |
| | | | 519 Asser | nbly Panel Detail | | | ACAD REFERENCE DRAWN: J.LEE | NO. 519 Assembl | - |