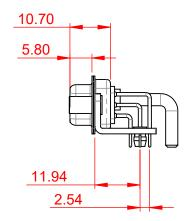


| TOLERANCE<br>UNLESS OTHERWISE<br>SPECIFIED |       |  |  |  |
|--|-------|--|--|--|
| .X   | ±0.25 |  |  |  |
| .XX  | ±0.13 |  |  |  |
| .XXX                                       | ±0.05 |  |  |  |

THIS IS A C.A.D. GENERATED DRAWING DO NOT MAKE MANUAL REVISIONS TO MASTER.



ISSUE NUMBER ORIGINAL



NOTES:

MATERIAL:

**HOUSING:** THERMOPLASTIC POLYESTER, UL94V-0

SHELL: STEEL, TIN PLATED

**CONTACT:** COPPER ALLOY, 30µ GOLD PLATED

**OPERATING TEMPERATURE:** -55°C ~ 125°C

POWER/CO-AX CONTACT RATING: 30A (CURRENT)

(IF PRESENT)

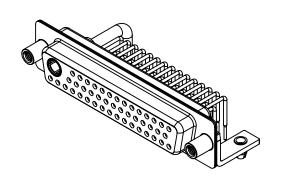
SIGNAL CONTACT CURRENT RATING: 5A PER CONTACT

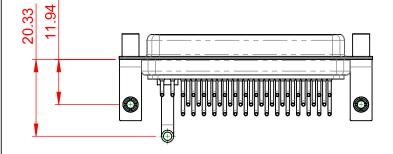
SIGNAL CONTACT RESISTANCE:  $10m\Omega$  MAX.

**INSULATOR RESISTANCE:** 5000MΩ min.

**DIELECTRIC** 

WITHSTANDING VOLTAGE: 1000V AC rms





## **COMBINATION D-SUB**



EDAC INC TORONTO, ONTARIO CANADA

THESE DRAWINGS AND SPECIFICATIONS ARE THE PROPERTY OF EDAC INC..AND SHALL NOT BE REPRODUCED, OR COPIED OR USED AS THE BASIS FOR THE MANUFACTURE OR SALE OF APPARATUS WITHOUT WRITTEN PERMISSION.

| SW REFERENCE NO.: 630 C | OMBO ASSEMBLY      |
|-------------------------|--------------------|
| DRAWN: C.B              | DATE: JAN. 01/2019 |
| CHECKED:                | DATE:              |
| SCALE: (IN C.A.D. 1:1)  | SHEET 1 OF 2       |
| DRAWING NUMBER: 630-47W | 1650-3TD ISSUE     |

630-47W1650-3TD

PART NUMBER:



THIS SERIES FULLY CONFORMS TO THE EUROPEAN UNION DIRECTIVES 2011/65/EU FOR RoHS COMPLIANCY.

TOLERANCE UNLESS OTHERWISE SPECIFIED

.X ±0.25 .XX ±0.13 .XXX ±0.05

THIS IS A C.A.D. GENERATED DRAWING DO NOT MAKE MANUAL REVISIONS TO MASTER.



ISSUE NUMBER (1) **ORIGINAL** 

00 2W2

2WK2

o (°:⊙:° 5W1

00000

3W3

0000) 3WK3

0...0 7W2

...0... 11W1

00000 5W5

0000::0 9W4

000::::0

13W3

0......



17W2

000000:::

000000

17W5

00000000 8W8

000::::::0 25W3

13W6

O :::::::::::: O 27W2

0000000

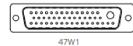
21W4

00000000 24W7

36W4

......

43W2



## **COMBINATION D-SUB**



EDAC INC TORONTO, ONTARIO CANADA

THESE DRAWINGS AND SPECIFICATIONS ARE THE PROPERTY OF EDAC INC..AND SHALL NOT BE REPRODUCED,OR COPIED OR USED AS THE BASIS FOR THE MANUFACTURE OR SALE OF APPARATUS WITHOUT WRITTEN PERMISSION.

| SW REFERENCE NO.: 630 COMBO ASSEMBLY |         |          |      |       |       |
|--------------------------------------|---------|----------|------|-------|-------|
| DRAWN: C.B                           |         | DATE:    | JAN. | 01/20 | 19    |
| CHECKED:                             |         | DATE:    |      |       |       |
| SCALE: N.T.S                         |         | SHEET    | 2    | OF    | 2     |
| DRAWING NUMBER:                      | 630-47W | 1650-3TI | )    |       | ISSUE |

630-47W1650-3TD

COO COMPO ACCEMBLY

OW BEFEBENOE NO

PART NUMBER:

COMPLIANT