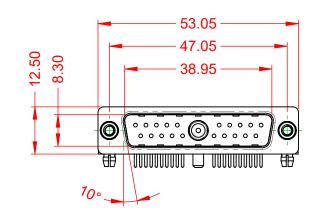
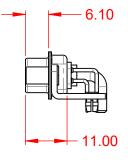
THIS IS A C.A.D. GENERATED DRAWING TOLERANCE UNLESS OTHERWISE SPECIFIED DO NOT MAKE MANUAL REVISIONS TO MASTER.



	ISSUE NUMBER			
	ORIGINAL			
\neg				

(1)





.X ±0.25 .XX ±0.13 .XXX ±0.05

NOTES:

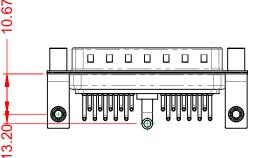
MATERIAL: HOUSING: SHELL: CONTACT:

DIELECTRIC

OPERATING TEMPERATURE:

WITHSTANDING VOLTAGE:

THERMOPLASTIC POLYESTER, UL94V-0 STEEL, NICKEL PLATED COPPER ALLOY, GOLD FLASH PLATED

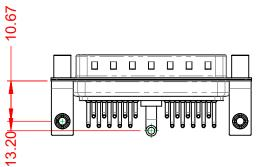


POWER/CO-AX CONTACT RATING: 20A (CURREN	NT)
(IF PRESENT) SIGNAL CONTACT CURRENT RATING: 5A PER CONT	ТАСТ
SIGNAL CONTACT RESISTANCE:10mΩ MAX.INSULATOR RESISTANCE:5000MΩ min.	

				SW REFERENCE NO.: 629 COMBO ASSEMBLY		
	COMBINATION D-SUB			DATE: JAN. 01/20	19	
				DATE:		
	EDAC INC	THESE DRAWINGS AND SPECIFICATIONS ARE THE PROPERTY OF EDAC INC.,AND	SCALE: (IN C.A.D. 1:1)	SHEET 1 OF	2	
	TORONTO, ONTARIO CANADA	SHALL NOT BE REPRODUCED, OR COPIED OR USED AS THE BASIS FOR THE MANUFACTURE OR SALE OF APPARATUS WITHOUT WRITTEN PERMISSION.	DRAWING NUMBER: 629-21W1240-2N5		ISSUE	
YOUR CONNECTIO	O QUALITY & SERVICE		PART NUMBER: 629-21W	1240-2N5	1	

-55°C ~ 125°C

1000V AC rms





THIS SERIES FULLY CONFORMS TO THE EUROPEAN UNION DIRECTIVES 2011/65/EU FOR RoHS COMPLIANCY.



