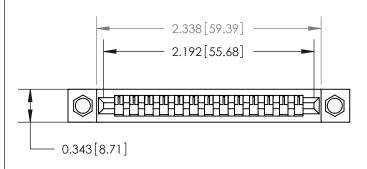
Mounting Option

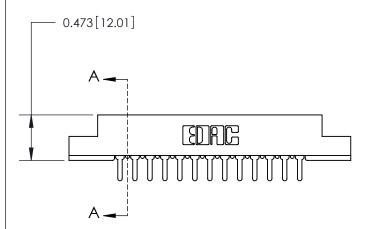
.156 (3.96) Dia. Mounting Holes

Contact Detail

PC Tail .046x.013(1.17x0.33) - Tail LG=.213(5.41)

.156 [3.96] Contact Spacing x .200 [5.08] Row Spacing





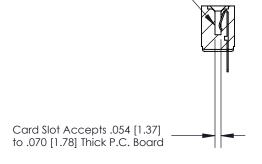
NOT MAKE MANUAL REVISIONS TO MASTER.



ORIGINAL

SECTION A-A

.095 [2.41] Point of Contact (Measured from bottom of Card Slot) -



Part Number: 807-013-425-104

EDAC INC TORONTO, ONTARIO CANADA

YOUR CONNECTION TO QUALITY & SERVICE

807/857 Series High Temp Card Edge Connector

THESE DRAWINGS AND SPECIFICATIONS ARE THE PROPERTY OF EDAC INC.AND SHALL NOT BE REPRODUCED,OR COPIE OR USED AS THE BASIS FOR THE MANUFACTURE OR SALE OF APPARATUS WITHOUT WRITTEN PERMISSION.

CHECKED: DATE:

SCALE: NTS SHEET 1 OF 2

DRAWING NUMBER ISSUE

807 Assembly 1

J.LEE

807 ENG MASTER

DATE: AUG. 11/09

See Accompanying Page for:

Contact Bend Details

