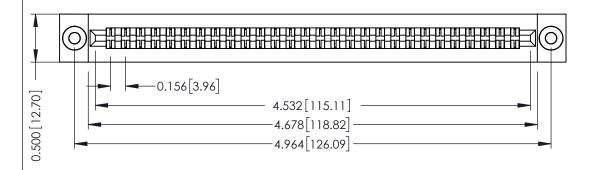
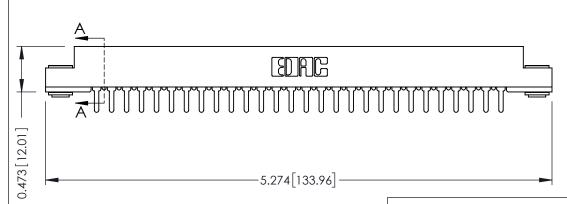
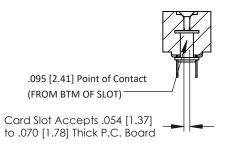
Mounting Option .116 (2.95) I.D. Floating Eyelets **Contact Detail**

PC Tail .046x.013(1.17x0.33) - Tail LG=.213(5.41) .156 [3.96] Contact Spacing x .200 [5.08] Row Spacing





SECTION A-A



See Accompanying Pages for:

- **Contact Bend Details**
- **Mounting Options**

307 / 357 Card Edge Connector Part Number: 307-056-420-203

YOUR CONNECTION TO QUALITY & SERVICE

307 ENG MASTER DATE: AUG. 11/09 J.LEE NTS SHEET 1 OF 3

307 Assembly



