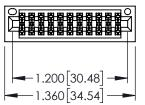
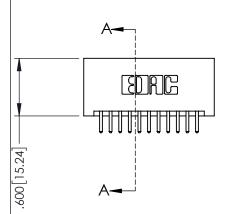
1





345/395 SERIES CARD EDGE CONNECTOR PART NUMBER: 345-022-520-201

YOUR CONNECTION TO QUALITY & SERVICE

	SCALE:	1:1	SHEET	1 0	F	2
D	DRAWING	NUMBER		IS	SU	Ε
	34	5-ENG-MASTER			1	

DRAWN: R.STA.MONICA

ACAD REFERENCE NO. 345-ENG-MASTER

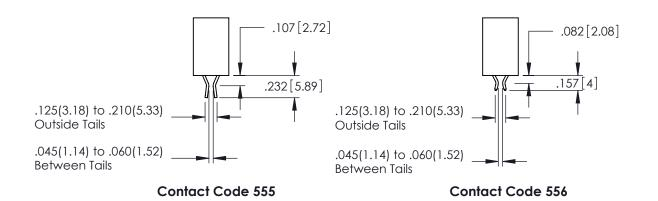
DATE:MAY.16/2017

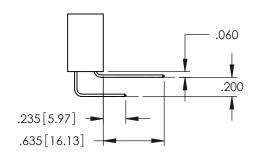
SECTION A-A

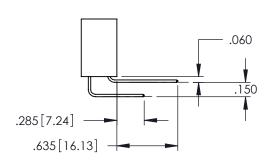
INSULATOR MATERIAL: THERMOPLASTIC PBT BLACK, UL 94V-0 CONTACT MATERIAL; COPPER TIN ALLOY

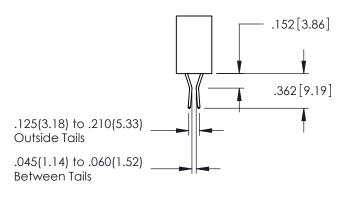
CONTACT PLATING: GOLD ON THE MATING AREA, TIN PLATING ON THE CONTACT TAILS, NICKEL UNDERPLATE

.330[8.38] CARD SLOT 160[4.06] POINT OF CONTACT .175 4.45









Contact Code 558

Contact Code 559

Contact Code 560

INSULATOR MATERIAL: THERMOPLASTIC POLYESTER, UL 94V-0

DAP MATERIAL AVAILABLE UPON REQUEST

CONTACT MATERIAL; COPPER ALLOY CONTACT PLATING: GOLD ON THE MATING AREA, TIN PLATING ON THE CONTACT TAILS, NICKEL UNDERPLATE

345/395 SERIES CARD EDGE CONNECTOR CONTACT CODE 555,556,558,559,560 DIMENSIONS

YOUR CONNECTION TO QUALITY & SERVICE

	ACAD REFERENCE NO. 345-ENG-MASTER					
	DRAWN: R.STA.MONICA	DATE:MAY.16/2017				
	CHECKED:	DATE:				
	SCALE: 1:1	SHEET 2 OF 2				
D	DRAWING NUMBER	ISSUE				

345-ENG-MASTER