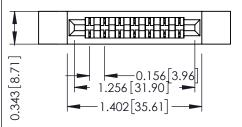
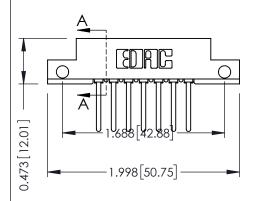
Mounting Option Contact Detail

.128 (3.25) Dia. Side Mounting Holes Wire Wrap .046x.014(1.17x0.36) - Tail LG=.495(12.57) .156 [3.96] Contact Spacing x .200 [5.08] Row Spacing





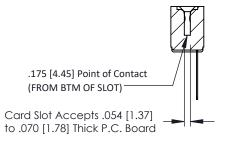
See Accompanying Pages for:

- **Contact Bend Details**
- **Mounting Options**

SECTION A-A

307 ENG MASTER DATE: AUG. 11/09

SHEET 1 OF 3



| 307 / 357 Card Edge Connector Part Number: 357-007-541-112 | | | ACAD REFERENCE NO. | |
|---------------------------------------------------------------|------------------|--------------------------------------------------------------------------------------------------------------------------------------------|--------------------|-------------|
| | | | DRAWN: | J.LEE |
| | | | CHECKED: | |
| | EDAC INC | THESE DRAWINGS AND SPECIFICATIONS ARE THE PROPERTY OF EDAC INC.AND SHALL NOT BE REPRODUCED,OR COPIED OR USED AS THE BASIS FOR THE | SCALE: | NTS |
| | TORONTO, ONTARIO | | DRAWING | NUMBER |
| YOUR CONNECTION TO | 07.11.07.1 | MANUFACTURE OR SALE OF APPARATUS WITHOUT WRITTEN PERMISSION. | 3 | 07 Assembly |



