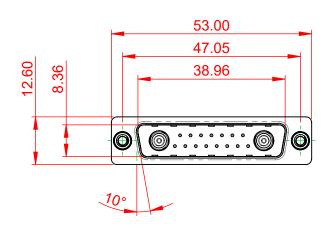


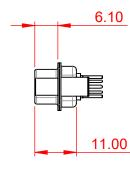
THIS IS A C.A.D. GENERATED DRAWING DO NOT MAKE MANUAL REVISIONS TO MASTER.



	ISSUE	NUMBER
ORIGIN	AL	

(1)



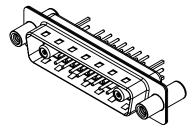


NOTES:

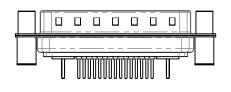
MATERIAL: HOUSING: THERMOPLASTIC POLYESTER, UL94V-0 SHELL: STEEL, Sn or Ni PLATED CONTACT: COPPER ALLOY SEE ORDERING GUIDE FOR PLATING

OPERATING TEMPERATURE: -55°C ~ 125°C

SIGNAL CONTACT CURRENT RATING: 5A PER CONTACT SIGNAL CONTACT RESISTANCE: 10mQ MAX. INSULATOR RESISTANCE: 5000MΩ min. DIELECTRIC WITHSTANDING VOLTAGE: 1000V AC rms

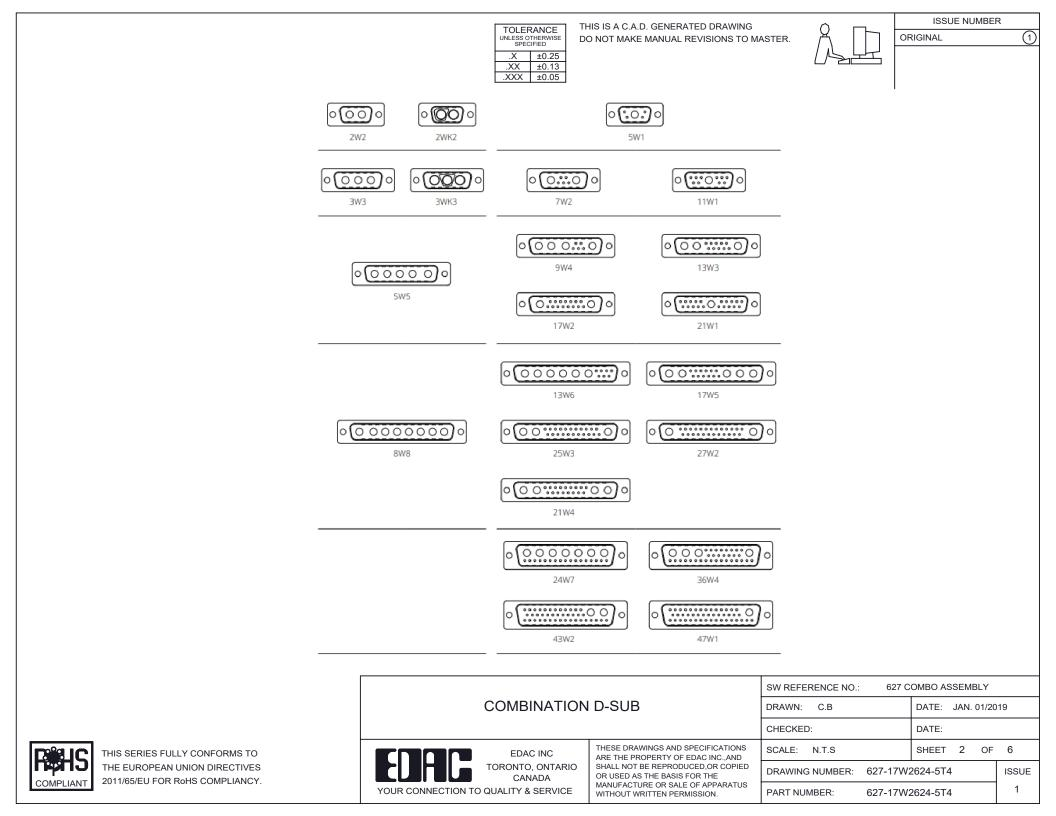


	COMBINATION D-SUB		SW REFERENCE NO.: 627 COMBO ASSEMBLY			
			DRAWN: C.B	DATE: JAN. 01/20	19	
			CHECKED:	DATE:		
	EDAC INC	THESE DRAWINGS AND SPECIFICATIONS ARE THE PROPERTY OF EDAC INC.,AND	SCALE: (IN C.A.D. 1:1)	SHEET 1 OF	4	
	TORONTO, ONTARIO CANADA	OR USED AS THE BASIS FOR THE	DRAWING NUMBER: 627-17W2624-5T4		ISSUE	
	YOUR CONNECTION TO QUALITY & SERVICE	MANUFACTURE OR SALE OF APPARATUS WITHOUT WRITTEN PERMISSION.	PART NUMBER: 627-17W	2624-5T4	1	

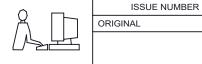


COMPLIANT

THIS SERIES FULLY CONFORMS TO THE EUROPEAN UNION DIRECTIVES 2011/65/EU FOR RoHS COMPLIANCY.



THIS IS A C.A.D. GENERATED DRAWING TOLERANCE UNLESS OTHERWISE SPECIFIED DO NOT MAKE MANUAL REVISIONS TO MASTER. .X ±0.25 .XX ±0.13 .XXX ±0.05





5W5 Male

5W5 Female

COMPLIANT

3W3 / 3WK3

8W8 Male

5W1 Male/Female





(1)

21W4 Male/Female

PART NUMBER:





627-17W2624-5T4

		11W1 Male/Female	27W2 Male/Fema	le	
47.06 23.03 14.48 90 552 552 552 552 552 552 552 55	8W8 Female	33.30 16.65 9.70 0.31 0.4 0.4 0.4 0.4 0.4 0.4 0.4 0.4		53.50 31.75 2 15.24 + + + + + + + + + + + + + + + + + + +	- - - -
CURRENT RATING		17W2 Male/Female	21W1 Male/Fema	le	
10A / 2.2 20A / 3.3 30A / 3.7 40A / 4.2				47.05 2 23.63 4 90 4 4 4 5 5 5 5 5 5 5 5 5 5 5 5 5 5 5 5	æ
	COMPINI	ATION D-SUB		COMBO ASSEMBLY	
		ATION D-30D	DRAWN: C.B CHECKED:	DATE: JAN. 01/20 DATE:	Па
ERIES FULLY CONFORMS TO	EDAC IN	NC THESE DRAWINGS AND SPECIFICATION ARE THE PROPERTY OF EDAC INC., AND		SHEET 3 OF	4
IROPEAN UNION DIRECTIVES i/EU FOR R₀HS COMPLIANCY.		NTARIO SHALL NOT BE REPRODUCED, OR COPIE OA OR USED AS THE BASIS FOR THE MANUFACTURE OR SALE OF APPARATI	DRAWING NUMBER: 627-17W	/2624-5T4	ISSUE
	YOUR CONNECTION TO QUALITY & SE		PART NUMBER 627-17W	2624-5T4	

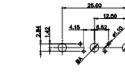
WITHOUT WRITTEN PERMISSION.

YOUR CONNECTION TO QUALITY & SERVICE

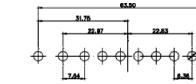
47.00

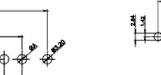
23.53





7W2 Male/Female





THIS SERI THE EURO 2011/65/EU FOR RoHS COMPLIANCY.
 TOLERANCE UNLESS OTHERWISE
 THIS IS A C.A.D. GENERATED DRAWING DO NOT MAKE MANUAL REVISIONS TO MASTER.

 .X
 ±0.25







25W3 Male









36W4 Female

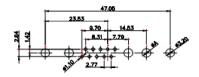


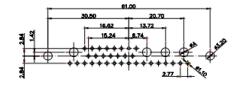
13W3 Male



36W4 Male







13W6 Male



43W2 Male





.XX ±0.13 .XXX ±0.05

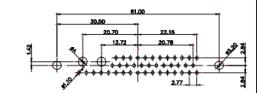
9W4 Female

13W3 Female



43W2 Female

47W1 Female



17W5 Male

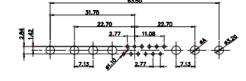
COMPLIANT

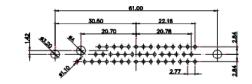




2.77







			SW REFERENCE NO.: 627 COMBO ASSEMBLY		
	COMBINATION	DRAWN: C.B	DATE: JAN. 01/20	19	
			CHECKED:	DATE:	
THIS SERIES FULLY CONFORMS TO THE EUROPEAN UNION DIRECTIVES 2011/65/EU FOR RoHS COMPLIANCY.	EDAC INC TORONTO, ONTARIO CANADA YOUR CONNECTION TO QUALITY & SERVICE	THESE DRAWINGS AND SPECIFICATIONS ARE THE PROPERTY OF EDAC INC.,AND SHALL NOT BE REPRODUCED,OR COPIED OR USED AS THE BASIS FOR THE MANUFACTURE OR SALE OF APPARATUS WITHOUT WRITTEN PERMISSION.	SCALE: N.T.S	SHEET 4 OF	4
			DRAWING NUMBER: 627-17W	2624-5T4	ISSUE
			PART NUMBER: 627-17W	2624-5T4	1